Grantee: State of Florida

Grant: B-06-DG-12-0001

July 1, 2012 thru September 30, 2012 Performance Report





Grant Number:

B-06-DG-12-0001

Grantee Name: State of Florida

Grant Amount: \$82,904,000.00

Estimated PI/RL Funds: \$0.00

Total Budget: \$82,904,000.00

Disasters:

Declaration Number

No Disasters Found

Narratives

Disaster Damage:

During 2005, four hurricanes impacted the State of Florida. On July 10, Category 3 Hurricane Dennis struck the Florida Panhandle, which was still recovering from the devastation caused by Hurricane Ivan less than a year before. On August 25, Hurricane Katrina hit just north of Miami as a Category 1 storm, causing tornadoes and wind damage in Southeast Florida. On September 20, Hurricane Rita passed just south of the Florida Keys, causing flooding and storm surge in the chain of islands. On October 24, Category 3 Hurricane Wilma struck the southern peninsula of Florida, causing major damage in Southwest Florida, the Florida Keys and heavily populated counties in Southeast Florida. Hurricane Wilma caused the largest disruption to electrical service ever experienced in Florida, with as much as 98 percent of South Florida without power after landfall. Wilma ranks as one of the costliest hurricanes on record. By the end of hurricane season, 39 of Florida&rsquos 67 counties had been declared a federal disaster area. The catastrophic storms destroyed and damaged thousands of homes. More than 40,000 roofs were temporarily repaired through the Corps of Engineers &ldquoBlue Roof&rdquo program. FEMA made available nearly 3,000 travel trailers and mobile homes for left homeless by the storm. More than 625,000 Floridians registered for FEMA assistance. More than \$850 million in federal assistance was provided to disaster victims during the hurricane season, including: Nearly \$150 million in grants to repair or replace personal property. Nearly \$200 million in grants to repair or replace personal property. More than \$500 million in low-interest loans from the U. S. Small Business Administration to repair storm-damaged homes and businesses.

Recovery Needs:

oritizes those activities to be undertaken to better prepare and protect the community in the event of a disaster event. Local governments targeted for disaster recovery funding will be encouraged to utilize their Local Mitigation Strategy (LMS) as they undertake long-term housing, infrastructure and mitigation disaster recovery projects. In addition, the State of Florida requires all local governments to develop and maintain plans for future community land use. The Department&rsquos Division of Community Planning will continue to provide technical assistance and guidance related to land use decisions throughout the disaster recovery process. The implementation of Florida&rsquos 2004 Disaster Recovery Initiative has resulted in an increased capacity of established alliances with state and not-for-profit community development partners to reduce administrative and procedural roadblocks. The Department has coordinated with the Department of Environmental Protection to establish clear lines of communication between local government project staff and DEP permitting field staff, to conduct pre-permitting meetings to prevent delays relating to engineering plans and specifications and to identify disaster recovery projects for expedited permitting. The Department has coordinated with the Florida Rural Water Association (FRWA) to provide on-site technical assistance for local governments undertaking water and/or wastewater projects. FRWA technical assistance includes system reviews, training for system operators and fiscal review of operation costs. These and other alliances will be continued and expanded to serve communities targeted for 2005 disaster recovery funding. The State of Florida, through both state and local professional licensing and building code standards, ensures quality, energy efficiency and mold resistant construction methods. The Department of Business and Professional Regulations oversees the licensing for design and construction professionals. The Florida Building Code (modeled after the International Building Code) provides construction requirements for meeting the diverse and challenging environmental and weather conditions in Florida. Florida administers a Manufactured Building Program which requires that all manufactured buildings be designed, inspected and installed in accordance with the Florida Building Code. The CDBG Program adheres to HUD&rsquos regulations and requirements relating to manufactured housing. And lastly, local governments perform final inspections of all construction projects to ensure compliance with State of Florida standards. 2005 Disaster Recovery Initiative grant recipients must utilize at least 70% of their CDBG funding allocated through this Action Plan for the restoration of affordable housing. The Department will collaborate with the Florida Housing Finance Corporation and the Office on Homelessness to provide employment opportunities, rehabilitate existing housing units and provide safe and sanitary water and wastewater systems to aid in the State&rsquos ability to address affordable housing and homelessness concerns. Emergency shelter needs in Florida's Local Continums of Care and a network of Community Action Agencies are funded by the Community Services Block Grant Program. This

Obligation Date: 08/30/2006

Contract End Date:

Grant Status: Active Award Date: 08/30/2006

Review by HUD: Reviewed and Approved

QPR Contact: No QPR Contact Found program also addresses some transitional housing needs. The Office on Homelessness administers both federal and state funding that provide emergency shelter facilities and addreshefrsrsobigomlsbfnigtaniinahu

Recovery Needs:

ing projects. The State of Florida Consolidated Plan, approved by HUD in 2005, identifies specific strategies and actions that the state takes to address a variety of housing needs for low and moderate income persons, the at risk population group as well as those with special needs (including persons with HIV/AIDS, the elderly and people with disabilities). The Department will utilize time-tested Florida Small Cities CDBG Program monitoring policies and procedures for ensuring compliance with federal guidelines. These policies and procedures mirror those used by HUD to monitor state administered and entitlement programs. In addition, the Department&rsquos Office of the Inspector General, the Office of the Auditor General (which reports to the Governor and the Legislature) and HUD frequently perform monitoring, assessment or auditing to ensure that the Department is in compliance with state and federal rules and regulations and to assist the state in providing guidance to CDBG recipients. The CDBG Program responds to these independent internal audit functions by modifying internal and external administration of the funding. Through technical assistance and training, the Department will ensure that grantees are aware of federal financial recordkeeping and best practice methods for fraud prevention. In addition, the Department will utilize timely, standard monitoring practices to mitigate potential risk for fraud. And, as stated previously, investigations conducted by the independent parties noted above reinforce programmatic efforts to ensure that no misuse of funds occurs. Because the State is prioritizing housing recovery with this CDBG funding, the allocation methodology is based on a scoring process using FEMA housing damage estimates and targets funding to the &ldquohardest hit&rdquo areas. The Department coordinated with Florida Housing Finance Corporation and the Governor&rsquos Office to compile housing damage assessment data relating to Hurricane Wilma. Directing funding to the &ldquohardest hit&rdquo areas ensures that counties with the greatest disaster recovery housing needs are targeted for funding in amounts adequate to make a significant impact on the severity of local circumstances. The scoring mechanism will take four indicators into consideration: 1) Percentage of units damaged in each county (based on verified FEMA inspections); 2) Percentage of the state total of destroyed units in each county (again, based on verified FEMA inspections); 3) Percentage of a county&rsquos damaged units attributed to households with incomes up to \$30,000, to measure level of low income need; and 4) Percentage of the state total of temporary units that were placed in each county. Should an applicant fail to demonstrate the need for, or the ability to effectively administer, the full allocation of funding, the Department may reallocate funds to an applicant receiving insufficient funding to assist with meeting disaster recovery needs. Disaster Recovery Initiative grant recipients are required to utilize at least 70% of their CDBG funding through this Action Plan for the restoration of disaster impacted affordable housing. The remaining 30% of their allocation may be used to restore disaster impacted infrastructure and/or assistance for displaced or economically impacted businesses. Applicants must submit a formal request with justification to undertake activities which doonfrtotsdetlotiregireen. Te Dpatmntf DeenepprpratinsAc(thAct,

Recovery Needs:

The 2005 Disaster Recovery Initiative application will require applicants to prioritize affordable housing. In addition, applicants may undertake priority infrastructure and mitigation projects identified in either their Comprehensive Plan or their Local Mitigation Strategy, and provide business recovery assistance. The Florida Department of Community Affairs (DCA) has been designated as the administrator of Florida&rsquos \$82,904,000 allocation of the Defense Appropriations Act, 2006. Federal requirements state that funds should be used for activities providing disaster relief, long-term recovery, and restoration of infrastructure. Requirements provide that the funds be directed to the &Isquomost impacted and distressed&rsquo areas. Although the NOFA does not establish a deadline by which funds must be fully utilized, the Department is establishing a four-year administrative timeline and budget for completion of projects and federal reporting requirements. The states administrative period begins July 1st, 2006. The NOFA limits administrative funds to 5%. The Department will utilize 1.25% of the State&rsquos allocation for administrative costs over a four year period and .75% of the State&rsquos allocation for technical assistance and planning activities over this same four year period. A substantial amendment to the 2005 Disaster Recovery Initiative Action Plan is defined as a change in the method of distribution; the counties targeted for funding, or established funding priorities. Substantial amendments to the 2005 Disaster Recovery Action Plan, if any, will be published on the Department&rsquos website, emailed to affected units of general local government and will be provided for a public comment period. All comments will be considered. The 2005 Disaster Recovery Initiative Action Plan will be made available to citizens, affected local governments and other interested parties via publication on the Department&rsquos website as well as through email notification. The Department will continue to utilize its website, email communications as well as traditional forms of communication to provide reasonable opportunity for citizen comment and ongoing citizen access to information on the use of grant funds. The publication of the 2005 Disaster Recovery Initiative Action Plan will be in a form that ensures accessibility by persons with disabilities. In addition, the Action Plan will be made available in Spanish. The Department will provide a written response to citizen complaints within 15 working days of the complaint, if practicable. Applicants are encouraged to undertake projects which create and maintain affordable housing stock, consistent with an anti-displacement policy. The Department has received inquiries and had discussions with local government staff and officials regarding the development of the 2005 Disaster Recovery Initiative Action Plan. All counties and CDBG entitlement cities receive funding from Florida's State Housing Initiatives Partnership Program. The program is designed to be the operational action plan to implement each local government's comprehensive plan housing element. These "Local Housing Assistance Plans" and attendant "Hurricane Housing Assistance Plans," prepared to implement housing recovery strategies, can provide useful frameworks for integrating various federal resources for hurricane recovery. Additionally, the State of Florida requires all local governments to develop and maintain a Local

Recovery Needs:

006 (Public Law 109&ndash148, approved December 30, 2005) appropriated \$11.5 billion in Community Development Block Grant funds for disaster relief, long-term recovery, and restoration of infrastructure in the most impacted and distressed areas related to the consequences of hurricanes in the Gulf of Mexico in 2005. The availability of the funding was formally announced in the Federal Register (Volume 71, No. 29) on February 13, 2006, effective immediately. The Act authorized HUD to waive, or specify alternative requirements for any statute or regulation that HUD administers in connection with CDBG funds, except for requirements relating to fair housing, nondiscrimination, labor standards, and the environment, as long as the waiver facilitates the use the funds and is not inconsistent with the overall purpose. The Act states that the use of these funds is consistent with the purpose of Title I of the Housing and Community Development Act of 1974, as amended, or the Cranston-Gonzalez National Affordable Housing Act, as amended. The State of Florida was allocated \$82,904,000 of the CDBG funds for recovery from the impacts of Hurricane Katrina and Hurricane Wilma. Entitlement communities, non-entitlement communities and federally recognized Indian Tribes are eligible to apply. The federal government has not established a timeframe in which these disaster recovery funds must be expended. However, the Department has established a four-year administrative timeline and budget within which



funds must be fully utilized and federal reporting requirements must be met. The state&rsquos administrative period begins July1, 2006. Units of general local government may utilize up to 3% of their funds for administrative costs as specified in 24 CFR 570.206. This does not include staff and administrative costs directly related to carrying out activities eligible under 24 CFR 570.201 and 24 CFR 570.204 since those costs are eligible as part of those activities. All grants provided to local governments will be in the form of a two-year contract between the local government and the state. Congress has directed that funds go to the most impacted and distressed areas and provide overall benefit to at least 50 percent LMI persons. Entitlement communities, non-entitlement communities and federally recognized Indian Tribes within the targeted counties are eligible to apply for assistance. All activities must meet one of the three national objectives set out in the Housing and Community Development Act (address slum and blight, urgent need, primarily benefit LMI persons). Up to 50 percent (rather than the 30 percent allowed by regular program regulations) of a grant may fund activities under the &ldquourgent need&rdquo or &ldquoprevention or elimination of slums ad bight&rdquo national objectives. At least 50 percent (rather than the 70 percent required under regular program regulations) must be utilized to serve LMI beneficiaries. Eligible activities include restoration of disaster impacted affordable housing, public infrastructure destroyed or damaged and assistance for displaced or economically impacted businesses. Emphasis will be given to affordable housing strategies and projects that promote long-term housing recovery. 2005 Disaster Recovery Initiative grant recipients are required to utilize at least 70% of their CDBG funding through this Action Plan or heestatonf dssermpatdafrdae houing.Houingrojecs my iclud, butarenotlimiedo, reabilitaion,elocaton,

Recovery Needs:

demolition and replacement, and new construction of affordable housing, farm worker housing, transitional housing and complementary housing activities such as restoration of safe and sanitary water and/or wastewater services. Infrastructure projects may include, but are not limited to, repairs and improvements to streets, water and wastewater systems, drainage facilities and public buildings. Business assistance may include, but is not limited to, repairs and improvements to public buildings in commercial or business areas, street paving, infrastructure to attract business, sidewalks, and lighting. For funding targeted to housing activities, grant recipients are encouraged to consider how CDBG funding through this Action Plan may be used in conjunction with state hurricane housing recovery funding. The Department will provide a complete listing of eligible activities in the application. Should an applicant wish to pursue an activity that is not listed in the application, the local government should contact the Department for approval. Award recipients cannot use this disaster assistance for a project or activity that was underway prior to the Presidential disaster declaration, unless the disaster directly impacted the project. Elements of activities that are reimbursable by FEMA or available through the Small Business Administration (SBA) or other funding source cannot be undertaken with these funds. Applicants must certify that no other resources are available to address the proposed project. The Department has requested a limited waiver for the anti-pirating clause allows the flexibility to provide assistance to a business located in another state if the business was displaced from the community by the disaster and the business wishes to return. This waiver will allow grantees affected by major disasters to rebuild the community&rsquos employment base. The Department has requested a waiver of the one-for-one replacement of LMI housing units demolished or converted using DBG funds. This waiver allows grantees to acquire, convert or demolish disaster-damaged housing without having to provide a unit for unit replacement. Additional waiver may be considered on a case-by-case basis if subgrantees choose to fund flood buyout programs with both HUD and FEMA funds and needs the waiver to develop a workable program design. Applicants must contact the DCA if they believe further waivers are required to ensure the success of the recovery effort. The use of the disaster funding is contingent upon certain requirements, and both the state and local government will be expected to certify that these requirements will be met or carried out. Applicable federal and state laws, rules and regulations are listed in the application form, and the chief elected official, or designee authorized by the local governing authority, of the local government applying for funds will be required to certify in writing that the grant will be carried out in accordance with the stated requirements. In addition, local governments will be required to submit or maintain documentation that fully supports the application that is submitted to the Department. Requirements relating to documentation are set out in the application form. Failure to document that the project is needed as a result of the disaster(s), or t mitgate the ffecs offutue diastes, wll rsutinn applcatiobeindeclaed ieligble. Ithisiscovry ismade atern awad hasbeen mde,he cotractwiththe loal gvernent mabe termnate

Recovery Needs:

and the local government may have to repay any funds expended. One application reflecting countywide, priority disaster recovery projects will be submitted by a unit of general local government within each county. Applications may be multifaceted (housing, infrastructure, and business needs); however, 2005 Disaster Recovery Initiative grant recipients are required to utilize at least 70% of their CDBG funding provided through this Action Plan for the restoration of disaster impacted affordable housing. Local governments are encouraged to give special consideration to the unmet housing needs of the elderly, people with disabilities, farm workers, the homeless and persons living in poverty. All applications will include a description and budget for each disaster recovery proposal or project. Applicants will not be required to conduct public hearings or meetings to receive comments from residents of the community. Applicants will be required to post a public notice in a newspaper of general circulation that states the type of activity to be undertaken, the amount of funding available for the activities, and a date by which public comments must be made. If ten percent or more of the applicant&rsquos population is non-English speaking, the newspaper notice must be translated to afford that body of persons the opportunity to comment on the proposed activity. It is anticipated that several local governments in South Florida will translate the notice for Hispanic persons. The state as well as local governments and federally recognized Indian Tribes receiving awards must allow citizens access to grant information pursuant to Florida&rsquos Government in the Sunshine Law and federal requirements. Records should be made available for public inspection during normal business hours. In addition, where possible, information should be posted to websites. Upon request, information must be provided in a format accessible to persons with disabilities. Retention of records must meet existing public records requirements. Each awarded applicant must repot on a quarterly basis (on a form provided by the Department) on the status of the activities undertaken and the funds drawn. Quarterly status reports will be due to the Department within 15 calendar days following the end of each guarter. The state will then report to HUD using the online Disaster Recovery Grant Reporting system. Additional reporting requirements (i.e., annual audits, contractual obligations and minority business enterprise reports) will be specified in the Department&rsquos contractual agreement. The Department encourages all applicants to carefully plan strategies or projects that meet the stated priorities and to specify activities, associated costs and proposed accomplishments and beneficiaries in order to reduce the need for amending contracts. The Department will award two-year contracts. Requests for amendments that extend projects beyond the established four-year program timeline will not be approved. The Department will follow its established process for amendments. Local governments should contact the Department prior to requesting an amendment or contract modification that affects the budget, activities, beneficiaries or timeframe for accomplishin the ork. Shoul a prposedamendent rsult n theneed or molfication of this acion pan, thestateill folow therocessrequied by HD for tis disster rcoveryundingApplicnts arnot reqiredo identfy unmt nees withithe aplicaion. Shuld initilly p





Recovery Needs:

oposed projects be completed under budget, applicants are advised to contact the Department for approval prior to undertaking additional eligible activities. Local governments must minimize displacement of persons or entities and assist any persons or entities displaced in accordance with the Uniform Anti-Displacement and Relocation Act and local policy. Funded applicants having adopted procedures for addressing citizens&rsquo complaints under the Florida Small Cities CDBG or Entitlement programs must follow such adopted procedures. The funded applicant must provide a written response to every citizen complaint within 15 working days of the complaint, if practicable. The terms and definitions that are normally associated with Community Development Block Grants apply to this funding. This includes the definition of low and moderate income, very low income, and income limits. In addition, definitions and descriptions contained in the Federal Register are applicable. Applicants must comply with the Intergovernmental Coordination and Review (IC&R) and Environmental Assessment process outlined in 24 CFR 58. Specific instruction concerning this process will be made available to all grantees. Some projects will be exempt from the environmental assessment process, but all grantees will be required to submit the Request for Release of Funds and Certification (HUD Form 7015.5). Funds will not be released or expended until the Department is satisfied that the appropriate environmental review has been conducted. Disaster recovery grant recipients have the discretion to pay preflood or postflood values for the acquisition of properties located in a flood way or floodplain. In using CDBG disaster recovery funds for such acquisitions, the grantee must uniformly apply the valuation method it chooses. Any property acquired with disaster recovery grants being used to match FEMA section 404 Hazard Mitigation Grant Program funds is subject to Section 404(b) (2) of the Robert T. Stafford Disaster Relief and Emergency Assistance Act, as amended, which requires that such property be dedicated and maintained in perpetuity for a use that is compatible with open space, recreational, or wetlands management practices. In addition, with minor exceptions, no new structure may be erected on the property and no subsequent application for federal disaster assistance may be made for any purpose. A deed restriction or covenant must require that the property be dedicated and maintained for compatible uses in perpetuity. Flood insurance is mandated for any assistance provided within a floodplain. The federal requirements set out for this funding provide further guidance on activities that are to be conducted in a floodplain. The Department will provide further guidance regarding work in the floodplain upon request. The local government must adopt a policy for selecting beneficiaries and housing units for housing assistance. The local government must follow this policy when selecting beneficiaries and housing units to be addressed. Local governments are encouraged to use their existing Housing Assistance Plan. Modifications to the plan can only be made with the Department&rsquos approval. The application sets out the specific requirements for the Housing Assistance Plan. A copy of theplan mustbe included with the application forfundingfor housing assistanceactivities. TheDepartment willutilize its existing monitoringprocess to ensure that allcontractsfunded under thi

Recovery Needs:

s disaster recovery allocation are carried out in accordance with federal and state laws, rules and regulations. The Department will monitor the compliance of grantees, and HUD will monitor the state&rsquos compliance with this requirement. Expenditures will be disallowed if the use of the funds does not address disaster-related needs or are clearly not for the greatest needs. In such case, the local government receiving the funding would be required to refund the amount of the grant that was disallowed. In determining appropriate monitoring of the grant, the Department will consider prior CDBG grant administration, audit findings, as well as factors such as complexity of the project. The Department will determine the areas to be monitored, the number of monitoring visits, and their frequency. All grants will be monitored at least once a year for the duration of project activities. The monitoring will address program compliance with contract provisions, including national objective, financial management, and the requirements of 24 CFR Part 85. The Department will utilize the checklists similar to those used in monitoring regular program activities. The monitoring process typically consists of the following: The Department determines the schedule for monitoring and the program areas to be monitored. The Department contacts the grantee by phone to schedule a monitoring visit. The date and purpose of the visit is confirmed in writing. Staff arrives on the scheduled date and conducts the monitoring. Staff prepares and mails to the recipient a written monitoring report within 30 days of the monitoring visit. The grantee must respond within 35 days. It may request a 15-day extension if it cannot resolve the findings within the 35-day period. The Department approves the extension and/or responds to recipient&rsquos report on actions taken or to be taken to address grant findings. The Department clears the findings or requires further action. All findings must be cleared before the grant can be closed. Any program income earned as a result of activities funded under this grant must be reported to the Department, but may be retained by the local government during the grant agreement period and used to continue the CDBG disaster recovery activity from which the funds were generated. Contractual agreements will provide additional guidelines for utilization of program income funds. Contact the Florida Department of Community Affairs for a complete version of this Action Plan.

Public Comment:

Overall	This Report Period	To Date
Total Projected Budget from All Sources	N/A	\$82,787,755.98
Total Budget	(\$79,764.73)	\$82,787,755.98
Total Obligated	(\$3,334,529.73)	\$79,532,790.48
Total Funds Drawdown	\$433,239.86	\$65,304,029.91
Program Funds Drawdown	\$433,239.86	\$65,304,029.91
Program Income Drawdown	\$0.00	\$0.00
Program Income Received	\$0.00	\$0.00
Total Funds Expended	\$573,453.72	\$65,300,173.55
Match Contributed	\$0.00	\$0.00





Progress Toward Required Numeric Targets

Requirement	Required	To Date
Overall Benefit Percentage (Projected)		90.23%
Overall Benefit Percentage (Actual)		88.53%
Minimum Non-Federal Match	\$0.00	\$0.00
Limit on Public Services	\$12,435,600.00	\$0.00
Limit on Admin/Planning	\$16,580,800.00	\$3,669,233.33
Limit on State Admin	\$4,145,200.00	\$2,992,919.43

Progress Toward Activity Type Targets

Progress Toward National Objective Targets

Overall Progress Narrative:

The Department continues to monitor and provide technical assistance to recepients of the disaster funds. Funds are being drawn by local governments that have open grants. We expect further modifications to the Broward, Palm Beach and Miami-Dade County activities.

The Department is in the process of verifying all data to ensure that it is accurate. As you know, we must point out changes that are made in the action plan, but the QPR activities that are updated are the only activities that appear in the QPR. Please note that we have updated all activities during the quarter. Changes made include one or more of the following:

- funds drawn and expended
- · activities marked completed where all work has been done
- · progress narratives updated
- · adjustments made to accomplishment and beneficiary data

The disaster staff is working with the Operations Unit to review every activity in DRGR. We are looking at descriptions, locations, accomplishments and beneficiaries. We will submit an amended action plan in November when this work is completed.

Project Summary

Project #, Project Title	This Report Period	To Dat	e
	Program Funds Drawdown	Project Funds Budgeted	Program Funds Drawdown
099, Administrative Costs	\$190.88	\$3,809,053.83	\$2,992,919.43
101, Method of Distribution Housing	\$421,472.97	\$61,820,171.38	\$47,869,905.91
102, Method of Distribution Non-Housing	\$11,576.01	\$17,158,530.77	\$14,441,204.57



Activities

Grantee Activity Number:	AA-21A		
Activity Title:	AA-21A		
Activitiy Category:		Activity Status:	
Administration		Under Way	
Project Number:		Project Title:	
099		Administrative Costs	
Projected Start Date:		Projected End Date:	
02/01/2007		07/01/2011	
Benefit Type: ()		Completed Activity Actual	End Date:
National Objective:		Responsible Organization:	
N/A		State of Florida	
Overall		Jul 1 thru Sep 30, 2012	To Date
Total Projected Budget from All Sources		N/A	\$1,658,080.00
Total Budget		\$0.00	\$1,658,080.00
Total Obligated		\$0.00	\$1,658,080.00
Total Funds Drawdown		\$0.00	\$1,067,245.45
Program Funds Drawdown		\$0.00	\$1,067,245.45
Program Income Drawdown		\$0.00	\$0.00
Program Income Received		\$0.00	\$0.00
Total Funds Expended		\$0.00	\$1,067,245.45
State of Florida		\$0.00	\$1,067,245.45
Match Contributed		\$0.00	\$0.00

Activity Description:

State Administrative Funds.

Location Description:

Florida Department of Community Affairs 2555 Shumard Oak Blvd Tallahassee, FL 32399

Activity Progress Narrative:

Administration, planning and management activities related to disaster recovery grant are underway.

Accomplishments Performance Measures

No Accomplishments Performance Measures found.



No Beneficiaries Performance Measures found.

Activity Locations					
Address	City	County	State	Zip	Status / Accept
			Florida	-	Not Validated / N
Other Funding Sources Bud No Other Match Funding Source	-				
Other Funding Sources					Amount
No Other Funding Sources Found					
Total Other Funding Sources					

Community Development Systems Disaster Recovery Grant Reporting System (DRGR)



Grantee Activity Number:	BC-03		
Activity Title:	BC-03		
Activitiy Category:		Activity Status:	
Rehabilitation/reconstruction of public facilities		Under Way	
Project Number:		Project Title:	
		Method of Distribution Non-Hou	aina
			sing
Projected Start Date:		Projected End Date:	
05/11/2007		03/31/2013	
3enefit Type: Area()		Completed Activity Actual	End Date:
lational Objective:		Responsible Organization:	
Jrgent Need		Broward County	
Overall		Jul 1 thru Sep 30, 2012	To Date
Total Projected Budget from All Sources		N/A	\$1,275,375.30
Total Budget		\$0.00	\$1,275,375.30
Fotal Obligated		\$0.00	\$1,275,375.30
Total Funds Drawdown		\$0.00	\$777,217.86
Program Funds Drawdown		\$0.00	\$777,217.86
Program Income Drawdown		\$0.00	\$0.00
Program Income Received		\$0.00	\$0.00
Total Funds Expended		\$0.00	\$777,217.86
Broward County		\$0.00	\$777,217.86
Match Contributed		\$0.00	\$0.00

Public facilities improvements - generators

Location Description:

Broward County -SA#2 Coconut Creek, SA#8C Town of Davie, SA#30 Plantation, SA#38 Wilton Manors, SA#39 Margate

Activity Progress Narrative:

SA#1 BC Housing Finance Community Development/Generator - Contractor has obtained permits. Gas line has been ran, building electrical upgrades are underway awaiting delivery of generator.

>SA#2 Coconut Creek: 100% completed.

>SA#8C Davie (Potter Park Generator) - This program is underway.

>SA#8C Davie (Pine Island Multi Purpose Center Generator) - The initial purchase and installation of the generators are complete.

SA#8C Davie (Building Department Generator) - 100% complete. The initial purchase and installation of the generators are complete.

SA# 8C Davie (Eastside Community Center Generator) - This program is currently underway.

>SA#8C Davie (Rick & Rita Case Boys and Girls Club Generator) - This program is currently underway.

>SA#41 Margate: 100% completed.

>SA#30 Plantation: 100% completed.

>SA#38 Wilton Manors: 100% completed.

Accomplishments Performance Measures

	This Report Period	Cumulative Actual Total / Expected
	Total	Total
# of Public Facilities	0	6/10
# of Non-business Organizations	0	0/0

Beneficiaries Performance Measures

No Beneficiaries Performance Measures found.

Activity Locations

No Activity Locations found.

Other Funding Sources Budgeted - Detail

No Other Match Funding Sources Found

Other Funding Sources

No Other Funding Sources Found Total Other Funding Sources



Grantee Activity Number:	BC-03E		
Activity Title:	BC-03E		
Activitiy Category:		Activity Status:	
Rehabilitation/reconstruction of other non-reside	ential structures	Completed	
Project Number:		Project Title:	
102		Method of Distribution Non-Hou	sing
Projected Start Date:		Projected End Date:	
05/11/2007		03/31/2013	
Benefit Type: Area ()		Completed Activity Actual	End Date:
National Objective:		Responsible Organization:	
Low/Mod		Broward County	
Overall		Jul 1 thru Sep 30, 2012	To Date
Total Projected Budget from All Sources		N/A	\$260,753.57
Total Budget		\$0.00	\$260,753.57
Total Obligated		\$0.00	\$260,753.57
Total Funds Drawdown		\$11,576.01	\$125,316.85
Program Funds Drawdown		\$11,576.01	\$125,316.85
Program Income Drawdown		\$0.00	\$0.00
Program Income Received		\$0.00	\$0.00
Total Funds Expended		\$11,576.01	\$125,316.85
Broward County		\$11,576.01	\$125,316.85
Match Contributed		\$0.00	\$0.00
Activity Deceription.			

Rehabilitation of neighborhood/senior centers.

• funds not expended will be reallocated

Location Description:

Broward County - Margate and Davie - Senior / Neighborhood Centers

Activity Progress Narrative:

SA#8C Davie (Neighborhood Service Center) and SA#41 Margate - The purchase and installation of the generators are complete.

Accomplishments Performance Measures

	This Report Period	Cumulative Actual Total / Expected
	Total	Total
# of buildings (non-residential)	1	2/2
# of Businesses	0	0/0
# of Non-business Organizations	0	0/0



No Beneficiaries Performance Measures found.

Activity Locations

No Activity Locations found.

Other Funding Sources Budgeted - Detail

No Other Match Funding Sources Found

Other Funding Sources No Other Funding Sources Found Total Other Funding Sources



Grantee Activity Number:	BC-03F		
Activity Title:	BC-03F		
Activitiy Category:		Activity Status:	
Rehabilitation/reconstruction of public facilities		Completed	
Project Number:		Project Title:	
102		Method of Distribution Non-Hou	sina
Projected Start Date:		Projected End Date:	5
05/11/2007		03/31/2013	
Benefit Type: Area()		Completed Activity Actual	End Date:
National Objective:		Responsible Organization:	
Low/Mod		Broward County	
Overall		Jul 1 thru Sep 30, 2012	To Date
Total Projected Budget from All Sources		N/A	\$512,543.00
Total Budget		\$0.00	\$512,543.00
Total Obligated		\$0.00	\$512,543.00
Total Funds Drawdown		\$0.00	\$512,543.00
Program Funds Drawdown		\$0.00	\$512,543.00
Program Income Drawdown		\$0.00	\$0.00
Program Income Received		\$0.00	\$0.00
Total Funds Expended		\$0.00	\$512,543.00
Broward County		\$0.00	\$512,543.00
Match Contributed		\$0.00	\$0.00

Rehabilitation of Park and Recreational Facilities.

Location Description:

Broward County - West Park (Mary Saunders Park) and North Lauderdale.

Activity Progress Narrative:

Project is 100% completed.

Accomplishments Performance Measures

	This Report Period	Cumulative Actual Total / Expected
	Total	Total
# of Properties	0	0/0
# of Public Facilities	0	2/2

	This Report Period	Cumulative Actual Total / Expected
	Total	Total
# of Housing Units	0	0/0



No Beneficiaries Performance Measures found.

Activity Locations

No Activity Locations found.

Other Funding Sources Budgeted - Detail

No Other Match Funding Sources Found

Other Funding Sources No Other Funding Sources Found Total Other Funding Sources



Grantee Activity Number:	BC-03I		
Activity Title:	BC-03I		
Activitiy Category:		Activity Status:	
Acquisition, construction, reconstruction of publi	c facilities	Completed	
Project Number:		Project Title:	
102		Method of Distribution Non-Hou	sing
Projected Start Date:		Projected End Date:	
05/11/2007		03/31/2013	
Benefit Type: Area ()		Completed Activity Actual	End Date:
National Objective:		Responsible Organization:	:
Low/Mod		Broward County	
Overall		Jul 1 thru Sep 30, 2012	To Date
Total Projected Budget from All Sources		N/A	\$1,290,676.00
Total Budget		(\$80,126.73)	\$1,290,676.00
Total Obligated		(\$80,126.73)	\$1,290,676.00
Total Funds Drawdown		\$0.00	\$1,290,676.00
Program Funds Drawdown		\$0.00	\$1,290,676.00
Program Income Drawdown		\$0.00	\$0.00
Program Income Received		\$0.00	\$0.00
Total Funds Expended		\$0.00	\$1,290,676.00
Broward County		\$0.00	\$1,290,676.00
Match Contributed		\$0.00	\$0.00

Flood and drainage improvements.

• the budget for engineering related to this project is included in the total budget.

Location Description:

Broward County - SA#19 Lighthouse Point, SA#24 Oakland Park, SA#25 Pembroke Park SA#39 Wilton Manors

Activity Progress Narrative:

Projects are 100% completed.

Accomplishments Performance Measures

	This Report Period	Cumulative Actual Total / Expected
	Total	Total
# of Public Facilities	0	4/0
# of Linear feet of Public Improvement	-442	3318/3318



No Beneficiaries Performance Measures found.

Activity Locations

No Activity Locations found.

Other Funding Sources Budgeted - Detail

No Other Match Funding Sources Found

Other Funding Sources No Other Funding Sources Found Total Other Funding Sources



Grantee Activity Number:	BC-03J		
Activity Title:	BC-03J		
Activitiy Category:		Activity Status:	
Construction/reconstruction of water/sewer	lines or systems	Completed	
Project Number:	intes of systems	Project Title:	
102		•	
		Method of Distribution Non-Hou	sing
Projected Start Date:		Projected End Date:	
05/11/2007		03/31/2013	
Benefit Type: Area()		Completed Activity Actual	End Date:
National Objective:		Responsible Organization:	:
Low/Mod		Broward County	
Overall		Jul 1 thru Sep 30, 2012	To Date
Total Projected Budget from All Sources	6	N/A	\$327,793.00
Total Budget		\$0.00	\$327,793.00
Total Obligated		\$0.00	\$327,793.00
Total Funds Drawdown		\$0.00	\$327,793.00
Program Funds Drawdown		\$0.00	\$327,793.00
Program Income Drawdown		\$0.00	\$0.00
Program Income Received		\$0.00	\$0.00
Total Funds Expended		\$0.00	\$327,793.00
Broward County		\$0.00	\$327,793.00
Match Contributed		\$0.00	\$0.00

Sewer replacement and improvements

Location Description:

Broward County - Coral Springs raw water well site, Hallandale Beach Pump lift station, and Wilton Manors lift station.

Activity Progress Narrative:

Project 100% completed.

Accomplishments Performance Measures

	This Report Period	Cumulative Actual Total / Expected
	Total	Total
# of Public Facilities	1	5/5





No Beneficiaries Performance Measures found.

Activity Locations					
Address	City	County	State	Zip	Status / Accept
			Florida	-	Not Validated / N
Other Funding Sources Bud No Other Match Funding Source	•				
Other Funding Sources					Amount
No Other Funding Sources Found					
Total Other Funding Sources					



Grantee Activity Number:BC-03KActivity Title:BC-03K

Activitiy Category:	Activity Status:	
Construction/reconstruction of streets	Completed	
Project Number:	Project Title:	
102	Method of Distribution Non-Hous	sing
Projected Start Date:	Projected End Date:	
05/11/2007	08/16/2012	
Benefit Type: Area()	Completed Activity Actual I	End Date:
National Objective:	Responsible Organization:	
Low/Mod	Broward County	
Overall	Jul 1 thru Sep 30, 2012	To Date
Overall Total Projected Budget from All Sources	Jul 1 thru Sep 30, 2012 N/A	To Date \$222,000.00
Total Projected Budget from All Sources	N/A	\$222,000.00
Total Projected Budget from All Sources Total Budget	N/A \$0.00	\$222,000.00 \$222,000.00
Total Projected Budget from All Sources Total Budget Total Obligated	N/A \$0.00 \$0.00	\$222,000.00 \$222,000.00 \$222,000.00
Total Projected Budget from All Sources Total Budget Total Obligated Total Funds Drawdown	N/A \$0.00 \$0.00 \$0.00	\$222,000.00 \$222,000.00 \$222,000.00 \$222,000.00
Total Projected Budget from All Sources Total Budget Total Obligated Total Funds Drawdown Program Funds Drawdown	N/A \$0.00 \$0.00 \$0.00 \$0.00	\$222,000.00 \$222,000.00 \$222,000.00 \$222,000.00 \$222,000.00
Total Projected Budget from All Sources Total Budget Total Obligated Total Funds Drawdown Program Funds Drawdown Program Income Drawdown	N/A \$0.00 \$0.00 \$0.00 \$0.00 \$0.00	\$222,000.00 \$222,000.00 \$222,000.00 \$222,000.00 \$222,000.00 \$222,000.00
Total Projected Budget from All Sources Total Budget Total Obligated Total Funds Drawdown Program Funds Drawdown Program Income Drawdown Program Income Received	N/A \$0.00 \$0.00 \$0.00 \$0.00 \$0.00 \$0.00	\$222,000.00 \$222,000.00 \$222,000.00 \$222,000.00 \$222,000.00 \$0.00 \$0.00

Activity Description:

Street improvements.

Location Description:

Broward County - Pembroke Park and Wilton Manors

Activity Progress Narrative:

Project 100% completed.

Accomplishments Performance Measures

-	This Report Period	Cumulative Actual Total / Expected
	Total	Total
# of Linear feet of Public Improvement	-220	792/792





No Beneficiaries Performance Measures found.

Activity Locations					
Address	City	County	State	Zip	Status / Accept
			Florida	-	Not Validated / N
Other Funding Sources Bud No Other Match Funding Source					
Other Funding Sources					Amount
No Other Funding Sources Found					
Total Other Funding Sources					

Community Development Systems Disaster Recovery Grant Reporting System (DRGR)



Grantee Activity Numbe	er: BC-03L		
Activity Title:	BC-03L		
		A attrictor Otatora	
Activitiy Category:		Activity Status:	
Acquisition, construction, reconstruction	on of public facilities	Completed	
Project Number:		Project Title:	
102		Method of Distribution Non-Hou	ising
Projected Start Date:		Projected End Date:	
05/11/2007		03/31/2013	
Benefit Type: Area()		Completed Activity Actual	End Date:
National Objective:		Responsible Organization:	:
Low/Mod		Broward County	
Overall		Jul 1 thru Sep 30, 2012	To Date
Total Projected Budget from All So	urces	N/A	\$50,000.00
Total Budget		\$0.00	\$50,000.00
Total Obligated		\$0.00	\$50,000.00
Total Funds Drawdown		\$0.00	\$50,000.00
Program Funds Drawdown		\$0.00	\$50,000.00
Program Income Drawdown		\$0.00	\$0.00
Program Income Received		\$0.00	\$0.00
Total Funds Expended		\$0.00	\$50,000.00
Broward County		\$0.00	\$50,000.00
Match Contributed		\$0.00	\$0.00

Construction of a new sidewalk

Location Description:

Broward County - Wilton Manors

Activity Progress Narrative:

Project 100% completed.

Accomplishments Performance Measures

	This Report Period	Cumulative Actual Total / Expected
	Total	Total
# of Linear feet of Public Improvement	260	1080/1080
	This Report Period	Cumulative Actual Total / Expected
	Total	Total
# of Housing Units	0	0/0



	This	Report Period		Cumulative	e Actual Total / E	xpected	
	Low	Mod	Total	Low	Mod	Total	Low/Mod%
# of Households	0	0	0	0/0	0/0	0/0	0
Activity Locations							
Address		City	County	S	State Z	ip	Status / Accept
				F	- Iorida		Not Validated / N
Other Funding Sources	Budgeted	- Detail					
No Other Match Funding	Sources Fou	Ind					
Other Funding Sources							Amount
No Other Funding Sources Found							
Total Other Funding Sources							



Grantee Activity Number:	BC-030		
Activity Title:	BC-030		
Activitiy Category:		Activity Status:	
Acquisition, construction, reconstruction of pu	ublic facilities	Under Way	
Project Number:		Project Title:	
102		Method of Distribution Non-Hou	sina
Projected Start Date:		Projected End Date:	
05/11/2007		03/31/2013	
Benefit Type: Area()		Completed Activity Actual	End Date:
National Objective:		Responsible Organization:	
Urgent Need		Broward County	
Overall		Jul 1 thru Sep 30, 2012	To Date
Total Projected Budget from All Sources		N/A	\$818,568.50
Total Budget		(\$38,855.23)	\$818,568.50
Total Obligated		(\$38,855.23)	\$818,568.50
Total Funds Drawdown		\$0.00	\$738,441.77
Program Funds Drawdown		\$0.00	\$738,441.77
Program Income Drawdown		\$0.00	\$0.00
Program Income Received		\$0.00	\$0.00
Total Funds Expended		(\$118,981.96)	\$738,441.77
Broward County		(\$118,981.96)	\$738,441.77
Match Contributed		\$0.00	\$0.00

Equipment for fire stations.

STATUS UPDATE: This project consists only of the puchase and installation of fire equipment. Unable to change to Acquisition - General. Cases open/closed does not apply.

· funds not used will be reallocated

Location Description:

Broward County - Davie, Margate, Plantation, and Coconut Creek.

Activity Progress Narrative:

SA#3 Coconut Creek: 100% completed.
SA#28 Plantation: 100% completed.
SA#29 Plantation: 100% completed.
SA#27 Plantation: 100% completed.SA#41 Margate: 100% completed. Generator project waiting on close-out documents.
SA#8C Town of Davie (Ivan Hoe Fire Station) - 100% Completed.
SA#8C Town of Davie (Fire Station #38) - The initial purchase and installation of the generators are complete.

Accomplishments Performance Measures

This Report Period

Total

Cumulative Actual Total / Expected Total



# of Public Facilities	7	13/7
# of Businesses	0	0/0
# of Non-business Organizations	0	0/0

City

Beneficiaries Performance Measures

	Th	This Report Period		Cumulative	Cumulative Actual Total / Expected		
	Low	Mod	Total	Low	Mod	Total	Low/Mod%
# of Cases opened	0	0	0	0/0	0/0	0/0	0
# of Cases closed	0	0	0	0/0	0/0	0/0	0

County

State

Florida

Zip

-

Status / Accept

Not Validated / N

Other Funding Sources Budgeted - Detail

No Other Match Funding Sources Found

Activity Locations

Address

Other Funding Sources	Amount
No Other Funding Sources Found	
Total Other Funding Sources	



Grantee Activity Number:	BC-04A		
Activity Title:	BC-04A		
Activitiy Category:		Activity Status:	
Clearance and Demolition		Completed	
Project Number:		Project Title:	
101		Method of Distribution Housing	
Projected Start Date:		Projected End Date:	
05/11/2007		03/31/2013	
Benefit Type: Direct(HouseHold)		Completed Activity Actual	End Date:
National Objective:		Responsible Organization:	
Slums and Blight		Broward County	
Overall		Jul 1 thru Sep 30, 2012	To Date
Total Projected Budget from All Sources		N/A	\$38,748.79
Total Budget		\$0.00	\$38,748.79
Total Obligated		\$0.00	\$38,748.79
Total Funds Drawdown		\$0.00	\$38,748.79
Program Funds Drawdown		\$0.00	\$38,748.79
Program Income Drawdown		\$0.00	\$0.00
Program Income Received		\$0.00	\$0.00
Total Funds Expended		\$0.00	\$38,748.79
Broward County		\$0.00	\$38,748.79
Match Contributed		\$0.00	\$0.00

Demolition and clearance of housing units damaged or destroyed by hurricane.

Location Description:

Broward County - Cities of North Lauderdale and West Park.

Activity Progress Narrative:

Demolition has been 100% completed.

Accomplishments Performance Measures

	This Report Period	Cumulative Actual Total / Expected
	Total	Total
# of Properties	-2	0/0
# of buildings (non-residential)	0	0/0
# of Public Facilities	0	0/0
# of Businesses	0	0/0
# of Non-business Organizations	0	0/0
Activity funds eligible for DREF (Ike	0	0/0



	This Report Period	Cumulative Actual Total / Expected
	Total	Total
# of Housing Units	0	0/0
# of Singlefamily Units	0	0/0

	This Report Period			Cumulative	Actual Total / Ex	xpected	
	Low	Mod	Total	Low	Mod	Total Lov	//Mod%
# of Households	0	0	11	0/0	2/0	13/0	15.38

Activity Locations

No Activity Locations found.

Other Funding Sources Budgeted - Detail

No Other Match Funding Sources Found

Other Funding Sources

No Other Funding Sources Found Total Other Funding Sources



Grantee Activity Number:	BC-08		
Activity Title:	BC-08		
Activitiy Category:		Activity Status:	
Relocation payments and assistance		Under Way	
Project Number:		Project Title:	
01		Method of Distribution Housing	
Projected Start Date:		Projected End Date:	
05/11/2007		03/31/2013	
Benefit Type: Direct(HouseHold)		Completed Activity Actual	End Date:
lational Objective:		Responsible Organization:	
.ow/Mod		Broward County	
Overall		Jul 1 thru Sep 30, 2012	To Date
Total Projected Budget from All Sources		N/A	\$1,910,934.92
Fotal Budget		(\$100,000.00)	\$1,910,934.92
Fotal Obligated		(\$100,000.00)	\$1,910,934.92
Total Funds Drawdown		\$0.00	\$1,871,875.23
Program Funds Drawdown		\$0.00	\$1,871,875.23
Program Income Drawdown		\$0.00	\$0.00
Program Income Received		\$0.00	\$0.00
Total Funds Expended		\$0.00	\$1,871,875.23
Broward County		\$0.00	\$1,871,875.23
Natch Contributed		\$0.00	\$0.00

Relocation assistance for hurricane victims.

Location Description:

Broward County - cities of Lauderhill, Sunrise, Ft. Lauderdale and Davie.

Activity Progress Narrative:

The Department continues to work closely with the county on relocation issues as well as other activities. NOTE: DEO HAS BEEN UNABLE TO CORRECT ACCOMPLISHMENT DATA, IT NEEDS TO BE ADJUSTED PRIOR TO CLOSEOUT. ASSISTANCE FROM HUD MAY BE NEEDED.

174 households have been served

SA#10 Town of Davie: 100% completed.

>SA#18 Lauderhill: 100% completed.

>SA#12 Fort Lauderdale: Project deleted; funds to be reallocated.

>SA#32 Sunrise: The City has certified 15 applicants for relocation cost from hurricane Wilma. DEO is working with the county on relocation issues.

>SA#33 Tamarac: Project deleted, funds reallocated.

Accomplishments Performance Measures

This Report Period

Total

Cumulative Actual Total / Expected Total



# of Businesses	0	0/0
# of Non-business Organizations	0	0/0

	This Report Period	Cumulative Actual Total / Expected
	Total	Total
# of Housing Units	0	209/0

	This Report Period			Cumula	tive Actual Tota	I / Expected	
	Low	Mod	Total	Low	Mod	Total L	.ow/Mod%
# of Households	0	0	0	116/0	0/116	116/116	100.00
# of Persons	0	0	0	54/0	155/0	209/0	100.00

Activity Locations

No Activity Locations found.

Other Funding Sources Budgeted - Detail

No Other Match Funding Sources Found

Other Funding Sources

No Other Funding Sources Found Total Other Funding Sources



Grantee Activity Number:	BC-12		
Activity Title:	BC-12		
Activitiy Category:		Activity Status:	
Construction of new replacement housing		Under Way	
Project Number:		Project Title:	
101		Method of Distribution Housing	
Projected Start Date:		Projected End Date:	
05/11/2007		03/31/2013	
Benefit Type: Direct (HouseHold)		Completed Activity Actual	End Date:
National Objective:		Responsible Organization:	
Low/Mod		Broward County	
Overall		Jul 1 thru Sep 30, 2012	To Date
Total Projected Budget from All Sources		N/A	\$6,606,146.35
Total Budget		\$1,460,626.95	\$6,606,146.35
Total Obligated		\$0.00	\$5,145,519.40
Total Funds Drawdown		\$0.00	\$729,684.96
Program Funds Drawdown		\$0.00	\$729,684.96
Program Income Drawdown		\$0.00	\$0.00
Program Income Received		\$0.00	\$0.00
Total Funds Expended		\$118,981.96	\$729,684.96
Broward County		\$118,981.96	\$729,684.96
Match Contributed		\$0.00	\$0.00

Rental replacement housing

Location Description:

Broward County - Pompano Beach

Activity Progress Narrative:

>SA#1 BC Housing Finance (Access Builders) -SA#1 Group 1 (Lot 1, 3, 4) - Obtained permits, completed Grub and fill, prepared foundation, slab, rough plumbing, and built home shell. Lot 2 replaced by County with Lot 2B in Group 3. Group 2 - (Lots 6, 7, 8, 9) Lot 6 is grubbed and filled. Permit applications submitted for all. Group 3 - (Lots2B, 10) Needed to create a Group 3 based on the County changing lots. Lot 2B was identified by the County. Survey for lot 2B being performed. Lot 10 found not to be suitable for accessibility based on County evelvation requirements. County is searching for replacement lot.

>SA#1 BC Housing Finance (Inner Urban) - SA#1 As of the date of this report, we have submitted the seven (7) Broward County plans to the building department for final review. All disciplines have reviewed the plans and approved with the exception of structural. Structural comments have been addressed and a conference took place between Inner Urban architectural staff and county building representatives. We anticipated that structural would have approve the plans during the week of August 6-10, 2012; however, it was determined at a meeting held on August 13,2012 that there were additional changes required. The plans are were re-submitted on August 16, 2012. Work has taken place at 2790 and 2954 NW 9th Street. Ther have been some issues relating to trees that caused delay.

>SA#1 Pompano Beach Housing Authority. Plans have been completed.

SA#31 Pompano Beach: 100% completed



Accomplishments Performance Measures

	This Report Period	Cumulative Actual Total / Expected
	Total	Total
# of Public Facilities	0	0/0
	This Report Period	Cumulative Actual Total / Expected

	Total	Total
# of Housing Units	0	302/329
# of Multifamily Units	0	302/329

Beneficiaries Performance Measures

	This Report Period			Cumulative Actual Total / Expected				
	Low	Mod	Total	Low	Mod	Total Lo	ow/Mod%	
# of Households	0	0	0	0/0	302/329	302/329	100.00	
# of Persons	0	0	0	0/0	0/0	0/0	0	
# Renter Households	0	0	0	0/0	302/329	302/329	100.00	

Activity Locations

No Activity Locations found.

Other Funding Sources Budgeted - Detail

No Other Match Funding Sources Found

Other Funding Sources

No Other Funding Sources Found Total Other Funding Sources



Grantee Activity Number:	BC-14A		
Activity Title:	BC-14A		
Activitiy Category:		Activity Status:	
Rehabilitation/reconstruction of residential struct	tures	Under Way	
Project Number:		Project Title:	
101		Method of Distribution Housing	
Projected Start Date:		Projected End Date:	
05/11/2007		03/31/2013	
Benefit Type: Direct (HouseHold)		Completed Activity Actual	End Date:
National Objective:		Responsible Organization:	:
Low/Mod		Broward County	
Overall		Jul 1 thru Sep 30, 2012	To Date
Total Projected Budget from All Sources		N/A	\$7,617,241.57
Total Budget		(\$91,010.99)	\$7,617,241.57
Total Obligated		(\$91,010.99)	\$7,617,241.57
Total Funds Drawdown		\$92,502.82	\$7,195,877.11
Program Funds Drawdown		\$92,502.82	\$7,195,877.11
Program Income Drawdown		\$0.00	\$0.00
Program Income Received		\$0.00	\$0.00
Total Funds Expended		\$1,801,800.78	\$7,096,877.11
Broward County		\$1,801,800.78	\$7,096,877.11
Match Contributed		\$0.00	\$0.00

Single family housing rehab.

• problem with reporting actual beneficiaries - need race and ethnicity data which will be provided at closeout if not before

Location Description:

Broward County - The cities of Cooper City, Coral Springs, Davie, Deerfield Beach, Lauderdale Lakes, Margate, North Lauderdale, Oakland Park, Pembroke Pines, Plantation, Sunrise, Tamarac, and Wilton Manors.

Activity Progress Narrative:

SA#4 Cooper City: 100 % completed (2 units).

>SA#7 Coral Springs: 100% completed (14 units).

>SA#8A Town of Davie: 100% complete.

SA#9 Town of Davie - This program is in the close out phase.

>SA#11 Deerfield Beach: City staff has been downsized; County will reallocate balance of funds to SA#1 after meeting with City Manager.

>SA#12 Fort Lauderdale- Project deleted, funds reallocated.

>SA#13 Hallandale - Project deleted, returning funds to County to be reallocated.

>SA#17 Lauderdale Lakes- Per DEO visit February 7, 2012 the City will be denied repayment on a total 9 files. The County and DEO has agreed to reimburse the City for an additional two files.

>SA#20 Margate - Project is 100% complete.

>SA#21 Miramar - Project deleted, funds reallocated.

>SA#22 North Lauderdale - Project 100% completed.

>SA#24 Oakland Park funds reallocated.



>SA#32 Sunrise: This project has been completed.

>SA#33 Tamarac: One home was completed, no other qualified/eligible clients found. City returned balance of funds, reallocated.

>SA#37 Wilton Manors: 100% Completed.

>SA#26 - Pembroke Pines - First building (1501-1551 NW 92nd Avenue) was completed and final inspections were completed. Second building (9136-9166 Lime Tree Lane) has been completed. The third building (9101 to 9131 Lime Tree Lane) is also completed. The fourth building (9169-9199 Lime Tree Lane was completed and invoiced in April 2012 (\$87,628.10). The contractor completed building #5 and #6 in beginning of June. The change orders in this project were necessitated by additional damage to the roofs incurred pending project notices to proceed at the County and State levels.

Accomplishments Performance Measures

	This Report Period	Cumulative Actual Total / Expected
	Total	Total
# of Properties	-344	0/0
	This Report Period	Cumulative Actual Total / Expected
	Total	Total
# of Housing Units	35	273/273
# of Singlefamily Units	35	273/273

Beneficiaries Performance Measures

	This Report Period		Cumulative	Actual Total / I	Expected		
	Low	Mod	Total	Low	Mod	Total Lo	w/Mod%
# of Households	0	0	0	238/162	0/0	249/273	95.58

Activity Locations

No Activity Locations found.

Other Funding Sources Budgeted - Detail

No Other Match Funding Sources Found

Other Funding Sources

No Other Funding Sources Found Total Other Funding Sources



Grantee Activity Number:	BC-14B		
Activity Title:	BC-14B		
Activitiy Category:		Activity Status:	
	Cranta Only)	Under Way	
Affordable Rental Housing (KRW and Ike	Grants Only)	,	
Project Number:		Project Title:	
01		Method of Distribution Housing	
Projected Start Date:		Projected End Date:	
05/11/2007		03/31/2013	
Benefit Type: Direct(HouseHold)		Completed Activity Actual	End Date:
National Objective:		Responsible Organization:	:
_ow/Mod		Broward County	
Overall		Jul 1 thru Sep 30, 2012	To Date
Total Projected Budget from All Source	ces	N/A	\$568,189.00
Total Budget		(\$1,234,102.93)	\$568,189.00
Fotal Obligated		(\$1,233,902.93)	\$568,189.00
Total Funds Drawdown		\$0.00	\$92,793.97
Program Funds Drawdown		\$0.00	\$92,793.97
Program Income Drawdown		\$0.00	\$0.00
Program Income Received		\$0.00	\$0.00
Total Funds Expended		(\$1,709,297.96)	\$92,793.97
Broward County		(\$1,709,297.96)	\$634,679.83
Aatch Contributed		\$0.00	\$0.00

Multi-family housing rehab.

Location Description:

Broward County - The cities of Coral Springs, Davie, Lauderdale Lakes, Pembroke Pines and Deerfield Beach

Activity Progress Narrative:

SA#5 Coral Springs: 100% complete. Senior housing generator.

>SA#11 Deerfield Beach: All homes are single-unit homes (condos).

>SA#13 Hallandale: Project deleted, funds reallocated.

>SA#15 Hollywood: Project deleted, funds reallocated.

>SA#17 Lauderdale Lakes: City's issues discussed at TA meeting. Files lacking documents or problematic most likely will not be paid. County taking over city project; balance to be recaptured and reallocated to SA#1.

SA#26 CRA (Pembroke Pines) First building (1501-1551 NW 92nd Avenue) completed. Building (9136-9166 Lime Tree Lane) has been completed. The third building (9101 to 9131 Lime Tree Lane) is also completed. The fourth building (9169-9199 Lime Tree Lane was completed. The contractor completed building #5 and #6 in June. The change orders in this project were necessitated by additional damage to the roofs incurred pending project notices to proceed at the County and State levels.

Accomplishments Performance Measures

This Report Period

Total

Cumulative Actual Total / Expected Total



0

	This Report Period	Cumulative Actual Total / Expected
	Total	Total
# of Housing Units	0	80/44
# of Multifamily Units	0	80/44

Beneficiaries Performance Measures

	Th	This Report Period		Cumulative Actual Total / Expected			
	Low	Mod	Total	Low	Mod	Total Lo	w/Mod%
# of Households	0	0	0	80/44	0/0	80/44	100.00
# Renter Households	0	0	0	80/44	0/0	80/44	100.00

Activity Locations

No Activity Locations found.

Other Funding Sources Budgeted - Detail

No Other Match Funding Sources Found

Other Funding Sources

No Other Funding Sources Found Total Other Funding Sources





Grantee Activity Number:	BC-21A		
Activity Title:	BC-21A		
Activitiy Category:		Activity Status:	
Administration		Under Way	
Project Number:		Project Title:	
099		Administrative Costs	
Projected Start Date:		Projected End Date:	
05/11/2007		03/31/2013	
Benefit Type:		Completed Activity Actual	End Date:
()			
National Objective:		Responsible Organization:	
N/A		Broward County	
Overall		Jul 1 thru Sep 30, 2012	To Date
Total Projected Budget from All Sources		N/A	\$664,917.00
Total Budget		\$0.00	\$664,917.00
Total Obligated		\$0.00	\$664,917.00
Total Funds Drawdown		\$0.00	\$554,725.88
Program Funds Drawdown		\$0.00	\$554,725.88
Program Income Drawdown		\$0.00	\$0.00
Program Income Received		\$0.00	\$0.00
Total Funds Expended		\$0.01	\$653,725.88
Broward County		\$0.01	\$111,840.02
Match Contributed		\$0.00	\$0.00

Administrative funds for disaster recovery project.

Location Description:

Broward County

Activity Progress Narrative:

Administration, planning and management activities related to disaster recovery grant are underway.

Accomplishments Performance Measures

No Accomplishments Performance Measures found.

Beneficiaries Performance Measures

No Beneficiaries Performance Measures found.



Other Funding Sources Budgeted - Detail

No Other Match Funding Sources Found

Other Funding Sources

No Other Funding Sources Found Total Other Funding Sources



Grantee Activity Number:	CC-03		
Activity Title:	CC-03		
Activitiy Category:		Activity Status:	
Rehabilitation/reconstruction of public facilities		Completed	
Project Number:		Project Title:	
102		A Method of Distribution Non-Hou	sing
Projected Start Date:		Projected End Date:	C C
- 06/20/2007		06/19/2011	
Benefit Type: Area()		Completed Activity Actual	End Date:
National Objective:		Responsible Organization:	
Low/Mod		Collier County	
Overall		Jul 1 thru Sep 30, 2012	To Date
Total Projected Budget from All Sources		N/A	\$109,134.00
Total Budget		\$0.00	\$109,134.00
Total Obligated		\$0.00	\$109,134.00
Total Funds Drawdown		\$0.00	\$109,134.00
Program Funds Drawdown		\$0.00	\$109,134.00
Program Income Drawdown		\$0.00	\$0.00
Program Income Received		\$0.00	\$0.00
Total Funds Expended		\$0.00	\$109,134.00
Collier County		\$0.00	\$109,134.00
Match Contributed		\$0.00	\$0.00

Generator project for St. Matthew's House Homeless Shelter and Battered Women's Shelter

Location Description:

Collier County - St. Matthew's House; Battered Women's Shelter

Activity Progress Narrative:

Project 100% completed.

-	This Report Period	Cumulative Actual Total / Expected
	Total	Total
# of Public Facilities	0	2/2



No Beneficiaries Performance Measures found.

Activity Locations					
Address	City	County	State	Zip	Status / Accept
			Florida	-	Not Validated / N
Other Funding Sources Bud No Other Match Funding Source					
Other Funding Sources					Amount
No Other Funding Sources Found					
Total Other Funding Sources					

Community Development Systems Disaster Recovery Grant Reporting System (DRGR)



Grantee Activity Numb			
Activity Title:	CC-03I		
Activitiy Category:		Activity Status:	
Rehabilitation/reconstruction of a pu	blic improvement	Completed	
Project Number:		Project Title:	
102		Method of Distribution Non-Hou	Isina
Projected Start Date:		Projected End Date:	
06/20/2007		06/19/2011	
Benefit Type: Area ()		Completed Activity Actual	End Date:
National Objective:		Responsible Organization	:
Low/Mod		Collier County	
Overall		Jul 1 thru Sep 30, 2012	To Date
Total Projected Budget from All S	Sources	N/A	\$17,377.00
Total Budget		\$0.00	\$17,377.00
Total Obligated		\$0.00	\$17,377.00
Total Funds Drawdown		\$0.00	\$17,377.00
Program Funds Drawdown		\$0.00	\$17,377.00
Program Income Drawdown		\$0.00	\$0.00
Program Income Received		\$0.00	\$0.00
Total Funds Expended		\$0.00	\$17,377.00
Collier County		\$0.00	\$17,377.00
Match Contributed		\$0.00	\$0.00

Storm drainage improvements.

Location Description:

Collier County - Hatcher's Preserve

Activity Progress Narrative:

Project 100% completed: Infrastructure work complete at Hatcher's Preserve, service area #2.

	This Report Period	Cumulative Actual Total / Expected
	Total	Total
# of Linear feet of Public Improvement	0	200/200





No Beneficiaries Performance Measures found.

Activity Locations					
Address	City	County	State	Zip	Status / Accept
			Florida	-	Not Validated / N
Other Funding Sources Bud No Other Match Funding Source	•				
Other Funding Sources					Amount
No Other Funding Sources Found					
Total Other Funding Sources					

Community Development Systems Disaster Recovery Grant Reporting System (DRGR)



Grantee Activity Number:	CC-03J		
Activity Title:	CC-03J		
Activitiy Category:		Activity Status:	
Construction/reconstruction of water/sew	ver lines or systems	Completed	
Project Number:	,	Project Title:	
102		Method of Distribution Non-Hou	Ising
Projected Start Date:		Projected End Date:	5
06/20/2007		06/19/2011	
Benefit Type: Area ()		Completed Activity Actual	End Date:
National Objective:		Responsible Organization:	:
Low/Mod		Collier County	
Overall		Jul 1 thru Sep 30, 2012	To Date
Total Projected Budget from All Source	ces	N/A	\$654,074.53
Total Budget		\$0.00	\$654,074.53
Total Obligated		\$0.00	\$654,074.53
Total Funds Drawdown		\$0.00	\$654,074.53
Program Funds Drawdown		\$0.00	\$654,074.53
Program Income Drawdown		\$0.00	\$0.00
Program Income Received		\$0.00	\$0.00
Total Funds Expended		\$0.00	\$654,074.53
Collier County		\$0.00	\$654,074.53
Match Contributed		\$0.00	\$0.00

Water/sewer and generator improvements.

Location Description:

Collier County - North Immokalee Retirement Housing and Copeland Utilities

Activity Progress Narrative:

Project 100% completed.

-	This Report Period	Cumulative Actual Total / Expected
	Total	Total
# of Public Facilities	0	2/2
# of Linear feet of Public Improvement	0	760/760





No Beneficiaries Performance Measures found.

Activity Locations					
Address	City	County	State	Zip	Status / Accept
			Florida	-	Not Validated / N
Other Funding Sources Bud No Other Match Funding Source					
Other Funding Sources					Amount
No Other Funding Sources Found					
Total Other Funding Sources					

Community Development Systems Disaster Recovery Grant Reporting System (DRGR)



Grantee Activity Number:	CC-08		
Activity Title:	CC-08		
Activitiy Category:		Activity Status:	
Relocation payments and assistance		Completed	
Project Number:		Project Title:	
101		Method of Distribution Housing	
Projected Start Date:		Projected End Date:	
06/20/2007		06/19/2011	
Benefit Type: Direct(HouseHold)		Completed Activity Actual	End Date:
National Objective:		Responsible Organization:	
Low/Mod		Collier County	
Overall		Jul 1 thru Sep 30, 2012	To Date
Total Projected Budget from All Sources		N/A	\$8,000.00
Total Budget		\$0.00	\$8,000.00
Total Obligated		\$0.00	\$8,000.00
Total Funds Drawdown		\$0.00	\$8,000.00
Program Funds Drawdown		\$0.00	\$8,000.00
Program Income Drawdown		\$0.00	\$0.00
Program Income Received		\$0.00	\$0.00
Total Funds Expended		\$0.00	\$8,000.00
Collier County		\$0.00	\$8,000.00
Match Contributed		\$0.00	\$0.00

Relocation expenses for hurricane victims.

Location Description:

Collier County - Immokalee

Activity Progress Narrative:

Project 100% completed.

Accomplishments Performance Measures

	This Report Period	Cumulative Actual Total / Expected
	Total	Total
# of Housing Units	0	0/0

Beneficiaries Performance Measures

	This Report Period			Cumulative	Actual Total / E	xpected	
	Low	Mod	Total	Low	Mod	Total Lo	w/Mod%
# of Households	0	0	0	0/0	3/3	3/3	100.00



# of Persons	0	0	0	0/0	0/0	0/0	0
# Owner Households	0	0	0	0/0	3/3	3/3	100.00

Activity Locations

No Activity Locations found.

Other Funding Sources Budgeted - Detail

No Other Match Funding Sources Found

Other Funding Sources

No Other Funding Sources Found Total Other Funding Sources





Grantee Activity Number:	CC-12		
Activity Title:	CC-12		
Activitiy Category:		Activity Status:	
Construction of new replacement housing		Completed	
Project Number:		Project Title:	
101		Method of Distribution Housing	
Projected Start Date:		Projected End Date:	
06/20/2007		06/19/2011	
Benefit Type: Direct (HouseHold)		Completed Activity Actual	End Date:
National Objective:		Responsible Organization:	
Low/Mod		Collier County	
Overall		Jul 1 thru Sep 30, 2012	To Date
Total Projected Budget from All Sources		N/A	\$269,300.00
Total Budget		\$0.00	\$269,300.00
Total Obligated		\$0.00	\$269,300.00
Total Funds Drawdown		\$0.00	\$269,300.00
Program Funds Drawdown		\$0.00	\$269,300.00
Program Income Drawdown		\$0.00	\$0.00
Program Income Received		\$0.00	\$0.00
Total Funds Expended		\$0.00	\$269,300.00
Collier County		\$0.00	\$269,300.00
Match Contributed		\$0.00	\$0.00

Construction of replacement housing for hurricane victims.

Location Description:

Collier County - Immokalee area

Activity Progress Narrative:

Project 100% completed.

Accomplishments Performance Measures

	This Report Period	Cumulative Actual Total / Expected
	Total	Total
# of Housing Units	0	3/3
# of Singlefamily Units	0	3/3

Beneficiaries Performance Measures

	This Report Period			Cumulative Actual Total / Expected		
Lo	w N	/lod	Total	Low	Mod	Total Low/Mod%



# of Households	0	0	0	0/3	3/0	3/3	100.00
# Owner Households	0	0	0	0/3	3/0	3/3	100.00

Activity Locations

No Activity Locations found.

Other Funding Sources Budgeted - Detail

No Other Match Funding Sources Found

Other Funding Sources

No Other Funding Sources Found Total Other Funding Sources



Grantee Activity Number:	CC-14A		
Activity Title:	CC-14A		
Activitiy Category:		Activity Status:	
Rehabilitation/reconstruction of residential stru	uctures	Completed	
Project Number:		Project Title:	
101		Method of Distribution Housing	
Projected Start Date:		Projected End Date:	
06/20/2007		06/19/2011	
Benefit Type: Direct(HouseHold)		Completed Activity Actual	End Date:
National Objective:		Responsible Organization:	
Low/Mod		Collier County	
Overall		Jul 1 thru Sep 30, 2012	To Date
Total Projected Budget from All Sources		N/A	\$750,867.79
Total Budget		\$0.00	\$750,867.79
Total Obligated		\$0.00	\$750,867.79
Total Funds Drawdown		\$0.00	\$750,867.79
Program Funds Drawdown		\$0.00	\$750,867.79
Program Income Drawdown		\$0.00	\$0.00
Program Income Received		\$0.00	\$0.00
Total Funds Expended		\$0.00	\$750,867.79
Collier County		\$0.00	\$750,867.79
Match Contributed		\$0.00	\$0.00

Single family residential rehab.

Location Description:

Collier County - multiple services areas - Timber's Edge and Countywide Housing

Activity Progress Narrative:

Project 100% completed.

Accomplishments Performance Measures

	This Report Period	Cumulative Actual Total / Expected
	Total	Total
# of Housing Units	36	51/54
# of Singlefamily Units	36	51/54

Beneficiaries Performance Measures

	This Report Period			Cumulative Actual Total / Expected		
Lo	w I	Mod	Total	Low	Mod	Total Low/Mod%



# of Households	0	0	0	15/54	0/0	18/54	83.33
Activity Locations No Activity Locations found.							
Other Funding Sources Budgeted - Detail No Other Match Funding Sources Found							

Community Development Systems Disaster Recovery Grant Reporting System (DRGR)

Amount



Other Funding Sources

No Other Funding Sources Found Total Other Funding Sources CC-14A-Demo CC-14A-Demo

Activitiy Category:	Activity Status:			
Clearance and Demolition	Completed			
Project Number:	Project Title:			
101	Method of Distribution Housing			
Projected Start Date:	Projected End Date:			
06/20/2007	06/19/2011			
Benefit Type: Direct (HouseHold)	Completed Activity Actual End Date:			
National Objective:	Responsible Organization:			
Slums and Blight	Collier County			
Overall	Jul 1 thru Sep 30, 2012	To Date		
Total Projected Budget from All Sources	N/A	\$14,000.00		
Total Projected Budget from All Sources Total Budget		\$14,000.00 \$14,000.00		
	N/A	. ,		
Total Budget	N/A \$0.00	\$14,000.00		
Total Budget Total Obligated	N/A \$0.00 \$0.00	\$14,000.00 \$14,000.00		
Total Budget Total Obligated Total Funds Drawdown	N/A \$0.00 \$0.00 \$0.00	\$14,000.00 \$14,000.00 \$14,000.00		
Total Budget Total Obligated Total Funds Drawdown Program Funds Drawdown	N/A \$0.00 \$0.00 \$0.00 \$0.00	\$14,000.00 \$14,000.00 \$14,000.00 \$14,000.00		
Total Budget Total Obligated Total Funds Drawdown Program Funds Drawdown Program Income Drawdown	N/A \$0.00 \$0.00 \$0.00 \$0.00 \$0.00	\$14,000.00 \$14,000.00 \$14,000.00 \$14,000.00 \$0.00		
Total Budget Total Obligated Total Funds Drawdown Program Funds Drawdown Program Income Drawdown Program Income Received	N/A \$0.00 \$0.00 \$0.00 \$0.00 \$0.00 \$0.00	\$14,000.00 \$14,000.00 \$14,000.00 \$14,000.00 \$0.00 \$0.00		

Activity Description:

Demolition of housing units destroyed by hurricanes.

Location Description:

Collier County - Immokalee

Activity Progress Narrative:

Project 100% completed.

• unable to remove household beneficiaries - since this was demolition of 3 houses, we should not enter households

	This Report Period	Cumulative Actual Total / Expected
	Total	Total
# of Properties	-3	0/0
	This Report Period	Cumulative Actual Total / Expected
	Total	Total
# of Housing Units	3	3/3



	This	This Report Period			Cumulative Actual Total / Expected			
	Low	Mod	Total	Low	Mod	Total Lov	v/Mod%	
# of Households	0	0	0	3/0	0/0	12/0	25.00	

Activity Locations

No Activity Locations found.

Other Funding Sources Budgeted - Detail

No Other Match Funding Sources Found

Other Funding Sources

No Other Funding Sources Found Total Other Funding Sources



Grantee Activity Number:	CC-14B		
Activity Title:	CC-14B		
Activitiy Category:		Activity Status:	
Affordable Rental Housing (KRW and Ike Gra	ints Only)	Completed	
Project Number:		Project Title:	
101		Method of Distribution Housing	
Projected Start Date:		Projected End Date:	
06/20/2007		06/19/2011	
Benefit Type: Direct (HouseHold)		Completed Activity Actual	End Date:
National Objective:		Responsible Organization:	:
Low/Mod		Collier County	
Overall		Jul 1 thru Sep 30, 2012	To Date
Total Projected Budget from All Sources		N/A	\$322,268.02
Total Budget		\$0.00	\$322,268.02
Total Obligated		\$0.00	\$322,268.02
Total Funds Drawdown		\$0.00	\$322,268.02
Program Funds Drawdown		\$0.00	\$322,268.02
Program Income Drawdown		\$0.00	\$0.00
Program Income Received		\$0.00	\$0.00
Total Funds Expended		(\$3,665.50)	\$322,268.02
Collier County		(\$3,665.50)	\$322,268.02
Match Contributed		\$0.00	\$0.00

Multi-family housing rehab.

Location Description:

Collier County - Sanders Pines in Immokalee

Activity Progress Narrative:

Project 100% completed.

Accomplishments Performance Measures

	This Report Period	Cumulative Actual Total / Expected
	Total	Total
# of Housing Units	0	40/40
# of Multifamily Units	0	40/40

Beneficiaries Performance Measures

	This Report Period			Cumulative Actua	ed	
Lo	w N	Nod ·	Total	Low	Mod	Total Low/Mod%



# of Households	0	0	0	40/40	0/0	40/40	100.00
# Renter Households	0	0	0	40/40	0/0	40/40	100.00

Activity Locations

No Activity Locations found.

Other Funding Sources Budgeted - Detail

No Other Match Funding Sources Found

Other Funding Sources

No Other Funding Sources Found Total Other Funding Sources





Grantee Activity Number:	CC-21A		
Activity Title:	CC-21A		
Activitiy Category:		Activity Status:	
Administration		Completed	
Project Number:		Project Title:	
099		Administrative Costs	
Projected Start Date:		Projected End Date:	
06/20/2007		06/19/2011	
Benefit Type:		Completed Activity Actual E	nd Date:
()			
National Objective:		Responsible Organization:	
N/A		Collier County	
0		hul 4 (have 0 an 00, 0040	To Dete
Overall		Jul 1 thru Sep 30, 2012 N/A	To Date \$69,946.40
Total Projected Budget from All Sources Total Budget		\$0.00	\$69,946.40 \$69,946.40
Total Obligated		\$0.00	\$69,946.40 \$69,946.40
Total Funds Drawdown		\$0.00	\$69,946.40
Program Funds Drawdown		\$0.00	\$69,946.40
Program Income Drawdown		\$0.00	\$0.00
Program Income Received		\$0.00	\$0.00
Total Funds Expended		\$0.00	\$69,946.40
Collier County		\$0.00	\$69,946.40
Match Contributed		\$0.00	\$0.00

Administrative costs relating to public facility and housing construction and reconstruction.

Location Description:

Collier County

Activity Progress Narrative:

Project 100% completed.

Accomplishments Performance Measures

No Accomplishments Performance Measures found.

Beneficiaries Performance Measures

No Beneficiaries Performance Measures found.



Address	City	County	State	Zip	Status / Accept
			Florida	-	Not Validated / N
Other Funding Sources	Budgeted - Detail				
No Other Match Funding S	•				
Other Funding Sources					Amount
No Other Funding Sources Found					



Grantee Activity Number:	GC-08		
Activity Title:	GC-08		
Activitiy Category:		Activity Status:	
Relocation payments and assistance		Completed	
Project Number:		Project Title:	
101		Method of Distribution Housing	
Projected Start Date:		Projected End Date:	
02/08/2007		12/06/2010	
Benefit Type: Direct (HouseHold)		Completed Activity Actual 09/02/2009	End Date:
National Objective:		Responsible Organization:	
Low/Mod		Glades County	
Overall		Jul 1 thru Sep 30, 2012	To Date
Total Projected Budget from All Sources		N/A	\$41,241.41
Total Budget		\$0.00	\$41,241.41
Total Obligated		\$0.00	\$41,241.41
Total Funds Drawdown		\$0.00	\$41,241.41
Program Funds Drawdown		\$0.00	\$41,241.41
Program Income Drawdown		\$0.00	\$0.00
Program Income Received		\$0.00	\$0.00
Total Funds Expended		\$0.00	\$41,241.41
Glades County		\$0.00	\$41,241.41
Match Contributed		\$0.00	\$0.00

Temporary relocation assistance to disaster victims whose homes are being repaired or replaced.

Location Description:

Glades County - countywide housing project

Activity Progress Narrative:

The project has been completed.

Accomplishments Performance Measures

	This Report Period	Cumulative Actual Total / Expected
	Total	Total
# of Housing Units	0	8/0

Beneficiaries Performance Measures

	This Report Period			Cumulative Actual Total / Expected			
	Low	Mod	Total	Low	Mod	Total Lo	ow/Mod%
# of Households	0	0	0	8/8	0/0	8/8	100.00



Other Funding Sources Budgeted - Detail

No Other Match Funding Sources Found

Other Funding Sources

No Other Funding Sources Found Total Other Funding Sources



Grantee Activity Number:	GC-12		
Activity Title:	GC-12		
Activitiy Category:		Activity Status:	
Construction of new replacement housing		Completed	
Project Number:		Project Title:	
101		Method of Distribution Housing	
Projected Start Date:		Projected End Date:	
02/08/2007		12/06/2010	
Benefit Type:		Completed Activity Actual	End Date:
Direct (HouseHold)		09/02/2009	
National Objective:		Responsible Organization:	
Low/Mod		Glades County	
Overall		Jul 1 thru Sep 30, 2012	To Date
Total Projected Budget from All Sources		N/A	\$1,266,437.84
Total Budget		\$0.00	\$1,266,437.84
Total Obligated		\$0.00	\$1,266,437.84
Total Funds Drawdown		\$0.00	\$1,266,437.84
Program Funds Drawdown		\$0.00	\$1,266,437.84
Program Income Drawdown		\$0.00	\$0.00
Program Income Received		\$0.00	\$0.00
Total Funds Expended		\$0.00	\$1,266,437.84
Glades County		\$0.00	\$1,266,437.84
Match Contributed		\$0.00	\$0.00

New replacement housing for victims of hurricane.

STATUS UPDATE - This grant was closed out two years ago. When the County was awarded the contract, they indicated that they would be able to replace 11 housing units. However, they were able to replace 27. The replacements were probably mobile homes. The Grant Manager will contact the County for clarification.

Location Description:

Glades County - multiple housing sites

Activity Progress Narrative:

The project has been completed.

	This Report Period	Cumulative Actual Total / Expected
	Total	Total
# of Housing Units	0	27/11
# of Singlefamily Units	0	27/11





	This Report Period			Cumula	Cumulative Actual Total / Expected		
	Low	Mod	Total	Low	Mod	Total L	.ow/Mod%
# of Households	0	0	0	27/3	0/8	27/11	100.00
# Owner Households	0	0	0	27/3	0/8	27/11	100.00

Activity Locations

No Activity Locations found.

Other Funding Sources Budgeted - Detail

No Other Match Funding Sources Found

Other Funding Sources

No Other Funding Sources Found Total Other Funding Sources



Grantee Activity Number:	GC-14A		
Activity Title:	GC-14A		
Activitiy Category:		Activity Status:	
Rehabilitation/reconstruction of residential s	tructures	Completed	
Project Number:		Project Title:	
101		Method of Distribution Housing	
Projected Start Date:		Projected End Date:	
02/08/2007		12/06/2010	
Benefit Type:		Completed Activity Actual	End Date:
Direct (HouseHold)		09/02/2009	
National Objective:		Responsible Organization:	:
Low/Mod		Glades County	
Overall		Jul 1 thru Sep 30, 2012	To Date
Total Projected Budget from All Sources		N/A	\$7,677.00
Total Budget		\$0.00	\$7,677.00
Total Obligated		\$0.00	\$7,677.00
Total Funds Drawdown		\$0.00	\$7,677.00
Program Funds Drawdown		\$0.00	\$7,677.00
Program Income Drawdown		\$0.00	\$0.00
Program Income Received		\$0.00	\$0.00
Total Funds Expended		\$0.00	\$7,677.00
Glades County		\$0.00	\$7,677.00
Match Contributed		\$0.00	\$0.00

Single-family residential rehab.

STATUS UPDATE - This grant was closed out two years ago. The County was unable to rehab any units. All units that they planned to address had to be replaced. Funds drawn were for initial activities relating to qualification of households to be assisted. This data was provided in earlier QPRs.

Location Description:

Glades County - countywide housing project

Activity Progress Narrative:

The project has been completed.

	This Report Period	Cumulative Actual Total / Expected
	Total	Total
# of Housing Units	0	0/0



	This	This Report Period		Cumulative Actual Total / Expected			
	Low	Mod	Total	Low	Mod	Total Low/I	Mod%
# of Households	0	0	0	0/0	0/0	0/0	0

Activity Locations

No Activity Locations found.

Other Funding Sources Budgeted - Detail

No Other Match Funding Sources Found

Other Funding Sources

No Other Funding Sources Found Total Other Funding Sources



Grantee Activity Number:	GC-21A		
Activity Title:	GC-21A		
Activity fille.	00-217		
Activitiy Category:		Activity Status:	
Administration		Completed	
Project Number:		Project Title:	
099		Administrative Costs	
Projected Start Date:		Projected End Date:	
02/08/2007		12/06/2010	
Benefit Type:		Completed Activity Actual E	End Date:
()		09/02/2009	
National Objective:		Responsible Organization:	
N/A		Glades County	
Overall		Jul 1 thru Sep 30, 2012	To Date
Total Projected Budget from All Sources		N/A	\$3,582.41
Total Budget		\$0.00	\$3,582.41
Total Obligated		\$0.00	\$3,582.41
Total Funds Drawdown		\$0.00	\$3,582.41
Program Funds Drawdown		\$0.00	\$3,582.41
Program Income Drawdown		\$0.00	\$0.00
Program Income Received		\$0.00	\$0.00
Total Funds Expended		\$0.00	\$3,582.41
Glades County		\$0.00	\$3,582.41
Match Contributed		\$0.00	\$0.00

Administrative costs associated with residential rehab and relocation project.

Location Description:

Glades County - associated with countywide housing activities

Activity Progress Narrative:

This project has been completed.

Accomplishments Performance Measures

No Accomplishments Performance Measures found.

Beneficiaries Performance Measures

No Beneficiaries Performance Measures found.



Activity Locations					
Address	City	County	State	Zip	Status / Accept
			Florida	-	Not Validated / N
Other Funding Sources Budge No Other Match Funding Sources					
Other Funding Sources					Amount
No Other Funding Sources Found					
Total Other Funding Sources					



Activity Title:	HC-01		
ctivitiy Category:		Activity Status:	
quisition, construction,reconstruction of pu	ublic facilities	Completed	
oject Number:		Project Title:	
2		Method of Distribution Non-Hou	sing
ojected Start Date:		Projected End Date:	
/23/2007		06/21/2011	
enefit Type: ea()		Completed Activity Actual 07/02/2012	End Date:
ational Objective:		Responsible Organization:	1
gent Need		Hendry County	
verall		Jul 1 thru Sep 30, 2012	To Date
tal Projected Budget from All Sources		N/A	\$2,815.40
otal Budget		\$0.00	\$2,815.40
tal Obligated		\$0.00	\$2,815.40
otal Funds Drawdown		\$0.00	\$2,815.40
Program Funds Drawdown		\$0.00	\$2,815.40
Program Income Drawdown		\$0.00	\$0.00
ogram Income Received		\$0.00	\$0.00
tal Funds Expended		\$0.00	\$2,815.40
Hendry County		\$0.00	\$2,815.40
atch Contributed		\$0.00	\$0.00

Acquisition associated with improvements to the Emergency Operations Center that serves the entire county.

Location Description:

Hendry County - Emergency Operations Center (that serves entire county)

Activity Progress Narrative:

Activity has been completed.

-	This Report Period	Cumulative Actual Total / Expected
	Total	Total
# of Properties	0	1/1



No Beneficiaries Performance Measures found.

Activity Locations					
Address	City	County	State	Zip	Status / Accept
			Florida	-	Not Validated / N
Other Funding Sources Bud No Other Match Funding Source	•				
Other Funding Sources					Amount
No Other Funding Sources Found					
Total Other Funding Sources					



Grantee Activity Number: Activity Title:	HC-03 HC-03		
Activitiy Category: Rehabilitation/reconstruction of public facilities Project Number: 102 Projected Start Date: 02/23/2007	Ci P M P	ctivity Status: ompleted roject Title: lethod of Distribution Non-Housing rojected End Date: 6/21/2011	9
Benefit Type: Area()		ompleted Activity Actual En 7/02/2012	d Date:
National Objective: Urgent Need		esponsible Organization: endry County	
Overall Total Projected Budget from All Sources Total Budget Total Obligated Total Funds Drawdown Program Funds Drawdown Program Income Drawdown Program Income Received Total Funds Expended Hendry County	N \$(\$(\$(\$(\$(\$(\$(\$(\$(\$(\$(ul 1 thru Sep 30, 2012 //A 0.00 0.00 0.00 0.00 0.00 0.00 0.00	To Date \$3,021,746.55 \$3,021,746.55 \$3,021,746.55 \$3,021,746.55 \$3,021,746.55 \$0.00 \$0.00 \$3,021,746.55 \$3,021,746.55
Match Contributed	\$0	0.00	\$0.00

Public facility improvements (emergency operations center), including rehab and hardening.

• this activity includes engineering costs associated with the project.

Location Description:

Hendry County - Emergency Operations Center

Activity Progress Narrative:

The project has been completed.

	This Report Period	Cumulative Actual Total / Expected
	Total	Total
# of Public Facilities	0	1/1
# of Linear miles of Public	0	0/0



No Beneficiaries Performance Measures found.

Activity Locations					
Address	City	County	State	Zip	Status / Accept
			Florida	-	Not Validated / N
Other Funding Sources Budg No Other Match Funding Source					
Other Funding Sources					Amount
No Other Funding Sources Found					
Total Other Funding Sources					

Community Development Systems Disaster Recovery Grant Reporting System (DRGR)



Grantee Activity Number:	HC-04A		
Activity Title:	HC-04A		
Activitiy Category:		Activity Status:	
Clearance and Demolition		Completed	
Project Number:		Project Title:	
101		Method of Distribution Housing	
Projected Start Date:		Projected End Date:	
02/23/2007		06/21/2011	
Benefit Type:	Completed Activity Actual End Date:		
Direct (HouseHold)	07/05/2012		
National Objective:		Responsible Organization:	
Slums and Blight		Hendry County	
Overall		Jul 1 thru Sep 30, 2012	To Date
Total Projected Budget from All Sources		N/A	\$14,530.00
Total Budget		\$0.00	\$14,530.00
Total Obligated		\$0.00	\$14,530.00
Total Funds Drawdown		\$0.00	\$14,530.00
Program Funds Drawdown		\$0.00	\$14,530.00
Program Income Drawdown		\$0.00	\$0.00
Program Income Received		\$0.00	\$0.00
Total Funds Expended		\$0.00	\$14,530.00
Hendry County		\$0.00	\$14,530.00
Match Contributed		\$0.00	\$0.00

Demolition and clearance of housing units destroyed by hurricane.

Location Description:

Hendry County - countywide housing project (multiple sites) >SA 01

Activity Progress Narrative:

The project has been completed.

# of Properties	This Report Period Total -2	Cumulative Actual Total / Expected Total 0/0
	This Report Period Total	Cumulative Actual Total / Expected Total
# of Housing Units	5	5/0



	This Report Period			Cumulative	Actual Total / E	xpected	
	Low	Mod	Total	Low	Mod	Total Low/	/lod%
# of Households	0	0	0	0/0	0/0	0/0	0

Activity Locations

No Activity Locations found.

Other Funding Sources Budgeted - Detail

No Other Match Funding Sources Found

Other Funding Sources

No Other Funding Sources Found Total Other Funding Sources



Grantee Activity Number:	HC-08		
Activity Title:	HC-08		
A officiety Cotogony		Activity Statuce	
Activitiy Category:		Activity Status:	
Relocation payments and assistance		Completed	
Project Number:		Project Title:	
101		Method of Distribution Housing	
Projected Start Date:		Projected End Date:	
02/23/2007		06/21/2011	
Benefit Type:		Completed Activity Actual	End Date:
Direct (HouseHold)		07/05/2012	
National Objective:		Responsible Organization:	:
Low/Mod		Hendry County	
Overall		Jul 1 thru Sep 30, 2012	To Date
Total Projected Budget from All Sources		N/A	\$46,071.14
Total Budget		\$0.00	\$46,071.14
Total Obligated		\$0.00	\$46,071.14
Total Funds Drawdown		\$0.00	\$46,071.14
Program Funds Drawdown		\$0.00	\$46,071.14
Program Income Drawdown		\$0.00	\$0.00
Program Income Received		\$0.00	\$0.00
Total Funds Expended		\$0.00	\$46,071.14
Hendry County		\$0.00	\$46,071.14
Match Contributed		\$0.00	\$0.00

Temporary relocation for victims of hurricane.

Location Description:

Hendry County - countywide housing project >SA 1

Activity Progress Narrative:

The project has been completed.

Accomplishments Performance Measures

	This Report Period	Cumulative Actual Total / Expected
	Total	Total
# of Housing Units	0	0/0

Beneficiaries Performance Measures

	This Report Period			Cumulative Actual Total / Expected		
Low	I	Mod	Total	Low	Mod	Total Low/Mod%



# of Households	8	15	23	8/14	15/0	23/14	100.00
# Owner Households	8	15	23	8/14	15/0	23/14	100.00

Activity Locations

No Activity Locations found.

Other Funding Sources Budgeted - Detail

No Other Match Funding Sources Found

Other Funding Sources

No Other Funding Sources Found Total Other Funding Sources





Grantee Activity Number:	HC-12		
Activity Title:	HC-12		
		A ativity Otation	
Activitiy Category:		Activity Status:	
Construction of new replacement housing		Completed	
Project Number:		Project Title:	
01		Method of Distribution Housing	
Projected Start Date:		Projected End Date:	
02/23/2007		06/21/2011	
Benefit Type:		Completed Activity Actual	End Date:
Direct (HouseHold)		07/05/2012	
National Objective:		Responsible Organization:	
.ow/Mod		Hendry County	
Overall		Jul 1 thru Sep 30, 2012	To Date
Total Projected Budget from All Sources		N/A	\$3,693,943.1
Fotal Budget		\$0.00	\$3,693,943.1 <i>°</i>
Fotal Obligated		\$0.00	\$3,693,943.1 ⁻
Fotal Funds Drawdown		\$0.00	\$3,693,943.1 ⁻
Program Funds Drawdown		\$0.00	\$3,693,943.1
Program Income Drawdown		\$0.00	\$0.00
Program Income Received		\$0.00	\$0.00
Total Funds Expended		\$0.00	\$3,693,943.11
Hendry County		\$0.00	\$3,693,943.11
Match Contributed		\$0.00	\$0.00

Replacement housing for victims of hurricane.

Location Description:

Hendry County - countywide housing project - replacement housing on multiple sites >SA 1 $\,$

Activity Progress Narrative:

The project has been completed.

	This Report Period	Cumulative Actual Total / Expected
	Total	Total
# of Housing Units	0	42/42
# of Singlefamily Units	0	42/42



	This Report Period			Cumulative Actual Total / Expected			
	Low	Mod	Total	Low	Mod	Total Low/Mod%	
# of Households	0	0	0	40/42	0/0	42/42	95.24

Activity Locations

No Activity Locations found.

Other Funding Sources Budgeted - Detail

No Other Match Funding Sources Found

Other Funding Sources

No Other Funding Sources Found Total Other Funding Sources



Grantee Activity Number:	HC-21A		
Activity Title:	HC-21A		
Activitiy Category:		Activity Status:	
Administration		Under Way	
Project Number:		Project Title:	
099		Administrative Costs	
Projected Start Date:		Projected End Date:	
02/23/2007		06/21/2011	
Benefit Type:	Completed Activity Actual End Date:		
()		07/02/2012	
National Objective:		Responsible Organization:	
N/A		Hendry County	
Overall		Jul 1 thru Sep 30, 2012	To Date
Total Projected Budget from All Sources		N/A	\$10,983.00
Total Budget		\$0.00	\$10,983.00
Total Obligated		\$0.00	\$10,983.00
Total Funds Drawdown		\$0.00	\$10,983.00
Program Funds Drawdown		\$0.00	\$10,983.00
Program Income Drawdown		\$0.00	\$0.00
Program Income Received		\$0.00	\$0.00
Total Funds Expended		\$0.00	\$10,983.00
Hendry County		\$0.00	\$10,983.00
Match Contributed		\$0.00	\$0.00

Administrative costs associated with disaster recovery public facilities improvement (emergency operations center,etc.) and countywide housing activities.

Location Description:

Hendry County

Activity Progress Narrative:

The project has been completed.

Accomplishments Performance Measures

No Accomplishments Performance Measures found.

Beneficiaries Performance Measures

No Beneficiaries Performance Measures found.



Activity Locations					
Address	City	County	State	Zip	Status / Accept
			Florida	-	Not Validated / N
Other Funding Sources Budge No Other Match Funding Sources					
Other Funding Sources					Amount
No Other Funding Sources Found					
Total Other Funding Sources					



Grantee Activity Number:	KW-14A		
Activity Title:	KW-14A		
Activitiy Category:		Activity Status:	
Rehabilitation/reconstruction of residential s	tructures	Completed	
Project Number:		Project Title:	
101		Method of Distribution Housing	
Projected Start Date:		Projected End Date:	
02/16/2007		02/15/2010	
			End Data
Benefit Type: Direct(HouseHold)		Completed Activity Actual	End Date:
		02/15/2010	
National Objective:		Responsible Organization:	
Low/Mod		Key West	
Overall		Jul 1 thru Sep 30, 2012	To Date
Total Projected Budget from All Sources	i	N/A	\$1,533,518.00
Total Budget		\$0.00	\$1,533,518.00
Total Obligated		\$0.00	\$1,533,518.00
Total Funds Drawdown		\$0.00	\$1,533,518.00
Program Funds Drawdown		\$0.00	\$1,533,518.00
Program Income Drawdown		\$0.00	\$0.00
Program Income Received		\$0.00	\$0.00
Total Funds Expended		\$0.00	\$1,533,518.00
Key West		\$0.00	\$1,533,518.00
Match Contributed		\$0.00	\$0.00

Rehab - Single Family Units

Location Description:

Monroe County - countywide housing project - multiple sites

Activity Progress Narrative:

The project has been completed.

Accomplishments Performance Measures

	This Report Period	Cumulative Actual Total / Expected
	Total	Total
# of Housing Units	0	19/19
# of Singlefamily Units	0	19/19

Beneficiaries Performance Measures

	This Report Period			Cumulative Actua	al Total / Expect	ed
Lov	w N	/lod	Total	Low	Mod	Total Low/Mod%



# of Households	0	0	0	14/15	4/4	19/19	94.74
# Owner Households	0	0	0	14/15	4/4	19/19	94.74

Activity Locations

No Activity Locations found.

Other Funding Sources Budgeted - Detail

No Other Match Funding Sources Found

Other Funding Sources

No Other Funding Sources Found Total Other Funding Sources





Grantee Activity Number:	KW-14B		
Activity Title:	KW-14B		
Activitiy Category:		Activity Status:	
Affordable Rental Housing (KRW and Ike Grant	s Only)	Completed	
Project Number:		Project Title:	
101		Method of Distribution Housing	
Projected Start Date:		Projected End Date:	
02/16/2007		02/15/2010	
Benefit Type:		Completed Activity Actual	End Date:
Direct (HouseHold)		02/15/2010	
National Objective:		Responsible Organization:	
Low/Mod		Key West	
Overall		Jul 1 thru Sep 30, 2012	To Date
Total Projected Budget from All Sources		N/A	\$5,298,753.91
Total Budget		\$0.00	\$5,298,753.91
Total Obligated		\$0.00	\$5,298,753.91
Total Funds Drawdown		\$0.00	\$5,298,753.91
Program Funds Drawdown		\$0.00	\$5,298,753.91
Program Income Drawdown		\$0.00	\$0.00
Program Income Received		\$0.00	\$0.00
Total Funds Expended		\$0.00	\$5,298,753.91
Key West		\$0.00	\$5,298,753.91
Match Contributed		\$0.00	\$0.00

Multi-Family housing rehab.

STATUS UPDATE - The grant with Key West was closed out on 8/15/10. They reported in the closeout document that they rehabed 404 multifamily units (which given the budget would average out to about \$13,116 per unit) that benefited 404 households. The grant manager assigned to this grant approved the closeout without any changes.

Location Description:

Monroe County - countywide housing project - multiple sites

Activity Progress Narrative:

The project has been completed.

Accomplishments Performance Measures

	This Report Period	Cumulative Actual Total / Expected
	Total	Total
# of Housing Units	0	404/125
# of Multifamily Units	0	404/125



77



	Th	This Report Period			Cumulative Actual Total / Expected		
	Low	Mod	Total	Low	Mod	Total Lo	ow/Mod%
# of Households	0	0	0	351/125	53/0	404/125	100.00
# Renter Households	0	0	0	351/125	53/0	404/125	100.00

Activity Locations

No Activity Locations found.

Other Funding Sources Budgeted - Detail No Other Match Funding Sources Found

Other Funding Sources

No Other Funding Sources Found Total Other Funding Sources



Grantee Activity Number: KW-21A KW-21A Activity Title: Activitiy Category: Activity Status: Administration Completed **Project Number: Project Title:** 099 Administrative Costs **Projected Start Date: Projected End Date:** 02/16/2007 02/15/2010 **Completed Activity Actual End Date: Benefit Type:** () 02/15/2010 National Objective: **Responsible Organization:** N/A Key West **Overall** Jul 1 thru Sep 30, 2012 **To Date Total Projected Budget from All Sources** \$225,945.00 N/A **Total Budget** \$0.00 \$225,945.00 **Total Obligated** \$0.00 \$225,945.00 **Total Funds Drawdown** \$0.00 \$225,945.00 **Program Funds Drawdown** \$0.00 \$225,945.00 **Program Income Drawdown** \$0.00 \$0.00 **Program Income Received** \$0.00 \$0.00 **Total Funds Expended** \$0.00 \$225,945.00 \$0.00 \$225,945.00 Key West

\$0.00

Activity Description:

Match Contributed

Administration costs associated with disaster recovery housing activities.

Location Description:

Monroe County

Activity Progress Narrative:

The project has been completed.

Accomplishments Performance Measures

No Accomplishments Performance Measures found.

Beneficiaries Performance Measures

No Beneficiaries Performance Measures found.

\$0.00



Activity Locations					
Address	City	County	State	Zip	Status / Accept
			Florida	-	Not Validated / N
Other Funding Sources Budge No Other Match Funding Sources					
Other Funding Sources					Amount
No Other Funding Sources Found					
Total Other Funding Sources					



Grantee Activity Number: KW-21B KW-21B Activity Title: Activitiy Category: Activity Status: Planning Completed **Project Number: Project Title:** 102 Method of Distribution Non-Housing **Projected Start Date: Projected End Date:** 02/16/2007 02/15/2010 **Completed Activity Actual End Date: Benefit Type:** () 02/15/2010 National Objective: **Responsible Organization:** N/A Key West **Overall** Jul 1 thru Sep 30, 2012 **To Date Total Projected Budget from All Sources** \$433,413.90 N/A **Total Budget** \$0.00 \$433,413.90 **Total Obligated** \$0.00 \$433,413.90 **Total Funds Drawdown** \$0.00 \$433,413.90 **Program Funds Drawdown** \$0.00 \$433,413.90 **Program Income Drawdown** \$0.00 \$0.00 **Program Income Received** \$0.00 \$0.00 **Total Funds Expended** \$0.00 \$433,413.90 \$0.00 \$433,413.90 Key West **Match Contributed** \$0.00 \$0.00

Activity Description:

Engineering and architectural designs related to single and multi-family residential rehab.

Location Description:

Monroe County

Activity Progress Narrative:

The project has been completed.

Accomplishments Performance Measures

No Accomplishments Performance Measures found.

Beneficiaries Performance Measures

No Beneficiaries Performance Measures found.



Activity Locations					
Address	City	County	State	Zip	Status / Accept
			Florida	-	Not Validated / N
Other Funding Sources Budge No Other Match Funding Sources					
Other Funding Sources					Amount
No Other Funding Sources Found					
Total Other Funding Sources					



Grantee Activity Number:	KW2 01		
Activity Title:	KW2 01		
Activitiy Category:		Activity Status:	
Acquisition - buyout of residential properties		Completed	
Project Number:		Project Title:	
101		Method of Distribution Housing	
Projected Start Date:		Projected End Date:	
06/06/2011		06/05/2013	
Benefit Type: Direct(HouseHold)		Completed Activity Actual	End Date:
National Objective:		Responsible Organization:	:
Jrgent Need		Key West	
Overall		Jul 1 thru Sep 30, 2012	To Date
Total Projected Budget from All Sources		N/A	\$1,166,132.00
Total Budget		\$0.00	\$1,166,132.00
Total Obligated		\$0.00	\$1,166,132.00
Total Funds Drawdown		\$0.00	\$1,166,132.00
Program Funds Drawdown		\$0.00	\$1,166,132.00
Program Income Drawdown		\$0.00	\$0.00
Program Income Received		\$0.00	\$0.00
Total Funds Expended		\$0.00	\$1,166,132.00
Key West		\$0.00	\$1,166,132.00
Match Contributed		\$0.00	\$0.00

Acquisition of single family units.

Location Description:

City of Key West

Activity Progress Narrative:

Acquisition of properties complete.

# of Dronowing	This Report Period Total	Cumulative Actual Total / Expected Total
# of Properties	-8 This Report Period	0/0 Cumulative Actual Total / Expected
	Total	Total
# of Housing Units	31	31/31
# of Multifamily Units	31	31/31



No Beneficiaries Performance Measures found.

Activity Locations

No Activity Locations found.

Other Funding Sources Budgeted - Detail

No Other Match Funding Sources Found

Other Funding Sources No Other Funding Sources Found Total Other Funding Sources



Grantee Activity Number: KW2 14A KW2 14A Activity Title: Activitiy Category: **Activity Status:** Rehabilitation/reconstruction of residential structures Under Way **Project Number: Project Title:** 101 Method of Distribution Housing **Projected End Date: Projected Start Date:** 06/06/2011 06/05/2013 **Completed Activity Actual End Date: Benefit Type:** Direct (HouseHold) National Objective: **Responsible Organization:** Low/Mod Key West Overall Jul 1 thru Sep 30, 2012 **To Date Total Projected Budget from All Sources** \$2,034,973.00 N/A **Total Budget** \$0.00 \$2,034,973.00 **Total Obligated** \$0.00 \$2,034,973.00 **Total Funds Drawdown** \$0.00 \$79,930.00 **Program Funds Drawdown** \$0.00 \$79,930.00 **Program Income Drawdown** \$0.00 \$0.00 **Program Income Received** \$0.00 \$0.00 **Total Funds Expended** \$0.00 \$79,930.00 \$0.00 \$79,930.00 Key West

Activity Description:

Match Contributed

Sewer connections for LMI individuals.

Location Description:

City of Key West

Activity Progress Narrative:

Receiving and processing single-family applications. Conducting site inspections to determine scope of work. Conducting income verification to determine applicant eligibility.

\$0.00

Accomplishments Performance Measures

No Accomplishments Performance Measures found.

Beneficiaries Performance Measures

No Beneficiaries Performance Measures found.

\$0.00



Other Funding Sources Budgeted - Detail

No Other Match Funding Sources Found

Other Funding Sources

No Other Funding Sources Found Total Other Funding Sources



Grantee Activity Number:	KW2 14B		
Activity Title:	KW2 14B		
Activitiy Category:		Activity Status:	
Affordable Rental Housing (KRW and Ike Gra	nts Only)	Under Way	
Project Number:		Project Title:	
101		Method of Distribution Housing	
Projected Start Date:		Projected End Date:	
06/06/2011		06/05/2013	
Benefit Type: Direct(HouseHold)		Completed Activity Actual	End Date:
National Objective:		Responsible Organization:	
Low/Mod		Key West	
Overall		Jul 1 thru Sep 30, 2012	To Date
Total Projected Budget from All Sources		N/A	\$1,450,502.00
Total Budget		\$0.00	\$1,450,502.00
Total Obligated		\$0.00	\$1,450,502.00
Total Funds Drawdown		\$0.00	\$422,687.71
Program Funds Drawdown		\$0.00	\$422,687.71
Program Income Drawdown		\$0.00	\$0.00
Program Income Received		\$0.00	\$0.00
Total Funds Expended		\$0.00	\$422,687.71
Key West		\$0.00	\$422,687.71
Match Contributed		\$0.00	\$0.00

Sewer connections for multi-family affordable rental housing.

Location Description:

City of Key West

Activity Progress Narrative:

Receiving and processing applications. Conducting site inspections to determine scope of work.

	This Report Period	Cumulative Actual Total / Expected
	Total	Total
# of Housing Units	0	0/111
# of Multifamily Units	0	0/111



No Beneficiaries Performance Measures found.

Activity Locations

No Activity Locations found.

Other Funding Sources Budgeted - Detail

No Other Match Funding Sources Found

Other Funding Sources No Other Funding Sources Found Total Other Funding Sources



Grantee Activity Number: KW2 21A KW2 21A Activity Title: Activitiy Category: Activity Status: Administration Under Way **Project Number: Project Title:** 099 Administrative Costs **Projected Start Date: Projected End Date:** 06/06/2011 06/06/2013 **Completed Activity Actual End Date: Benefit Type:** () National Objective: **Responsible Organization:** N/A Key West **Overall** Jul 1 thru Sep 30, 2012 To Date **Total Projected Budget from All Sources** \$143,864.00 N/A **Total Budget** \$0.00 \$143,864.00 **Total Obligated** \$0.00 \$143,864.00 **Total Funds Drawdown** \$0.00 \$32,880.00 **Program Funds Drawdown** \$0.00 \$32,880.00 **Program Income Drawdown** \$0.00 \$0.00 **Program Income Received** \$0.00 \$0.00 **Total Funds Expended** \$0.00 \$32,880.00 \$0.00 \$32,880.00 Key West

\$0.00

Match Contributed

Activity Description:

Administrative activities related to a disaster recovery grant.

Location Description:

City of Key West

Activity Progress Narrative:

Administration, planning and management activities related to disaster recovery grant are underway.

Accomplishments Performance Measures

No Accomplishments Performance Measures found.

Beneficiaries Performance Measures

No Beneficiaries Performance Measures found.

\$0.00



Activity Locations					
Address	City	County	State	Zip	Status / Accept
			Florida	-	Not Validated / N
Other Funding Sources Budge No Other Match Funding Sources					
Other Funding Sources					Amount
No Other Funding Sources Found					
Total Other Funding Sources					



Grantee Activity Number:	LC-12		
Activity Title:	LC-12		
Activitiy Category:		Activity Status:	
Construction of new replacement housing		Completed	
Project Number:		Project Title:	
101		Method of Distribution Housing	
Projected Start Date:		Projected End Date:	
)4/17/2007		03/18/2010	
		Completed Activity Actual	End Date:
Benefit Type: Direct(HouseHold)			
National Objective: Low/Mod		Responsible Organization:	
LOW/IMIOD		Lee County	
Overall		Jul 1 thru Sep 30, 2012	To Date
Total Projected Budget from All Sources		N/A	\$1,236,083.08
Total Budget		\$0.00	\$1,236,083.08
Total Obligated		\$0.00	\$1,236,083.08
Total Funds Drawdown		\$0.00	\$1,236,083.08
Program Funds Drawdown		\$0.00	\$1,236,083.08
Program Income Drawdown		\$0.00	\$0.00
Program Income Received		\$0.00	\$0.00
Total Funds Expended		\$0.00	\$1,236,083.08
Lee County		\$0.00	\$1,236,083.08
Match Contributed		\$0.00	\$0.00

New replacement housing for victims of hurricane.

Location Description:

Lee County - countywide housing project - multiple sites

Activity Progress Narrative:

The project has been completed.

Accomplishments Performance Measures

	This Report Period	Cumulative Actual Total / Expected
	Total	Total
# of Housing Units	0	9/9
# of Singlefamily Units	0	9/9

Beneficiaries Performance Measures

	This Report Period			Cumulative Actual Total / Expected		
Lo	w N	/lod	Total	Low	Mod	Total Low/Mod%



# of Households	0	0	0	6/6	3/3	9/9	100.00
# Owner Households	0	0	0	6/6	3/3	9/9	100.00

Activity Locations

No Activity Locations found.

Other Funding Sources Budgeted - Detail

No Other Match Funding Sources Found

Other Funding Sources

No Other Funding Sources Found Total Other Funding Sources





Grantee Activity Number: Activity Title:	LC-14A		
Activitiy Category:		Activity Status:	
Rehabilitation/reconstruction of residential str	ructures	Completed	
Project Number:		Project Title:	
01		Method of Distribution Housing	
rojected Start Date:		Projected End Date:	
4/17/2007		03/18/2010	
Benefit Type:		Completed Activity Actual	End Date:
Direct (HouseHold)		03/18/2010	
lational Objective:		Responsible Organization:	
ow/Mod		Lee County	
verall		Jul 1 thru Sep 30, 2012	To Date
otal Projected Budget from All Sources		N/A	\$500.00
otal Budget		\$0.00	\$500.00
otal Obligated		\$0.00	\$500.00
otal Funds Drawdown		\$0.00	\$500.00
Program Funds Drawdown		\$0.00	\$500.00
Program Income Drawdown		\$0.00	\$0.00
rogram Income Received		\$0.00	\$0.00
otal Funds Expended		\$0.00	\$500.00
Lee County		\$0.00	\$500.00
atch Contributed		\$0.00	\$0.00

Housing rehabilitation.

Location Description:

Lee County

Activity Progress Narrative:

NOTE TO HUD: PERFORMANCE MEASURES STATE # OF PROPERTIES 26 - THIS NEEDS TO BE DELETED BUT CANNOT BE DUE TO NO FIELD BEING PROVIDED IN QPR. The project has been completed.

	This Report Period	Cumulative Actual Total / Expected
	Total	Total
# of Properties	0	26/0
	This Report Period	Cumulative Actual Total / Expected
	Total	Total
# of Housing Units	0	1/1



of Singlefamily Units

0

1/1

Beneficiaries Performance Measures

	This	This Report Period			Cumulative Actual Total / Expected		
	Low	Mod	Total	Low	Mod	Total Lov	v/Mod%
# of Households	0	0	0	1/1	0/0	1/1	100.00

Activity Locations

No Activity Locations found.

Other Funding Sources Budgeted - Detail

No Other Match Funding Sources Found

Other Funding Sources

No Other Funding Sources Found Total Other Funding Sources





Grantee Activity Number:	LC-21A		
Activity Title:	LC-21A		
Activitiy Category:		Activity Status:	
Administration		Completed	
		Project Title:	
Project Number:		•	
099		Administrative Costs	
Projected Start Date:		Projected End Date:	
04/17/2007		03/18/2010	
Benefit Type:		Completed Activity Actual E	nd Date:
()		03/18/2010	
National Objective:		Responsible Organization:	
N/A		Lee County	
Overall		Jul 1 thru Sep 30, 2012	To Date
Total Projected Budget from All Sources		N/A	\$22,550.34
Total Budget		\$0.00	\$22,550.34
Total Obligated		\$0.00	\$22,550.34
Total Funds Drawdown		\$0.00	\$22,550.34
Program Funds Drawdown		\$0.00	\$22,550.34
Program Income Drawdown		\$0.00	\$0.00
Program Income Received		\$0.00	\$0.00
Total Funds Expended		\$0.00	\$22,550.34
Lee County		\$0.00	\$22,550.34
Match Contributed		\$0.00	\$0.00

Administrative costs associated with residential rehabilitation project.

Location Description:

Lee County

Activity Progress Narrative:

The project has been completed.

Accomplishments Performance Measures

No Accomplishments Performance Measures found.

Beneficiaries Performance Measures

No Beneficiaries Performance Measures found.



Activity Locations					
Address	City	County	State	Zip	Status / Accept
			Florida	-	Not Validated / N
Other Funding Sources Budgete No Other Match Funding Sources F					
Other Funding Sources					Amount
No Other Funding Sources Found					
Total Other Funding Sources					



Grantee Activity Number:	MC-03		
Activity Title:	MC-03		
Activitiy Category:		Activity Status:	
Rehabilitation/reconstruction of public facilities		Completed	
Project Number:		Project Title:	
102		Method of Distribution Non-Hou	sing
Projected Start Date:		Projected End Date:	
04/17/2007		01/15/2012	
Benefit Type:		Completed Activity Actual End Date:	
Area()		06/12/2012	
National Objective:		Responsible Organization:	
Low/Mod		Martin County	
Overall		Jul 1 thru Sep 30, 2012	To Date
Total Projected Budget from All Sources		N/A	\$1,089,261.09
Total Budget		\$0.00	\$1,089,261.09
Total Obligated		\$0.00	\$1,089,261.09
Total Funds Drawdown		\$0.00	\$1,089,261.09
Program Funds Drawdown		\$0.00	\$1,089,261.09
Program Income Drawdown		\$0.00	\$0.00
Program Income Received		\$0.00	\$0.00
Total Funds Expended		\$0.00	\$1,089,261.11
Martin County		\$0.00	\$1,089,261.11
Match Contributed		\$0.00	\$0.00

Installation of permanently affixed generators and a Sewer/Drainage project

Location Description:

Martin County ->SA02 - Public Buildings - School Generator - Port Salerno Elementary School SA 3, 4, 5 - Golden Gate: Sewer & Drainage - Bonita; Golden Gate: Sewer & Drainage - Clayton; Golden Gate: Sewer & Drainage - Delmar

Activity Progress Narrative:

The project has been completed.

	This Report Period	Cumulative Actual Total / Expected
	Total	Total
# of Public Facilities	0	6/5



No Beneficiaries Performance Measures found.

Activity Locations

No Activity Locations found.

Other Funding Sources Budgeted - Detail

No Other Match Funding Sources Found

Other Funding Sources No Other Funding Sources Found Total Other Funding Sources



Grantee Activity Number:	MC-12		
Activity Title:	MC-12		
Activitiy Category:		Activity Status:	
Construction of new replacement housing		Under Way	
Project Number:		Project Title:	
101		Method of Distribution Housing	
Projected Start Date:		Projected End Date:	
04/14/2007		01/15/2012	
Benefit Type:		Completed Activity Actual End Date:	
Direct (HouseHold)		06/12/2012	
National Objective:		Responsible Organization:	
Low/Mod		Martin County	
Overall		Jul 1 thru Sep 30, 2012	To Date
Total Projected Budget from All Sources		N/A	\$440,631.38
Total Budget		\$0.00	\$440,631.38
Total Obligated		\$0.00	\$461,387.92
Total Funds Drawdown		\$0.00	\$440,631.38
Program Funds Drawdown		\$0.00	\$440,631.38
Program Income Drawdown		\$0.00	\$0.00
Program Income Received		\$0.00	\$0.00
Total Funds Expended		\$0.00	\$440,631.38
Martin County		\$0.00	\$440,631.38
Match Contributed		\$0.00	\$0.00

Replacement housing for victims of hurricane.

Location Description:

Martin County - multiple sites throughout unincorporated areas.

Activity Progress Narrative:

The project has been completed.

Accomplishments Performance Measures

	This Report Period	Cumulative Actual Total / Expected
	Total	Total
# of Housing Units	0	6/6
# of Singlefamily Units	0	6/6

Beneficiaries Performance Measures

	This Report Period			Cumulative Actual Total / Expected		
Low	I	Mod	Total	Low	Mod	Total Low/Mod%



# of Households	0	0	0	6/15	0/0	6/15	100.00
# Owner Households	0	0	0	6/15	0/0	6/15	100.00

Activity Locations

No Activity Locations found.

Other Funding Sources Budgeted - Detail

No Other Match Funding Sources Found

Other Funding Sources

No Other Funding Sources Found Total Other Funding Sources





Activity Title:	MC-14A		
Activitiy Category:		Activity Status:	
Rehabilitation/reconstruction of residential st	ructures	Under Way	
Project Number:		Project Title:	
101		Method of Distribution Housing	
Projected Start Date:		Projected End Date:	
-)4/17/2007		01/15/2012	
Benefit Type: Direct(HouseHold)		Completed Activity Actual End Date: 06/12/2012	
National Objective:		Responsible Organization:	
ow/Mod		Martin County	
verall		Jul 1 thru Sep 30, 2012	To Date
otal Projected Budget from All Sources		N/A	\$28,420.03
otal Budget		\$0.00	\$28,420.03
otal Obligated		\$0.00	\$53,186.07
otal Funds Drawdown		\$0.00	\$28,420.03
Program Funds Drawdown		\$0.00	\$28,420.03
Program Income Drawdown		\$0.00	\$0.00
rogram Income Received		\$0.00	\$0.00
otal Funds Expended		\$0.00	\$28,420.03
Martin County		\$0.00	\$28,420.03
latch Contributed		\$0.00	\$0.00

Single family residential rehab.

STATUS UPDATE - This contract is still open. Accomplishments and beneficiaries will be reported at closeout. All units are single family and owned. Owner vs. renter will be reported at closeout.

Location Description:

Martin County - multiple sites throughout unincorporated areas.

Activity Progress Narrative:

The project was cancelled.

Accomplishments Performance Measures

	This Report Period	Cumulative Actual Total / Expected
	Total	Total
# of Housing Units	0	0/6

Beneficiaries Performance Measures

This Report Period			Cumulative Actual Total / Expected		
Low	Mod	Total	Low	Mod	Total Low/Mod%



Activity Locations

No Activity Locations found.

Other Funding Sources Budgeted - Detail

No Other Match Funding Sources Found

Other Funding Sources

No Other Funding Sources Found Total Other Funding Sources



Grantee Activity Number:	MC-21A		
Activity Title:	MC-21A		
Activitiy Category:		Activity Status:	
Administration		Completed	
Project Number:		Project Title:	
099		Administrative Costs	
Projected Start Date:		Projected End Date:	
04/17/2007		01/15/2012	
Benefit Type:		Completed Activity Actual End Date:	
()		06/12/2012	
National Objective:		Responsible Organization:	
N/A		Martin County	
Overall		lul 1 thru Son 20, 2012	To Date
Total Projected Budget from All Sources		Jul 1 thru Sep 30, 2012 N/A	\$50,697.00
Total Budget		\$0.00	\$50,697.00
Total Obligated		\$0.00	\$50,697.00
Total Funds Drawdown		\$0.00	\$50,697.00
Program Funds Drawdown		\$0.00	\$50,697.00
Program Income Drawdown		\$0.00	\$0.00
Program Income Received		\$0.00	\$0.00
Total Funds Expended		\$0.00	\$50,697.00
Martin County		\$0.00	\$50,697.00
Match Contributed		\$0.00	\$0.00

Administrative costs associated with disaster recovery funding.

Location Description:

Martin County

Activity Progress Narrative:

The project has been completed.

Accomplishments Performance Measures

No Accomplishments Performance Measures found.

Beneficiaries Performance Measures

No Beneficiaries Performance Measures found.



Address	City	County	State	Zip	Status / Accept
			Florida	-	Not Validated / N
Other Funding Sources	Budgeted - Detail				
No Other Match Funding	Sources Found				
					Amount
Other Funding Sources					
Other Funding Sources No Other Funding Sources Found					



Grantee Activity Number:	MD-03I		
Activity Title:	MD-03I		
Activitiy Category:		Activity Status:	
Rehabilitation/reconstruction of a public im	provement	Under Way	
Project Number:		Project Title:	
102		Method of Distribution Non-Hou	sing
Projected Start Date:		Projected End Date:	C
)2/20/2007		07/31/2012	
Benefit Type: Area()		Completed Activity Actual	End Date:
National Objective:		Responsible Organization:	
_ow/Mod		Miami-Dade County	
Overall		Jul 1 thru Sep 30, 2012	To Date
Total Projected Budget from All Source	es	N/A	\$1,796,065.00
Total Budget		\$0.00	\$1,796,065.00
Total Obligated		\$0.00	\$1,796,065.00
Fotal Funds Drawdown		\$0.00	\$1,796,065.00
Program Funds Drawdown		\$0.00	\$1,796,065.00
Program Income Drawdown		\$0.00	\$0.00
Program Income Received		\$0.00	\$0.00
Total Funds Expended		\$0.00	\$1,796,065.00
Miami-Dade County		\$0.00	\$1,796,065.00
Match Contributed		\$0.00	\$0.00

Flood and drainage improvements.

Location Description:

Miami-Dade County - Florida City

Activity Progress Narrative:

The project has been completed.

	This Report Period	Cumulative Actual Total / Expected
	Total	Total
# of Linear feet of Public Improvement	0	6000/6000



No Beneficiaries Performance Measures found.

Activity Locations					
Address	City	County	State	Zip	Status / Accept
			Florida	-	Not Validated / N
Other Funding Sources Bud No Other Match Funding Source	•				
Other Funding Sources					Amount
No Other Funding Sources Found					
Total Other Funding Sources					

Community Development Systems Disaster Recovery Grant Reporting System (DRGR)



Grantee Activity Number:	MD-14A		
Activity Title:	MD-14A		
		A stinite Otatura	
Activitiy Category:		Activity Status:	
Rehabilitation/reconstruction of residential str	ructures	Under Way	
Project Number:		Project Title:	
01		Method of Distribution Housing	
Projected Start Date:		Projected End Date:	
02/20/2007		07/31/2012	
Benefit Type: Direct(HouseHold)		Completed Activity Actual	End Date:
National Objective:		Responsible Organization:	:
_ow/Mod		Miami-Dade County	
Overall		Jul 1 thru Sep 30, 2012	To Date
Total Projected Budget from All Sources		N/A	\$7,207,370.00
Total Budget		\$0.00	\$7,207,370.00
Total Obligated		\$0.00	\$7,207,370.00
Total Funds Drawdown		\$87,097.00	\$7,024,097.70
Program Funds Drawdown		\$87,097.00	\$7,024,097.70
Program Income Drawdown		\$0.00	\$0.00
Program Income Received		\$0.00	\$0.00
Total Funds Expended		\$86,679.00	\$7,024,097.70
Miami-Dade County		\$86,679.00	\$7,024,097.70
Match Contributed		\$0.00	\$0.00

Single-family residential rehab for victims of disaster.

Location Description:

Miami-Dade County City of Miami - Goulds/Countrywide Homes City of North - Miami LMI Dwellings-Single Family City of Miami Gardens -Single Family LMI Dwellings City of Hialeah-Single-Family Rehab CANCELLED City of Homestead-Single-Family Rehab

Activity Progress Narrative:

Accomplishments and beneficiaries should be reported in the next quarter.

	This Report Period	Cumulative Actual Total / Expected			
	Total	Total			
# of Properties	0	0/0			



	This Report Period	Cumulative Actual Total / Expected		
	Total	Total		
# of Housing Units	0	671/342		
# of Singlefamily Units	0	671/342		

	This Report Period			Cumulative Actual Total / Expected			
	Low	Mod	Total	Low	Mod	Total Low/Mod%	
# of Households	0	0	0	0/0	671/342	671/342	100.00
# Owner Households	0	0	0	0/0	671/342	671/342	100.00

Activity Locations

No Activity Locations found.

Other Funding Sources Budgeted - Detail

No Other Match Funding Sources Found

Other Funding Sources

No Other Funding Sources Found Total Other Funding Sources



Grantee Activity Number:	MD-14B		
Activity Title:	MD-14B		
Activitiy Category:		Activity Status:	
Affordable Rental Housing (KRW and Ike Grant	s Only)	Under Way	
Project Number:		Project Title:	
101		Method of Distribution Housing	
Projected Start Date:		Projected End Date:	
02/20/2007		07/31/2012	
Benefit Type: Direct(HouseHold)		Completed Activity Actual	End Date:
National Objective:		Responsible Organization:	
Low/Mod		Miami-Dade County	
Overall		Jul 1 thru Sep 30, 2012	To Date
Total Projected Budget from All Sources		N/A	\$6,451,280.00
Total Budget		\$0.00	\$6,451,280.00
Total Obligated		\$0.00	\$6,451,280.00
Total Funds Drawdown		\$241,873.15	\$5,769,994.12
Program Funds Drawdown		\$241,873.15	\$5,769,994.12
Program Income Drawdown		\$0.00	\$0.00
Program Income Received		\$0.00	\$0.00
Total Funds Expended		\$59,713.15	\$5,769,994.12
Miami-Dade County		\$59,713.15	\$5,769,994.12
Match Contributed		\$0.00	\$0.00

Multi-family residential rehab with Miami-Dade PHA. Roof, windows and door replacement project.

Location Description:

Miami-Dade County: NewBurg Apartments - Miami Beach PHA Klinn Nunn Apartments- Miami Beach PHA Talcolcy Edison Tower Apartments &ndash City of Miami D&K Island, LLC &ndash City of Miami Carrfour Little Haiti Gateway Apartments &ndash City of Miami Carrfour Town Park Village Apartments&ndash City of Miami Rebecca Towers-Multi-Family Rehab &ndash City of Miami Beach

Activity Progress Narrative:

DEO approved the modification extending the end date through December 31, 2012.

	This Report Period	Cumulative Actual Total / Expected
	Total	Total
# of Properties	0	0/0



	This Report Period	Cumulative Actual Total / Expected
	Total	Total
# of Housing Units	0	450/834
# of Multifamily Units	0	450/834

	This	s Report Period		Cumulative	Actual Total / I	Expected	
	Low	Mod	Total	Low	Mod	Total Lov	v/Mod%
# of Households	0	0	0	0/834	0/0	450/834	0.00
# Renter Households	0	0	0	0/834	0/0	450/834	0.00

Activity Locations

No Activity Locations found.

Other Funding Sources Budgeted - Detail

No Other Match Funding Sources Found

Other Funding Sources

No Other Funding Sources Found Total Other Funding Sources





Grantee Activity Number:	MD-21A		
Activity Title:	MD-21A		
		Activity Status	
Activitiy Category:		Activity Status:	
Administration		Under Way	
Project Number:		Project Title:	
99		Administrative Costs	
Projected Start Date:		Projected End Date:	
02/20/2007		07/31/2011	
Senefit Type: ()		Completed Activity Actual	End Date:
lational Objective:		Responsible Organization:	
ow/Mod		Miami-Dade County	
Overall		Jul 1 thru Sep 30, 2012	To Date
Total Projected Budget from All Sources		N/A	\$483,576.00
Fotal Budget		\$0.00	\$483,576.00
Fotal Obligated		\$0.00	\$483,576.00
Fotal Funds Drawdown		\$190.88	\$483,576.00
Program Funds Drawdown		\$190.88	\$483,576.00
Program Income Drawdown		\$0.00	\$0.00
Program Income Received		\$0.00	\$0.00
Total Funds Expended		(\$190.88)	\$483,385.12
Miami-Dade County		(\$190.88)	\$483,385.12
Natch Contributed		\$0.00	\$0.00

Administrative costs associated with single family residential rehab and flood and drainage improvements.

Location Description:

Miami-Dade County

Activity Progress Narrative:

Administration, planning and management activities related to disaster recovery grant are underway.

Accomplishments Performance Measures

No Accomplishments Performance Measures found.

Beneficiaries Performance Measures

No Beneficiaries Performance Measures found.



Other Funding Sources Budgeted - Detail

No Other Match Funding Sources Found

Other Funding Sources

No Other Funding Sources Found Total Other Funding Sources



Grantee Activity Number:	MD-21B		
Activity Title:	MD-21B		
Activitiy Category:		Activity Status:	
Planning		Completed	
Project Number:		Project Title:	
02		Method of Distribution Non-Hou	sina
Projected Start Date:		Projected End Date:	
)2/20/2007		07/31/2012	
Benefit Type: ()		Completed Activity Actual	End Date:
National Objective:		Responsible Organization:	
N/A		Miami-Dade County	
Overall		Jul 1 thru Sep 30, 2012	To Date
Total Projected Budget from All Sources		N/A	\$180,900.00
Fotal Budget		\$0.00	\$180,900.00
Fotal Obligated		\$0.00	\$180,900.00
Fotal Funds Drawdown		\$0.00	\$180,900.00
Program Funds Drawdown		\$0.00	\$180,900.00
Program Income Drawdown		\$0.00	\$0.00
Program Income Received		\$0.00	\$0.00
Fotal Funds Expended		\$0.00	\$180,900.00
Miami-Dade County		\$0.00	\$180,900.00
Natch Contributed		\$0.00	\$0.00

Engineering plans associated with disaster recovery drainage project.

Location Description:

Miami-Dade County - Florida City

Activity Progress Narrative:

The project has been completed, but the local government has not closed out the grant with DEO.

Accomplishments Performance Measures

No Accomplishments Performance Measures found.

Beneficiaries Performance Measures

No Beneficiaries Performance Measures found.



Activity Locations					
Address	City	County	State	Zip	Status / Accept
			Florida	-	Not Validated / N
Other Funding Sources Budge No Other Match Funding Source					
Other Funding Sources					Amount
No Other Funding Sources Found					
Total Other Funding Sources					



Grantee Activity Number:OKCo-01Activity Title:OKCo-01

Activitiy Category:	Activity Status:		
Acquisition - buyout of residential properties	Completed		
	·		
Project Number:	Project Title:		
101	Method of Distribution Housing		
Projected Start Date:	Projected End Date:		
01/23/2007	11/22/2010		
Benefit Type:	Completed Activity Actual End Date:		
Direct (HouseHold)	09/16/2011		
National Objective:	Responsible Organization:		
Low/Mod	Okeechobee County		
Overall	Jul 1 thru Sep 30, 2012	To Date	
Overall Total Projected Budget from All Sources	Jul 1 thru Sep 30, 2012 N/A	To Date \$70,669.63	
Total Projected Budget from All Sources	N/A	\$70,669.63	
Total Projected Budget from All Sources Total Budget	N/A \$0.00	\$70,669.63 \$70,669.63	
Total Projected Budget from All Sources Total Budget Total Obligated	N/A \$0.00 \$0.00	\$70,669.63 \$70,669.63 \$70,669.63	
Total Projected Budget from All Sources Total Budget Total Obligated Total Funds Drawdown	N/A \$0.00 \$0.00 \$0.00	\$70,669.63 \$70,669.63 \$70,669.63 \$70,669.63	
Total Projected Budget from All Sources Total Budget Total Obligated Total Funds Drawdown Program Funds Drawdown	N/A \$0.00 \$0.00 \$0.00 \$0.00	\$70,669.63 \$70,669.63 \$70,669.63 \$70,669.63 \$70,669.63	
Total Projected Budget from All Sources Total Budget Total Obligated Total Funds Drawdown Program Funds Drawdown Program Income Drawdown	N/A \$0.00 \$0.00 \$0.00 \$0.00 \$0.00	\$70,669.63 \$70,669.63 \$70,669.63 \$70,669.63 \$70,669.63 \$70,669.63	
Total Projected Budget from All Sources Total Budget Total Obligated Total Funds Drawdown Program Funds Drawdown Program Income Drawdown Program Income Received	N/A \$0.00 \$0.00 \$0.00 \$0.00 \$0.00 \$0.00	\$70,669.63 \$70,669.63 \$70,669.63 \$70,669.63 \$70,669.63 \$0.00 \$0.00	

Activity Description:

Acquisition related to housing replacement.

Location Description:

Okeechobee County - part of a county wide housing project (multiple sites)

Activity Progress Narrative:

The project has been completed.

# of Parcels acquired voluntarily	This Report Period Total 0	Cumulative Actual Total / Expected Total 2/2
	This Report Period	Cumulative Actual Total / Expected
	Total	Total
# of Housing Units	0	2/2
# of Singlefamily Units	0	2/2



		This Report Period		Cumula	Cumulative Actual Total / Expected		
	Low	Mod	Total	Low	Mod	Total L	.ow/Mod%
# of Households	0	0	0	2/2	0/0	2/2	100.00
# Owner Households	0	0	0	2/2	0/0	2/2	100.00

Activity Locations

No Activity Locations found.

Other Funding Sources Budgeted - Detail

No Other Match Funding Sources Found

Other Funding Sources

No Other Funding Sources Found Total Other Funding Sources



Grantee Activity Number: Activity Title:

OKCo-03I OKCo-03I

Activity Status:

Project Title:

Projected End Date:

Okeechobee County

Method of Distribution Non-Housing

Responsible Organization:

Completed Activity Actual End Date:

Completed

11/22/2010

09/16/2011

Activitiy Category:

Rehabilitation/reconstruction of a public improvement

Project Number:

102

Projected Start Date:

01/23/2007

Benefit Type: Area ()

National Objective: Urgent Need

Overall

Overall	Jul 1 thru Sep 30, 2012	To Date
Total Projected Budget from All Sources	N/A	\$442,960.58
Total Budget	\$0.00	\$442,960.58
Total Obligated	\$0.00	\$442,960.58
Total Funds Drawdown	\$0.00	\$442,960.58
Program Funds Drawdown	\$0.00	\$442,960.58
Program Income Drawdown	\$0.00	\$0.00
Program Income Received	\$0.00	\$0.00
Total Funds Expended	\$0.00	\$442,960.58
Okeechobee County	\$0.00	\$442,960.58
Match Contributed	\$0.00	\$0.00

Activity Description:

Flood and drainage improvements.

Location Description:

Okeechobee County - Country Hills Estates

Activity Progress Narrative:

The project has been completed.

Accomplishments Performance Measures

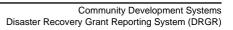
	This Report Period	Cumulative Actual Total / Expected
	Total	Total
# of Linear feet of Public Improvement	0	9000/9000

Community Development Systems Disaster Recovery Grant Reporting System (DRGR)



No Beneficiaries Performance Measures found.

Activity Locations					
Address	City	County	State	Zip	Status / Accept
			Florida	-	Not Validated / N
Other Funding Sources Bud No Other Match Funding Source	•				
Other Funding Sources					Amount
No Other Funding Sources Found					
Total Other Funding Sources					





Grantee Activity Number: Activity Title:

OKCo-04A OKCo-04A

Activitiy Category:	Activity Status:	
Clearance and Demolition	Completed	
Project Number:	Project Title:	
101	Method of Distribution Housing	
Projected Start Date:	Projected End Date:	
01/23/2007	11/22/2010	
Benefit Type:	Completed Activity Actual Er	d Date:
Direct (HouseHold)	09/16/2011	
National Objective:	Responsible Organization:	
Slums and Blight	Okeechobee County	
Overall	Jul 1 thru Sep 30, 2012	To Date
Overall Total Projected Budget from All Sources	Jul 1 thru Sep 30, 2012 N/A	To Date \$13,898.00
Total Projected Budget from All Sources	N/A	\$13,898.00
Total Projected Budget from All Sources Total Budget	N/A \$0.00	\$13,898.00 \$13,898.00
Total Projected Budget from All Sources Total Budget Total Obligated	N/A \$0.00 \$0.00	\$13,898.00 \$13,898.00 \$13,898.00
Total Projected Budget from All Sources Total Budget Total Obligated Total Funds Drawdown	N/A \$0.00 \$0.00 \$0.00	\$13,898.00 \$13,898.00 \$13,898.00 \$12,398.00
Total Projected Budget from All Sources Total Budget Total Obligated Total Funds Drawdown Program Funds Drawdown	N/A \$0.00 \$0.00 \$0.00 \$0.00	\$13,898.00 \$13,898.00 \$13,898.00 \$12,398.00 \$12,398.00
Total Projected Budget from All Sources Total Budget Total Obligated Total Funds Drawdown Program Funds Drawdown Program Income Drawdown	N/A \$0.00 \$0.00 \$0.00 \$0.00 \$0.00	\$13,898.00 \$13,898.00 \$13,898.00 \$12,398.00 \$12,398.00 \$0.00
Total Projected Budget from All Sources Total Budget Total Obligated Total Funds Drawdown Program Funds Drawdown Program Income Drawdown Program Income Received	N/A \$0.00 \$0.00 \$0.00 \$0.00 \$0.00 \$0.00	\$13,898.00 \$13,898.00 \$13,898.00 \$12,398.00 \$12,398.00 \$0.00 \$0.00

Activity Description:

Demolition and clearance of housing units destroyed by hurricane.

Location Description:

Okeechobee County - part of a countywide housing project (multiple sites)

Activity Progress Narrative:

The project has been completed.

# of Properties	This Report Period Total -2	Cumulative Actual Total / Expected Total 0/0
	This Report Period Total	Cumulative Actual Total / Expected Total
# of Housing Units	0	2/2
# of Singlefamily Units	0	2/2



	This Report Period		Cumulative Actual Total / Expected				
	Low	Mod	Total	Low	Mod	Total Lov	w/Mod%
# of Households	0	0	0	2/0	0/0	2/0	100.00

Activity Locations

No Activity Locations found.

Other Funding Sources Budgeted - Detail

No Other Match Funding Sources Found

Other Funding Sources

No Other Funding Sources Found Total Other Funding Sources



Grantee Activity Number: OKCo-08 Activity Title: OKCo-08

Activitiy Category: Activity Status: Relocation payments and assistance Completed **Project Number: Project Title:** 101 Method of Distribution Housing **Projected Start Date: Projected End Date:** 01/23/2007 11/22/2010 **Completed Activity Actual End Date: Benefit Type:** Direct (HouseHold) 09/16/2011 National Objective: **Responsible Organization:** Low/Mod **Okeechobee County**

Overall	Jul 1 thru Sep 30, 2012	To Date
Total Projected Budget from All Sources	N/A	\$106,390.38
Total Budget	\$0.00	\$106,390.38
Total Obligated	\$0.00	\$106,390.38
Total Funds Drawdown	\$0.00	\$106,390.38
Program Funds Drawdown	\$0.00	\$106,390.38
Program Income Drawdown	\$0.00	\$0.00
Program Income Received	\$0.00	\$0.00
Total Funds Expended	\$0.00	\$106,390.38
Okeechobee County	\$0.00	\$106,390.38
Match Contributed	\$0.00	\$0.00

Activity Description:

Relocation assistance for victims of hurricane.

Location Description:

Okeechobee County - 2617 NW 4th Street, City of Okeechobee, 34972

Activity Progress Narrative:

The project has been completed.

Accomplishments Performance Measures

No Accomplishments Performance Measures found.

Beneficiaries Performance Measures

	This Report Period		Cumulative Actual Total / Ex		xpected		
	Low	Mod	Total	Low	Mod	Total Lo	w/Mod%
# of Households	0	0	0	1/1	0/0	1/1	100.00



0

0/0

0/0

Activity Locations

No Activity Locations found.

Other Funding Sources Budgeted - Detail

No Other Match Funding Sources Found

Other Funding Sources

No Other Funding Sources Found Total Other Funding Sources





Grantee Activity Number:OKCo-12Activity Title:OKCo-12

Activitiy Category:	Activity Status:	
Construction of new replacement housing	Completed	
Project Number:	Project Title:	
101	Method of Distribution Housing	
Projected Start Date:	Projected End Date:	
01/23/2007	11/22/2010	
Benefit Type:	Completed Activity Actual En	d Date:
Direct (HouseHold)	09/16/2011	
National Objective:	Responsible Organization:	
Low/Mod	Okeechobee County	
Overall	Jul 1 thru Sep 30, 2012	To Date
Total Projected Budget from All Sources	N/A	\$897,025.99
Total Budget	\$0.00	\$897,025.99
Total Obligated	\$0.00	\$897,025.99
Total Funds Drawdown	\$0.00	\$897,025.99
Program Funds Drawdown	\$0.00	\$897,025.99
Program Income Drawdown	\$0.00	\$0.00
Program Income Received	\$0.00	\$0.00
Total Funds Expended	\$0.00	\$897,025.99
Okeechobee County	\$0.00	\$897,025.99
Match Contributed	\$0.00	\$0.00

Activity Description:

Replacement housing for victims of hurricanes.

Location Description:

Okeechobee County - part of a countywide housing project (multiple sites)

Activity Progress Narrative:

The project has been completed.

Accomplishments Performance Measures

	This Report Period	Cumulative Actual Total / Expected
	Total	Total
# of Housing Units	0	11/11
# of Singlefamily Units	0	11/11

Beneficiaries Performance Measures

Thi	This Report Period		Cumulative Actual Total / Expected		xpected
Low	Mod	Total	Low	Mod	Total Low/Mod%
		100			





# of Households	0	0	0	11/11	0/0	11/11	100.00
Activity Locations							
No Activity Locations four	d.						
Other Funding Sources	Budgeted -	Detail					
No Other Match Funding S	•						
Other Funding Sources						Α	mount
No Other Funding Sources Found							



Total Other Funding Sources

Grantee Activity Number: OKCo-21A **Activity Title:** OKCo-21A **Activitiy Category: Activity Status:** Administration Completed **Project Title:**

Administrative Costs

Okeechobee County

11/22/2010

09/16/2011

Projected End Date:

Responsible Organization:

Completed Activity Actual End Date:

Project Number: 099 **Projected Start Date:** 01/23/2007 **Benefit Type:** ()

National Objective: N/A

Ovora	
Uvera	

Overall	Jul 1 thru Sep 30, 2012	To Date
Total Projected Budget from All Sources	N/A	\$49,306.00
Total Budget	\$0.00	\$49,306.00
Total Obligated	\$0.00	\$49,306.00
Total Funds Drawdown	\$0.00	\$49,306.00
Program Funds Drawdown	\$0.00	\$49,306.00
Program Income Drawdown	\$0.00	\$0.00
Program Income Received	\$0.00	\$0.00
Total Funds Expended	\$0.00	\$49,306.00
Okeechobee County	\$0.00	\$49,306.00
Match Contributed	\$0.00	\$0.00

Activity Description:

Administrative costs associated with disaster grant (housing rehab, replacement and flood and drainage improvements).

Location Description:

Okeechobee County

Activity Progress Narrative:

The project has been completed.

Accomplishments Performance Measures

No Accomplishments Performance Measures found.

Beneficiaries Performance Measures

No Beneficiaries Performance Measures found.



Activity Locations					
Address	City	County	State	Zip	Status / Accept
			Florida	-	Not Validated / N
Other Funding Sources Budge No Other Match Funding Sources					
Other Funding Sources					Amount
No Other Funding Sources Found					
Total Other Funding Sources					



Grantee Activity Number: Activity Title:

OKCo-21	В
OKCo-21	В

Activity Status:

Project Title:

Projected End Date:

Method of Distribution Non-Housing

Responsible Organization:

Completed Activity Actual End Date:

Completed

11/22/2010

09/16/2011

Activitiy Category: Planning Project Number: 102 Projected Start Date: 01/23/2007 Benefit Type: () National Objective: N/A

N/A	Okeechobee County	
Overall	Jul 1 thru Sep 30, 2012	To Date
Total Projected Budget from All Sources	N/A	\$62,000.00
Total Budget	\$0.00	\$62,000.00
Total Obligated	\$0.00	\$62,000.00
Total Funds Drawdown	\$0.00	\$62,000.00
Program Funds Drawdown	\$0.00	\$62,000.00
Program Income Drawdown	\$0.00	\$0.00
Program Income Received	\$0.00	\$0.00
Total Funds Expended	\$0.00	\$62,000.00
Okeechobee County	\$0.00	\$62,000.00
Match Contributed	\$0.00	\$0.00

Activity Description:

Engineering costs associated with disaster grant (flood and drainage).

Location Description:

Okeechobee County

Activity Progress Narrative:

The project has been completed.

Accomplishments Performance Measures

No Accomplishments Performance Measures found.

Beneficiaries Performance Measures

No Beneficiaries Performance Measures found.



Activity Locations					
Address	City	County	State	Zip	Status / Accept
			Florida	-	Not Validated / N
Other Funding Sources Budgete No Other Match Funding Sources F					
Other Funding Sources					Amount
No Other Funding Sources Found					
Total Other Funding Sources					



Grantee Activity Number:	PBC-03		
Activity Title:	PBC-03		
Activitiv Cotogory		Activity Status:	
Activitiy Category:		•	
Rehabilitation/reconstruction of a public impro	ovement	Under Way	
Project Number:		Project Title:	
102		Method of Distribution Non-Hou	ising
Projected Start Date:		Projected End Date:	
02/16/2007		06/15/2013	
Benefit Type: Area()		Completed Activity Actual	End Date:
lational Objective:		Responsible Organization:	:
.ow/Mod		Palm Beach County	
Overall		Jul 1 thru Sep 30, 2012	To Date
Total Projected Budget from All Sources		N/A	\$48,060.00
Total Budget		\$48,060.00	\$48,060.00
Total Obligated		\$48,060.00	\$48,060.00
Total Funds Drawdown		\$0.00	\$0.00
Program Funds Drawdown		\$0.00	\$0.00
Program Income Drawdown		\$0.00	\$0.00
Program Income Received		\$0.00	\$0.00
Total Funds Expended		\$0.00	\$0.00
Palm Beach County		\$0.00	\$0.00
Natch Contributed		\$0.00	\$0.00

This activity entails the installation of fencing around its two water treatment plants and 13 sewage pump stations consisting of 6 ft. high chain link and 1 ft. of barbed wire for a total height of 7 feet of fencing destroyed by Hurricane Wilma. The activity will serve the Activities benefiting low- and moderate-income persons National Objective per 570.208(a)(1)(i), and is classified as Public Facilities & improvements (03). The unit of measurement is linear feet. The activity will install 4430 l.f. of fencing. The original project cost is \$150,000 for direct costs only. The new revised project cost is \$48,060.

Location Description:

Village of Palm Springs-Fencing of water treatment plants

Activity Progress Narrative:

Jupiter (#17): Project completed. Mangonia (#18): Project completed. Palm Springs (#23): Project Completed. BCWUD/Pahokee (#25a): Project is complete.

	This Report Period	Cumulative Actual Total / Expected
	Total	Total
# of Linear feet of Public Improvement	4430	4430/4430



No Beneficiaries Performance Measures found.

Activity Locations

No Activity Locations found.

Other Funding Sources Budgeted - Detail

No Other Match Funding Sources Found

Other Funding Sources No Other Funding Sources Found Total Other Funding Sources



Grantee Activity Number: PBC-03E PBC-03E **Activity Title: Activitiy Category: Activity Status:** Rehabilitation/reconstruction of public facilities Under Way **Project Number: Project Title:** 102 Method of Distribution Non-Housing **Projected End Date: Projected Start Date:** 02/16/2007 06/15/2013 **Completed Activity Actual End Date: Benefit Type:** Area () National Objective: **Responsible Organization:** Low/Mod Palm Beach County **Overall** Jul 1 thru Sep 30, 2012 To Date **Total Projected Budget from All Sources** \$10,082.00 N/A **Total Budget** \$3,704.20 \$10,082.00 **Total Obligated** \$3,704.20 \$10,082.00 **Total Funds Drawdown** \$0.00 \$6,377.80 **Program Funds Drawdown** \$0.00 \$6,377.80 **Program Income Drawdown** \$0.00 \$0.00 **Program Income Received** \$0.00 \$0.00 **Total Funds Expended** \$0.00 \$6,377.80 \$0.00 \$6,377.80 Palm Beach County \$0.00 Match Contributed \$0.00

Activity Description:

Senior/neighborhood center improvements (permanently affixed generators)

Location Description:

Palm Beach County - Delray Beach Senior Center

Activity Progress Narrative:

The project has been completed, but the local government has not closed out the grant with DEO.

	This Report Period	Cumulative Actual Total / Expected
	Total	Total
# of Public Facilities	0	1/1



No Beneficiaries Performance Measures found.

Activity Locations

No Activity Locations found.

Other Funding Sources Budgeted - Detail

No Other Match Funding Sources Found

Other Funding Sources No Other Funding Sources Found Total Other Funding Sources



Grantee Activity Number:	PBC-03I		
Activity Title:	PBC-03I		
Activitiy Category:		Activity Status:	
Rehabilitation/reconstruction of public facilities		Under Way	
Project Number:		Project Title:	
102		Method of Distribution Non-Hou	sing
Projected Start Date:		Projected End Date:	
02/16/2007		06/15/2013	
Benefit Type: ^{Area()}		Completed Activity Actual	End Date:
National Objective:		Responsible Organization:	
_ow/Mod		Palm Beach County	
Overall		Jul 1 thru Sep 30, 2012	To Date
Total Projected Budget from All Sources		N/A	\$2,070,714.00
Total Budget		(\$149,295.00)	\$2,070,714.00
Total Obligated		(\$1,900,864.92)	\$719,144.08
Total Funds Drawdown		\$0.00	\$345,056.28
Program Funds Drawdown		\$0.00	\$345,056.28
Program Income Drawdown		\$0.00	\$0.00
Program Income Received		\$0.00	\$0.00
Total Funds Expended		\$13,704.25	\$745,056.28
Palm Beach County		\$13,704.25	\$745,056.28
Match Contributed		\$0.00	\$0.00

Flood and drainage improvements.

STATUS UPDATE - It appears that the project was set up as drainage facilities and later combined with linear feet of drainage. The activity might be more appropriately labeled "public improvement." We have added a new activity PBC-03I-LF to the Action Plan. This activity reflects the linear feet for the activity.

Location Description:

Palm Beach County - West Gate/Belevedere Homes, Green Acres

Activity Progress Narrative:

Belle Glade (#1c): Project Complete.
Greenacres (#16): Project completed.
Westgate (#19b): Construction underway on Phase 4: 99% Complete.
Pahokee&mdashCitizens Villas (#26): Contract Awarded; Under Construction (10% Complete).
Glen Ridge (#27): Under Construction (10% Complete).
Limestone Creek (#28): Under Construction (10% Complete).

	This Report Period	Cumulative Actual Total / Expected
	Total	Total
# of Public Facilities	-1	1/5



No Beneficiaries Performance Measures found.

Activity Locations

No Activity Locations found.

Other Funding Sources Budgeted - Detail

No Other Match Funding Sources Found

Other Funding Sources No Other Funding Sources Found Total Other Funding Sources



Grantee Activity Number:	PBC-03J		
Activity Title:	PBC-03J		
		A - divides Official	
Activitiy Category:		Activity Status:	
Rehabilitation/reconstruction of a public in	nprovement	Under Way	
Project Number:		Project Title:	
102		Method of Distribution Non-Hou	sing
Projected Start Date:		Projected End Date:	
02/16/2007		06/15/2013	
Benefit Type: ^{Area()}		Completed Activity Actual	End Date:
National Objective:		Responsible Organization:	:
_ow/Mod		Palm Beach County	
Overall		Jul 1 thru Sep 30, 2012	To Date
Total Projected Budget from All Source	es	N/A	\$557,202.00
Total Budget		(\$848,060.00)	\$557,202.00
Total Obligated		(\$848,060.00)	\$557,202.00
Total Funds Drawdown		\$0.00	\$481,860.94
Program Funds Drawdown		\$0.00	\$481,860.94
Program Income Drawdown		\$0.00	\$0.00
Program Income Received		\$0.00	\$0.00
Total Funds Expended		(\$476,865.09)	\$481,860.94
Palm Beach County		(\$476,865.09)	\$481,860.94
Match Contributed		\$0.00	\$0.00

Improvements to public facilities (permanently affixed generators for water and sewer facilities)

Location Description:

Palm Beach County - West gate, Belevedere Homes

Activity Progress Narrative:

Jupiter, Mangonia and Palm Springs projects have been completed.

-	This Report Period	Cumulative Actual Total / Expected
	Total	Total
# of Public Facilities	0	0/0



No Beneficiaries Performance Measures found.

Activity Locations

No Activity Locations found.

Other Funding Sources Budgeted - Detail

No Other Match Funding Sources Found

Other Funding Sources No Other Funding Sources Found Total Other Funding Sources



Grantee Activity Number:	PBC-03J-		
Activity Title:	PBC-03J-		
Activitiy Category:		Activity Status:	
Construction/reconstruction of water/sewer	lines or systems	Under Way	
Project Number:		Project Title:	
102		Method of Distribution Non-Hou	ising
Projected Start Date:		Projected End Date:	
02/16/2007		06/15/2013	
Benefit Type: Area()		Completed Activity Actual	End Date:
National Objective:		Responsible Organization:	:
Low/Mod		Palm Beach County	
Overall		Jul 1 thru Sep 30, 2012	To Date
Total Projected Budget from All Sources	S	N/A	\$1,144,295.00
Total Budget		\$949,295.00	\$1,144,295.00
Total Obligated		\$949,295.00	\$1,144,295.00
Total Funds Drawdown		\$0.00	\$993,453.17
Program Funds Drawdown		\$0.00	\$993,453.17
Program Income Drawdown		\$0.00	\$0.00
Program Income Received		\$0.00	\$0.00
Total Funds Expended		\$800,000.00	\$993,453.17
Palm Beach County		\$800,000.00	\$993,453.17
Match Contributed		\$0.00	\$0.00

Improvements to public facilities (permanently affixed generators for water and sewer facilities)STATUS UPDATE - This project consists of permanently affixed generators and related water and sewer facilities. The grant is still open.

Location Description:

Palm Beach County - West Gate, Belevedere Homes

Activity Progress Narrative:

PBCWUD/Pahokee (#25b): Construction complete. Engineer&rsquos Certification & Project Close-out in March 2012.

	This Report Period	Cumulative Actual Total / Expected
	Total	Total
# of Public Facilities	0	1/0



No Beneficiaries Performance Measures found.

Activity Locations

No Activity Locations found.

Other Funding Sources Budgeted - Detail

No Other Match Funding Sources Found

Other Funding Sources No Other Funding Sources Found Total Other Funding Sources



Grantee Activity Number: PBC-03K **Activity Title:** PBC-03K **Activitiy Category: Activity Status:** Construction/reconstruction of streets Completed **Project Number: Project Title:** 102 Method of Distribution Non-Housing **Projected Start Date: Projected End Date:** 02/16/2007 06/15/2013 **Completed Activity Actual End Date: Benefit Type:** Area () 09/30/2012 National Objective: **Responsible Organization:** Low/Mod Palm Beach County Ovorall Jul 1 thru Son 30, 2012 To Data

Overall	Jul 1 thru Sep 30, 2012	lo Date
Total Projected Budget from All Sources	N/A	\$152,491.00
Total Budget	\$0.00	\$152,491.00
Total Obligated	\$0.50	\$152,491.00
Total Funds Drawdown	\$0.00	\$152,490.50
Program Funds Drawdown	\$0.00	\$152,490.50
Program Income Drawdown	\$0.00	\$0.00
Program Income Received	\$0.00	\$0.00
Total Funds Expended	\$0.00	\$152,490.50
Palm Beach County	\$0.00	\$152,490.50
Match Contributed	\$0.00	\$0.00

Activity Description:

Street improvements.

Location Description:

Palm Beach County - City of Delray Beach: Mango Drive and SW 7th Avenue

Activity Progress Narrative:

The project has been completed.

	This Report Period	Cumulative Actual Total / Expected
	Total	Total
# of Linear feet of Public Improvement	0	1150/1150



No Beneficiaries Performance Measures found.

Activity Locations

No Activity Locations found.

Other Funding Sources Budgeted - Detail

No Other Match Funding Sources Found

Other Funding Sources No Other Funding Sources Found Total Other Funding Sources



Grantee Activity Number:	PBC-08		
Activity Title:	PBC 08		
Activitiy Category:		Activity Status:	
Relocation payments and assistance		Under Way	
Project Number:		Project Title:	
101		Method of Distribution Housing	
Projected Start Date:		Projected End Date:	
02/16/2007		06/15/2013	
Benefit Type: Direct (HouseHold)		Completed Activity Actual	End Date:
National Objective:		Responsible Organization:	1
Low/Mod		Palm Beach County	
Overall		Jul 1 thru Sep 30, 2012	To Date
Total Projected Budget from All Sources		N/A	\$5,000.00
Total Budget		(\$9,000.00)	\$5,000.00
Total Obligated		(\$9,000.00)	\$5,000.00
Total Funds Drawdown		\$0.00	\$2,635.00
Program Funds Drawdown		\$0.00	\$2,635.00
Program Income Drawdown		\$0.00	\$0.00
Program Income Received		\$0.00	\$0.00
Total Funds Expended		(\$10,000.05)	\$2,635.00
Palm Beach County		(\$10,000.05)	\$2,635.00
Match Contributed		\$0.00	\$0.00

Relocation assistance for hurricane victims.

STATUS UPDATE - The Action Plan reflect that the households owned their homes. No accomplishments and beneficiaries have been entered in the QPR to date. The grant is open.

Location Description:

Palm Beach County

Activity Progress Narrative:

Boynton (#2c): Project Deleted. Delray (#8b): No Temporary Relocation to date. WPB (#15b): Project Deleted per DEO. We Help (#14b): No Temporary Relocation is processed at this time. Project has been deleted.

	This Report Period	Cumulative Actual Total / Expected		
	Total	Total		
# of Housing Units	0	0/0		



	This Report Period			Cumulative Actual Total / Expected			
	Low	Mod	Total	Low	Mod	Total Low/Mod%	
# of Households	0	0	0	0/104	0/0	0/104	0

Activity Locations

No Activity Locations found.

Other Funding Sources Budgeted - Detail

No Other Match Funding Sources Found

Other Funding Sources

No Other Funding Sources Found Total Other Funding Sources





Grantee Activity Number:	PBC-12		
Activity Title:	PBC-12		
Activitiy Category:		Activity Status:	
Construction of new replacement housing		Completed	
Project Number:		Project Title:	
101		Method of Distribution Housing	
Projected Start Date:		Projected End Date:	
02/16/2007		06/15/2013	
Benefit Type: Direct(HouseHold)		Completed Activity Actual E	nd Date:
National Objective:		Responsible Organization:	
Low/Mod		Palm Beach County	
Overall		Jul 1 thru Sep 30, 2012	To Date
Total Projected Budget from All Sources		N/A	\$3,300,000.00
Total Budget		\$0.00	\$3,300,000.00
Total Obligated		\$0.00	\$3,300,000.00
Total Funds Drawdown		\$0.00	\$3,300,000.00
Program Funds Drawdown		\$0.00	\$3,300,000.00
Program Income Drawdown		\$0.00	\$0.00
Program Income Received		\$0.00	\$0.00
Total Funds Expended		\$0.00	\$3,300,000.00
Palm Beach County		\$0.00	\$3,300,000.00
Match Contributed		\$0.00	\$0.00

Replacement housing for victims of hurricane.

Location Description:

Palm Beach County -In the Pines subdivision

Activity Progress Narrative:

Boynton (#2b): Project Deleted. Centro Camesino/Villa Lago (#3b): Activity was deleted and funds were reprogrammed. In the Pines (#11): Project completed. NOAH (12): Activity was deleted.

	This Report Period	Cumulative Actual Total / Expected
	Total	Total
# of Housing Units	0	20/20
# of Singlefamily Units	0	20/20



	This Report Period			Cumulative Actual Total / Expected				
	Low	Mod	Total	Low	Mod	Total L	Total Low/Mod%	
# of Households	0	0	0	20/20	0/0	20/20	100.00	
# Owner Households	0	0	0	20/20	0/0	20/20	100.00	

Activity Locations

No Activity Locations found.

Other Funding Sources Budgeted - Detail No Other Match Funding Sources Found

Other Funding Sources

No Other Funding Sources Found Total Other Funding Sources



Grantee Activity Number:	PBC-14A		
Activity Title:	PBC-14A		
Activitiy Category:		Activity Status:	
Rehabilitation/reconstruction of resident	ial structures	Under Way	
Project Number:		Project Title:	
101		Method of Distribution Housing	
Projected Start Date:		Projected End Date:	
02/16/2007		06/15/2013	
Benefit Type: Direct (HouseHold)		Completed Activity Actual	End Date:
National Objective:		Responsible Organization:	:
Low/Mod		Palm Beach County	
Overall		Jul 1 thru Sep 30, 2012	To Date
Total Projected Budget from All Sour	ces	N/A	\$3,067,149.00
Total Budget		(\$539,171.00)	\$3,067,149.00
Total Obligated		(\$581,939.63)	\$3,024,380.37
Total Funds Drawdown		\$0.00	\$1,101,526.37
Program Funds Drawdown		\$0.00	\$1,101,526.37
Program Income Drawdown		\$0.00	\$0.00
Program Income Received		\$0.00	\$0.00
Total Funds Expended		\$0.00	\$1,101,526.37
Palm Beach County		\$0.00	\$1,101,526.37
Match Contributed		\$0.00	\$0.00

Residential rehabilitation.

Location Description:

Palm Beach County - Belle Glade, Boynton Beach, Delray Beach, Riviera Beach, West Palm Beach and We Help CDC

Activity Progress Narrative:

Belle Glade (#1): Project Deleted.

Boynton (#2a): Project Deleted.

Delray (#8): City completed and closeout 21 rehab files to date. Rehab contract executed. Rehab project started. Rehab project completed. Other Comments from the City: Corrected and resubmitted reimbursement request for Genella Evans file. Riviera Bch (#13): DES approved funding for 7 files to date. For the month of Aug, the City reported: 5 Files to be processed 4 file in underwriting; (1) - File forwarded to DES for funding approval; 0 - Work Write-Ups are at DES for approval prior to bid; 0 site inspections. Contract for current year has been signed by all parties. The time left before the &ldquoagreement&rdquo expires will not be sufficient to complete the nine files that are being processed.

We Help (#14): DES approved funding for 2 files. Implementation capacity an issue. Delete project.

West Palm Beach (#15a): Project Deleted.

West Palm Beach (#29): Capacity an issue.



Accomplishments Performance Measures

	This Report Period	Cumulative Actual Total / Expected
	Total	Total
# of Housing Units	-12	12/127
# of Singlefamily Units	-12	12/127

Beneficiaries Performance Measures

	This Report Period			Cumulative Actual Total / Expected			
	Low	Mod	Total	Low	Mod	Total Low/Mod%	
# of Households	0	0	0	24/127	0/0	24/127	100.00
# Owner Households	0	0	0	24/127	0/0	24/127	100.00

Activity Locations

Address	City	County	State	Zip	Status / Accept
166 East 22nd Street	Riviera Beach		Florida	33404-	Match / N
808 West 1st Street	Riviera Beach		Florida	33404-	Match / N
619 SW 10th Street	Delray Beach		Florida	33444-	Match / N
2040 Avenue H West	Riviera Beach		Florida	33404-	Match / N
226 NW 4th Street	Delray Beach		Florida	33444-	Not Validated / N
1105 West 30th Street	Riviera Beach		Florida	33404-	Match / N
1106 West 25th Street	Riviera Beach		Florida	33404-	Match / N
149 NE 1st Street	Belle Glade		Florida	33430-	Match / N
1319 Prospect Street	Delray Beach		Florida	33444-	Match / N
589 SW 6th Street	Belle Glade		Florida	33430-	Match / N
354 NW 6th Avenue	Delray Beach		Florida	33444-	Match / N
1131 Avenue T	Riviera Beach		Florida	33404-	Match / N
303 SW 2nd Avenue	Delray Beach		Florida	33444-	Match / N
808 SW 11th Terrace	Delray Beach		Florida	33444-	Match / N
110 East 28th Street	Riviera Beach		Florida	33404-	Match / N
360 West 20th Street	Riviera Beach		Florida	33404-	Match / N
1320 West 29th Street	Riviera Beach		Florida	33404-	Match / N

Other Funding Sources Budgeted - Detail No Other Match Funding Sources Found

Other Funding Sources

No Other Funding Sources Found Total Other Funding Sources



Grantee Activity Number:	PBC-14B		
Activity Title:	PBC-14B		
		A stinite Otster	
Activitiy Category:		Activity Status:	
Affordable Rental Housing (KRW and Ike	Grants Only)	Under Way	
Project Number:		Project Title:	
101		Method of Distribution Housing	
Projected Start Date:		Projected End Date:	
02/16/2007		06/15/2013	
Benefit Type: Direct(HouseHold)		Completed Activity Actual	End Date:
National Objective:		Responsible Organization:	
_ow/Mod		Palm Beach County	
Overall		Jul 1 thru Sep 30, 2012	To Date
Total Projected Budget from All Sourc	es	N/A	\$2,419,114.00
Total Budget		\$548,171.00	\$2,419,114.00
Total Obligated		\$548,171.00	\$2,419,114.00
Total Funds Drawdown		\$0.00	\$1,143,554.78
Program Funds Drawdown		\$0.00	\$1,143,554.78
Program Income Drawdown		\$0.00	\$0.00
Program Income Received		\$0.00	\$0.00
Total Funds Expended		\$0.00	\$1,143,554.78
Palm Beach County		\$0.00	\$1,143,554.78
Match Contributed		\$0.00	\$0.00

Installation of permanently affixed generators at a foster care facility and an elderly facility. Multi-family housing rehabilitation.

Location Description:

Palm Beach County - The Haven Foster Care Facility, Delray Beach Elderly Facility, NOAH South Bay and NOAH Covenant Villas

Activity Progress Narrative:

Delray LP (#4): Project 100% complete. Haven (#9): Project 100% completed. NOAH (#24a): Construction complete on installation of impact resistant doors and impact resistant windows for all dwelling units. NOAH (#24b): Construction complete on installation of impact resistant doors and impact resistant windows for all dwelling units. Pahokee HA (#30a): New activity contract award pending.

	This Report Period	Cumulative Actual Total / Expected
	Total	Total
# of Public Facilities	0	2/0



	This Report Period	Cumulative Actual Total / Expected
	Total	Total
# of Housing Units	-408	0/483
# of Multifamily Units	-408	0/483

	This Report Period			Cumulative Actual Total / Expected			
	Low	Mod	Total	Low	Mod	Mod Total Low/M	
# of Households	0	0	0	408/713	0/0	408/721	100.00
# of Persons	0	0	0	0/0	4/0	4/0	100.00
# Renter Households	0	0	0	408/713	0/0	408/721	100.00

Activity Locations

No Activity Locations found.

Other Funding Sources Budgeted - Detail

No Other Match Funding Sources Found

Other Funding Sources

No Other Funding Sources Found Total Other Funding Sources



Grantee Activity Number: PBC-21A PBC-21A **Activity Title: Activitiy Category: Activity Status:** Administration Under Way **Project Number: Project Title:** 099 Administrative Costs **Projected Start Date: Projected End Date:** 02/16/2007 06/15/2013 **Completed Activity Actual End Date: Benefit Type:** () National Objective: **Responsible Organization:** N/A Palm Beach County **Overall** Jul 1 thru Sep 30, 2012 To Date **Total Projected Budget from All Sources** \$385,836.00 N/A **Total Budget** \$0.00 \$385,836.00 **Total Obligated** \$0.00 \$385,836.00 **Total Funds Drawdown** \$0.00 \$381,711.27 **Program Funds Drawdown** \$0.00 \$381,711.27 **Program Income Drawdown** \$0.00 \$0.00 **Program Income Received** \$0.00 \$0.00 **Total Funds Expended** \$0.00 \$381,711.27 \$0.00 \$381,711.27 Palm Beach County

\$0.00

Match Contributed

Activity Description:

Administrative costs associated with disaster recovery activities.

Location Description:

Palm Beach County

Activity Progress Narrative:

Administration, planning and management activities related to disaster recovery grant are underway.

Accomplishments Performance Measures

No Accomplishments Performance Measures found.

Beneficiaries Performance Measures

No Beneficiaries Performance Measures found.

\$0.00



Activity Locations					
Address	City	County	State	Zip	Status / Accept
			Florida	-	Not Validated / N
Other Funding Sources Budge No Other Match Funding Sources					
Other Funding Sources					Amount
No Other Funding Sources Found					
Total Other Funding Sources					



arantee Activity Number:	SL 08			
ctivity Title:	SL 08			
tivitiy Category:		Activity Status:		
location payments and assistance		Completed		
		•		
oject Number:		Project Title:		
1		Method of Distribution Housing		
ojected Start Date:		Projected End Date:		
/17/2007	11/22/2010			
enefit Type:	Completed Activity Actual End Date:			
rect (HouseHold)		11/22/2010		
tional Objective:	Responsible Organization:			
w/Mod		St. Lucie County		
verall		Jul 1 thru Sep 30, 2012	To Date	
tal Projected Budget from All Sources		N/A	\$10,998.55	
tal Budget		\$0.00	\$10,998.55	
tal Obligated		\$0.00	\$10,998.55	
tal Funds Drawdown		\$0.00	\$10,998.55	
Program Funds Drawdown		\$0.00	\$10,998.55	
Program Income Drawdown		\$0.00	\$0.00	
ogram Income Received		\$0.00	\$0.00	
tal Funds Expended		\$0.00	\$10,998.55	
St. Lucie County		\$0.00	\$10,998.55	
tch Contributed		\$0.00	\$0.00	
•		•		

Funds associated with temporary relocation activites.

Location Description:

St Lucie County

Activity Progress Narrative:

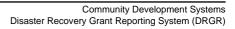
The project has been completed.

Accomplishments Performance Measures

	This Report Period	Cumulative Actual Total / Expected
	Total	Total
# of Housing Units	0	0/0

Beneficiaries Performance Measures

	This Report Period			Cumulative Actual Total / Expected			
	Low	Mod	Total	Low	Mod	Total Lo	w/Mod%
# of Households	0	0	0	1/1	2/2	3/3	100.00



2

1

2/2

Activity Locations

No Activity Locations found.

Other Funding Sources Budgeted - Detail

No Other Match Funding Sources Found

Other Funding Sources

No Other Funding Sources Found Total Other Funding Sources





Grantee Activity Number:	SL-03K		
Activity Title:	SL-03K		
Activitiv Cotogory:		Activity Status	
Activitiy Category: Construction/reconstruction of streets		Activity Status: Completed	
		•	
Project Number:		Project Title:	
102		Method of Distribution Non-Hou	sing
Projected Start Date:		Projected End Date:	
04/17/2007		11/22/2010	
Benefit Type:		Completed Activity Actual	End Date:
Area()		11/22/2010	
National Objective:		Responsible Organization:	
Low/Mod		St. Lucie County	
Overall		Jul 1 thru Sep 30, 2012	To Date
Total Projected Budget from All Sources		N/A	\$208,229.35
Total Budget		\$0.00	\$208,229.35
Total Obligated		\$0.00	\$208,229.35
Total Funds Drawdown		\$0.00	\$208,229.35
Program Funds Drawdown		\$0.00	\$208,229.35
Program Income Drawdown		\$0.00	\$0.00
Program Income Received		\$0.00	\$0.00
Total Funds Expended		\$0.00	\$208,229.35
St. Lucie County		\$0.00	\$208,229.35
Match Contributed		\$0.00	\$0.00

Street improvements; resurfacing.

Location Description:

City of Port St. Lucie

Activity Progress Narrative:

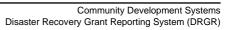
The project has been completed.

-	This Report Period	Cumulative Actual Total / Expected
	Total	Total
# of Linear feet of Public Improvement	0	1100/1100



No Beneficiaries Performance Measures found.

Activity Locations					
Address	City	County	State	Zip	Status / Accept
			Florida	-	Not Validated / N
Other Funding Sources Bud No Other Match Funding Source	•				
Other Funding Sources					Amount
No Other Funding Sources Found					
Total Other Funding Sources					





Grantee Activity Number:	SL-12		
Activity Title:	SL-12		
Activitiv Cotogory		Activity Statuce	
Activitiy Category:		Activity Status:	
Construction of new replacement housing		Completed	
Project Number:		Project Title:	
101		Method of Distribution Housing	
Projected Start Date:		Projected End Date:	
04/17/2007		11/22/2010	
Benefit Type:		Completed Activity Actual	End Date:
Direct (HouseHold)		11/22/2010	
National Objective:		Responsible Organization	:
Low/Mod		St. Lucie County	
Overall		Jul 1 thru Sep 30, 2012	To Date
Total Projected Budget from All Sources		N/A	\$117,361.00
Total Budget		\$0.00	\$117,361.00
Total Obligated		\$0.00	\$117,361.00
Total Funds Drawdown		\$0.00	\$117,361.00
Program Funds Drawdown		\$0.00	\$117,361.00
Program Income Drawdown		\$0.00	\$0.00
Program Income Received		\$0.00	\$0.00
Total Funds Expended		\$0.00	\$117,361.00
St. Lucie County		\$0.00	\$117,361.00
Match Contributed		\$0.00	\$0.00

Replacement Housing

Location Description:

City of Fort Pierce

Activity Progress Narrative:

The project has been completed.

Accomplishments Performance Measures

	This Report Period	Cumulative Actual Total / Expected
	Total	Total
# of Housing Units	0	1/1
# of Singlefamily Units	0	1/1

Beneficiaries Performance Measures

Thi	s Report Period		Cumulative	Actual Total / E	xpected
Low	Mod	Total	Low	Mod	Total Low/Mod%
		155			



# of Households	-5	-3	-8	1/1	0/0	1/1	100.00
# Owner Households	1	0	1	1/1	0/0	1/1	100.00

Activity Locations

No Activity Locations found.

Other Funding Sources Budgeted - Detail

No Other Match Funding Sources Found

Other Funding Sources

No Other Funding Sources Found Total Other Funding Sources





Grantee Activity Number:	SL-13		
Activity Title:	SL-13		
Activitiy Category:		Activity Status:	
Homeownership Assistance to low- and mod	derate-income	Completed	
Project Number:		Project Title:	
101		•	
-		Method of Distribution Housing	
Projected Start Date:		Projected End Date:	
04/17/2007		11/22/2010	
Benefit Type: Direct (HouseHold)		Completed Activity Actual 11/22/2010	End Date:
National Objective:		Responsible Organization	:
Low/Mod		St. Lucie County	
Overall		Jul 1 thru Sep 30, 2012	To Date
Total Projected Budget from All Sources		N/A	\$82,000.00
Total Budget		\$0.00	\$82,000.00
Total Obligated		\$0.00	\$82,000.00
Total Funds Drawdown		\$0.00	\$82,000.00
Program Funds Drawdown		\$0.00	\$82,000.00
Program Income Drawdown		\$0.00	\$0.00
Program Income Received		\$0.00	\$0.00
Total Funds Expended		\$0.00	\$82,000.00
St. Lucie County		\$0.00	\$82,000.00
Match Contributed		\$0.00	\$0.00

Down Payment Assistance for victims of hurricanes

STATUS UPDATE - Please note that when the project was completed, the totals were entered under number of owner households and total number of households (since the relocation assistance was provided but the local government did not assist with the actual housing units; just paid the homeowner). Unable to modify the action plan.

Location Description:

City of Fort Pierce

Activity Progress Narrative:

The project has been completed.

	This Report Period	Cumulative Actual Total / Expected
	Total	Total
# of Housing Units	0	0/0



		This Report Per	iod	Cumula	tive Actual Tota	I / Expected	
	Low	Mod	Total	Low	Mod	Total L	.ow/Mod%
# of Households	0	0	0	0/2	2/0	2/2	100.00
# Owner Households	0	0	0	0/2	2/0	2/2	100.00

Activity Locations

No Activity Locations found.

Other Funding Sources Budgeted - Detail No Other Match Funding Sources Found

Other Funding Sources

No Other Funding Sources Found Total Other Funding Sources



Grantee Activity Number:	SL-14A		
Activity Title:	SL-14A		
Activitiy Category:		Activity Status:	
Rehabilitation/reconstruction of residential st	ructures	Completed	
Project Number:		Project Title:	
101		Method of Distribution Housing	
Projected Start Date:		Projected End Date:	
04/17/2007		11/22/2010	
Benefit Type:		Completed Activity Actual	End Date:
Direct (HouseHold)		11/22/2010	
National Objective:		Responsible Organization:	:
Low/Mod		St. Lucie County	
Overall		Jul 1 thru Sep 30, 2012	To Date
Total Projected Budget from All Sources		N/A	\$819,667.71
Total Budget		\$0.00	\$819,667.71
Total Obligated		\$0.00	\$819,667.71
Total Funds Drawdown		\$0.00	\$819,667.71
Program Funds Drawdown		\$0.00	\$819,667.71
Program Income Drawdown		\$0.00	\$0.00
Program Income Received		\$0.00	\$0.00
Total Funds Expended		\$0.00	\$819,667.71
St. Lucie County		\$0.00	\$819,667.71
Match Contributed		\$0.00	\$0.00

Housing rehab

Location Description:

City of Fort Pierce and St. Lucie County

Activity Progress Narrative:

The project has been completed.

	This Report Period	Cumulative Actual Total / Expected
	Total	Total
# of Properties	0	0/0
	This Report Period	Cumulative Actual Total / Expected
	Total	Total
# of Housing Units	0	13/13
# of Singlefamily Units	0	13/13



	This Report Period			Cumulative Actual Total / Expected			
	Low	Mod	Total	Low	Mod	Total Lo	w/Mod%
# of Households	7	-17	-10	13/13	0/0	13/13	100.00
# Owner Households	13	0	13	13/13	0/0	13/13	100.00

Activity Locations

No Activity Locations found.

Other Funding Sources Budgeted - Detail

No Other Match Funding Sources Found

Other Funding Sources

No Other Funding Sources Found Total Other Funding Sources



Grantee Activity Number: Activity Title: SL-14A-Demo SL-14A-Demo

Activitiy Category:	Activity Status:			
Clearance and Demolition	Completed			
Project Number:	Project Title:			
101	Method of Distribution Housing			
Projected Start Date:	Projected End Date:			
04/17/2007	11/22/2010			
Benefit Type:	Completed Activity Actual End Date:			
()	11/22/2010			
National Objective:	Responsible Organization:			
Slums and Blight	St. Lucie County			
Overall	Jul 1 thru Sep 30, 2012	To Date		
Total Projected Budget from All Sources	N/A	\$40,168.20		
Total Dudget	#0.00	\$40,168.20		
Total Budget	\$0.00	φ + 0,100.20		
Total Obligated	\$0.00 \$0.00	\$40,168.20		
-	+	. ,		
Total Obligated	\$0.00	\$40,168.20		
Total Obligated Total Funds Drawdown	\$0.00 \$0.00	\$40,168.20 \$40,168.20		
Total Obligated Total Funds Drawdown Program Funds Drawdown	\$0.00 \$0.00 \$0.00	\$40,168.20 \$40,168.20 \$40,168.20		
Total Obligated Total Funds Drawdown Program Funds Drawdown Program Income Drawdown	\$0.00 \$0.00 \$0.00 \$0.00	\$40,168.20 \$40,168.20 \$40,168.20 \$0.00		
Total Obligated Total Funds Drawdown Program Funds Drawdown Program Income Drawdown Program Income Received	\$0.00 \$0.00 \$0.00 \$0.00 \$0.00 \$0.00	\$40,168.20 \$40,168.20 \$40,168.20 \$0.00 \$0.00		

Activity Description:

Demolition of Dilapidated Housing

Location Description:

City of Fort Pierce and St. Lucie County

Activity Progress Narrative:

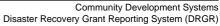
The project has been completed.

Accomplishments Performance Measures

	This Report Period	Cumulative Actual Total / Expected
	Total	Total
# of Housing Units	0	9/9

Beneficiaries Performance Measures

	This Report Period			Cumulative Actual Total / Expected			
	Low	Mod	Total	Low	Mod	Total Low/	Mod%
# of Households	0	0	0	0/0	0/0	0/0	0



Disaster Recovery



Activity Locations					
Address	City	County	State	Zip	Status / Accept
			Florida	-	Not Validated / N
Other Funding Sources Budgete No Other Match Funding Sources F					
Other Funding Sources					Amount
No Other Funding Sources Found					
Total Other Funding Sources					



Grantee Activity Number:	SL-21A		
Activity Title:	SL-21A		
Activity file.			
Activitiy Category:		Activity Status:	
Administration		Completed	
Project Number:		Project Title:	
099		Administrative Costs	
Projected Start Date:		Projected End Date:	
04/17/2007		11/22/2010	
Benefit Type:		Completed Activity Actual E	End Date:
()	11/22/2010		
National Objective:		Responsible Organization:	
N/A		St. Lucie County	
Overall		Jul 1 thru Sep 30, 2012	To Date
Total Projected Budget from All Sources		N/A	\$39,770.68
Total Budget		\$0.00	\$39,770.68
Total Obligated		\$0.00	\$39,770.68
Total Funds Drawdown		\$0.00	\$39,770.68
Program Funds Drawdown		\$0.00	\$39,770.68
Program Income Drawdown		\$0.00	\$0.00
Program Income Received		\$0.00	\$0.00
Total Funds Expended		\$0.00	\$39,770.68
St. Lucie County		\$0.00	\$39,770.68
Match Contributed		\$0.00	\$0.00

Administration Costs associated with disaster recovery projects.

Location Description:

St. Lucie County

Activity Progress Narrative:

The project has been completed.

Accomplishments Performance Measures

No Accomplishments Performance Measures found.

Beneficiaries Performance Measures

No Beneficiaries Performance Measures found.



Activity Locations					
Address	City	County	State	Zip	Status / Accept
			Florida	-	Not Validated / N
Other Funding Sources Budg No Other Match Funding Source					
Other Funding Sources					Amount
No Other Funding Sources Found					
Total Other Funding Sources					

Monitoring, Audit, and Technical Assistance

Event Type	This Report Period	To Date
Monitoring, Audits, and Technical Assistance	1	10
Monitoring Visits	17	118
Audit Visits	0	0
Technical Assistance Visits	0	0
Monitoring/Technical Assistance Visits	0	0
Report/Letter Issued	0	8

