

Economic Trends and Florida's Competitive Position

presented to

Florida Department of Economic Opportunity Strategic Plan Regional Stakeholder Forum presented by

John Kaliski Cambridge Systematics, Inc. March 30, 2012

Presentation Outline

- Current realities
- Future trends
- How do we compete?
- Where do we stand?

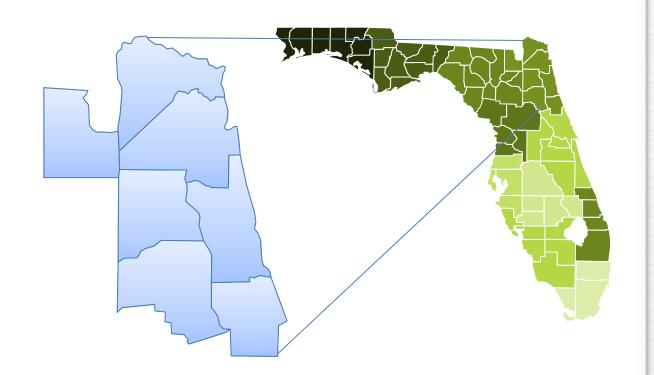


Source: Florida Trend.



Northeast Florida Region

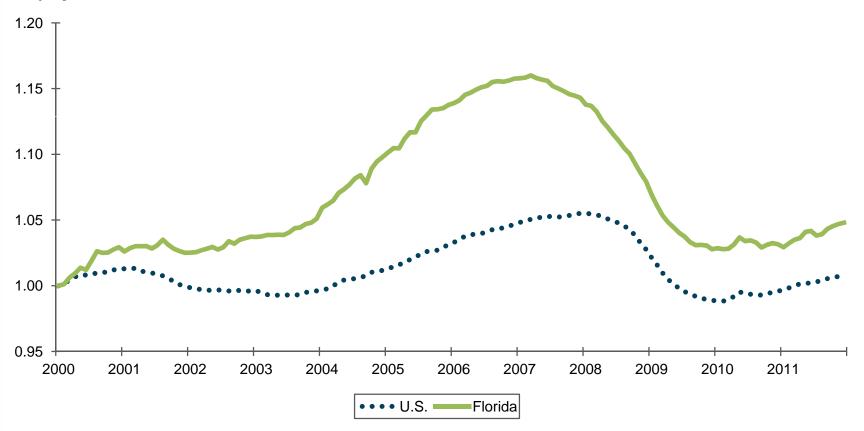
- Baker
- Clay
- Duval
- Flagler
- Nassau
- Putnam
- St. Johns





Recession Erased Job Gains of the Past Decade

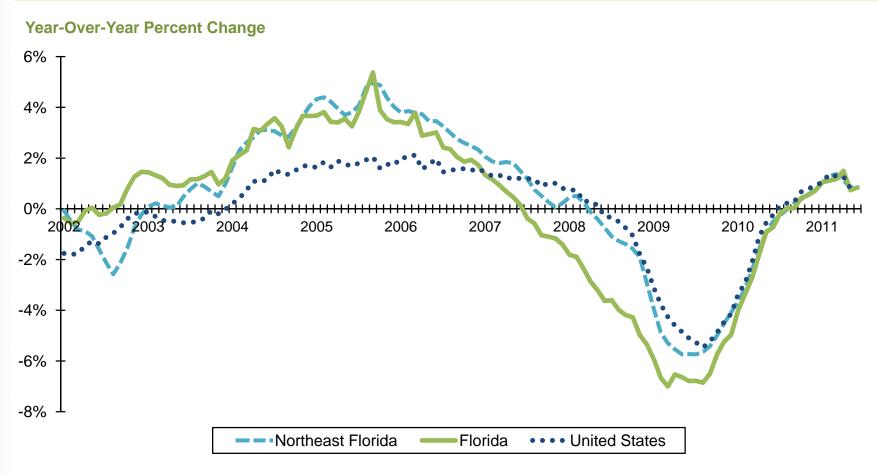
Employment, Index 2000 = 1.0

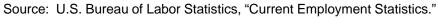


Source: U.S. Bureau of Labor Statistics, "Current Employment Statistics."



Employment Growth in Northeast Florida

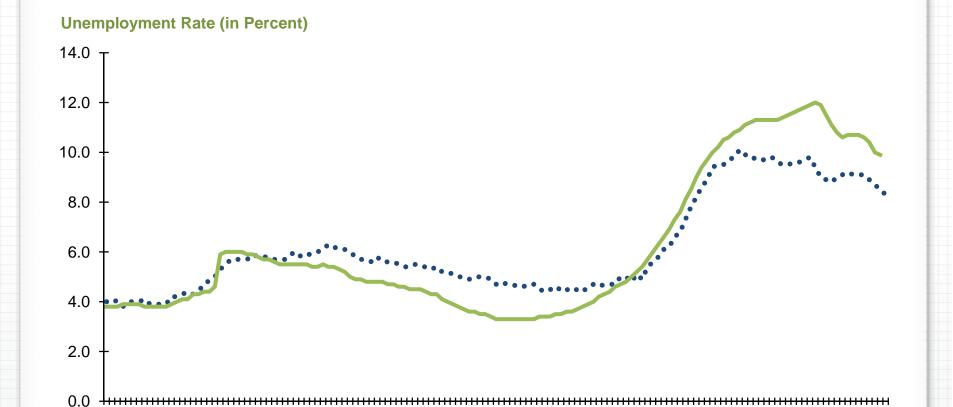








Unemployment Rate Easing Downward



FLORIDA

Source: U.S. Bureau of Labor Statistics, "Local Area Unemployment Statistics."

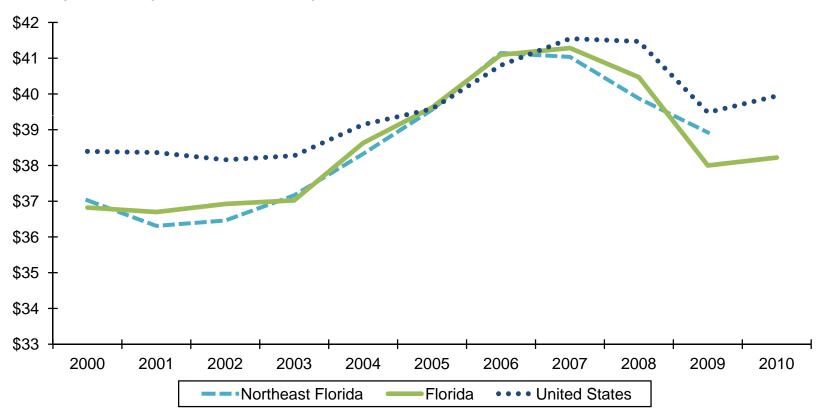




•••• U.S.

Per Capita Income Is Tracking with the State's

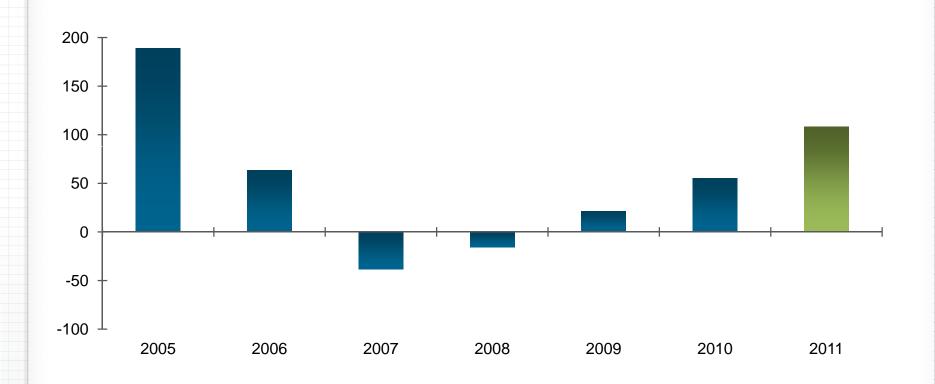
Per Capita Income (in Thousands of \$2010)



Source: U.S. Bureau of Economic Analysis.



Net Domestic Migration Has Resumed



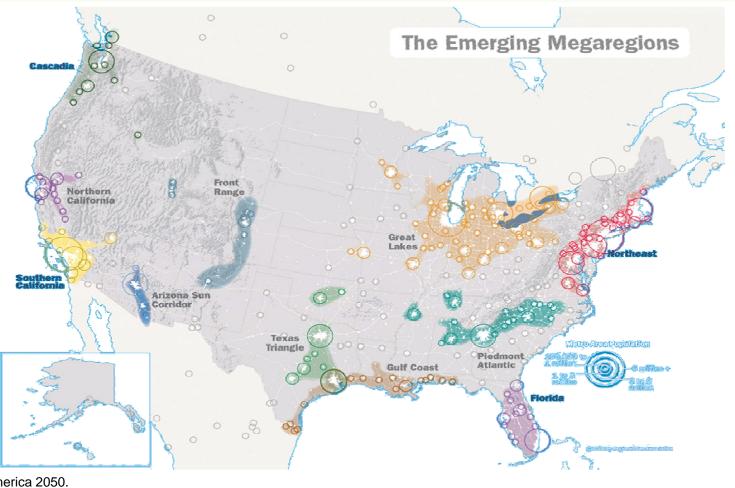
Source: U.S. Census Bureau, American Community Survey (for the 2005-2010 data) and Population Estimates Program (for the 2011 data).





A New Economy

Competing as Regions... and Megaregions

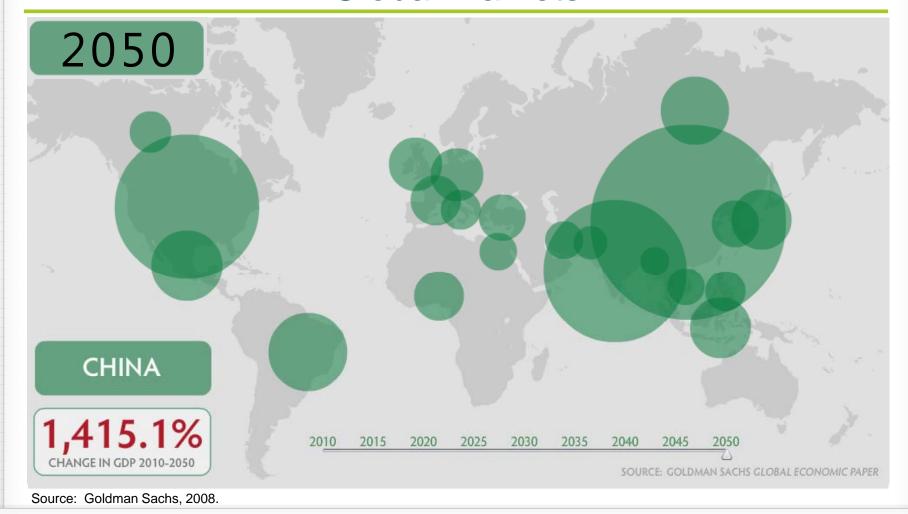






A New Economy

Global Markets





How Do We Compete?

Florida then...

- Low costs
- Climate
- Land and natural resources



Florida Now...

- **Talent**
- **Innovation**
- Infrastructure
- **Business** climate
- Civic and governance systems
- Quality of life and quality places



Talent Supply and Education

Educational Attainment Key Driver of Jobs and Income

Unemployment Rate 2010 **Median Earnings** 6.5% \$46,632 Bachelor's Degree or Higher \$30,092 11.5% Associate's Degree or Some College \$23,936 14.5% High School Diploma Only 20.5% \$16,904 Less than High School Graduate

Source: U.S. Census Bureau, American Community Survey.



Talent Supply and Education

Can We Provide the Workforce for the Future?

10...









...students in a 9th grade class ...graduate from high school

within two years

...continue to college ...earn college credit within two years

2002

2005

2007

2009

Source: Florida Board of Education 2011.



Talent Supply and Education

Educational Attainment 2006-2010

Population over 25...

...with less than a High School degree ...with HS, Associate's Degree, or some college ...with a Bachelor's Degree, or higher



Northeast Florida



Florida

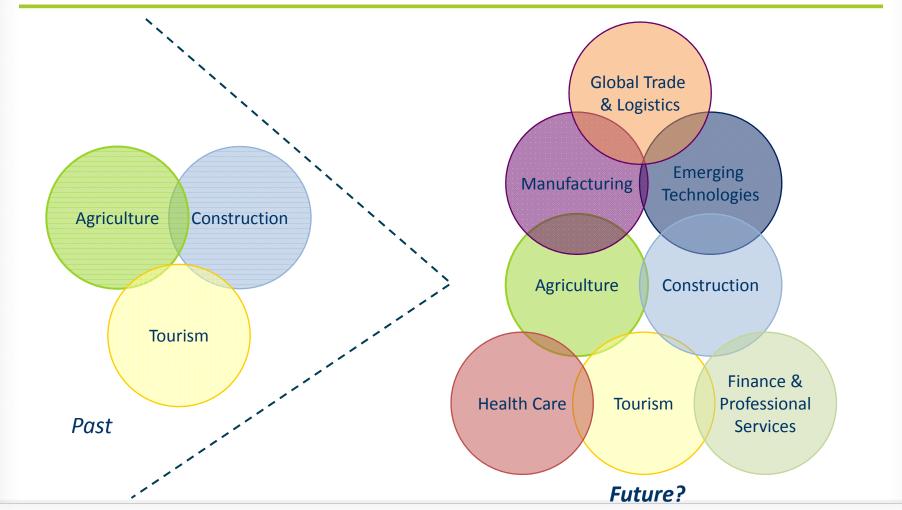


United States

Source: U.S. Census Bureau, American Community Survey 2006-2010 five-year estimates. Some figures do not add to 100 due to rounding

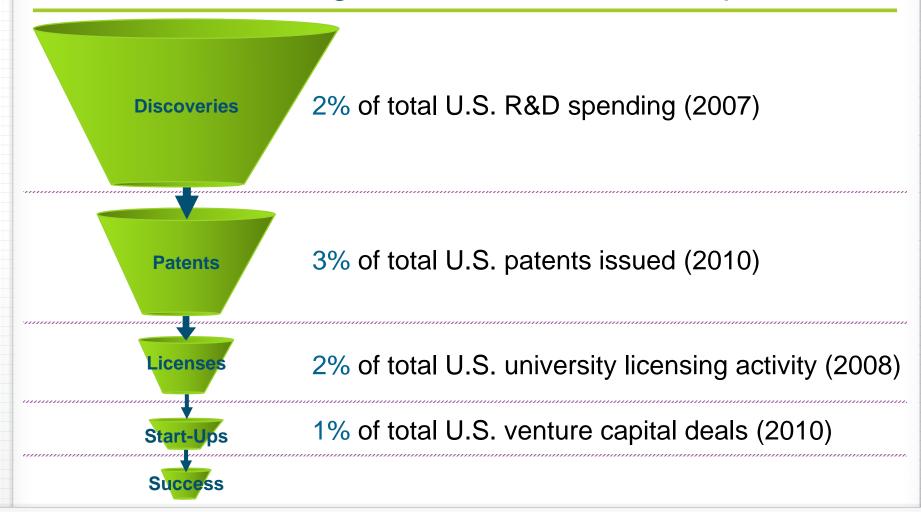


Innovation and Economic Development Changing Industry Composition





Innovation and Economic Development Can We Strengthen Our Innovation Pipeline?





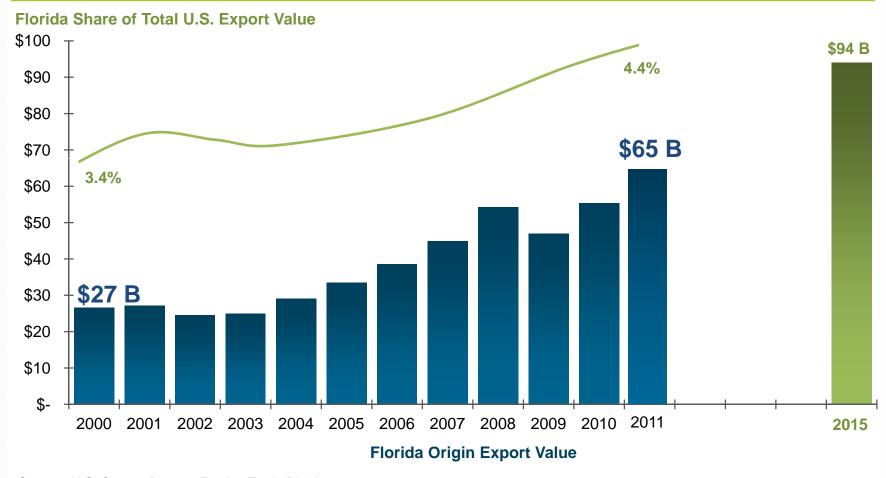
Innovation and Economic Development Florida's Innovation Hubs

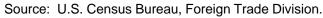


Source: InfoUSA; Florida Division of Colleges and Universities; Foundation for Independent Higher Education.



Innovation and Economic Development Can We Expand Our Global Role?







Innovation and Economic Development Florida's Manufacturing Centers



Source: InfoUSA.

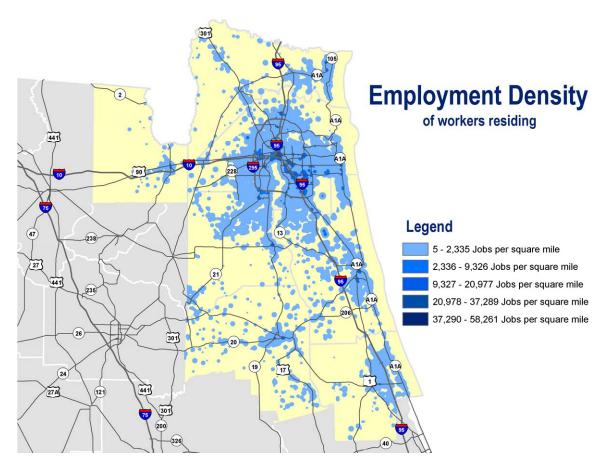


Infrastructure and Growth Leadership Are We Globally Connected?





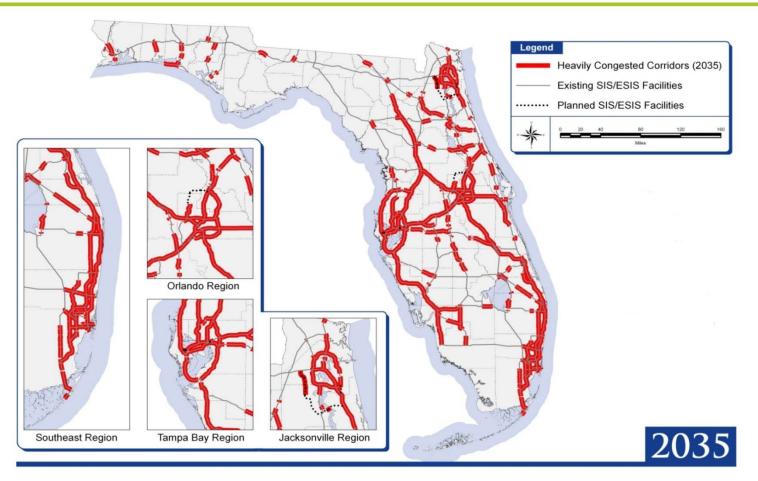
Infrastructure and Growth Leadership Can People Access Jobs and Services?



Source: U.S. Census Bureau. Longitudinal Employer-Household Dynamics, Origin Destination Employment Statistics.



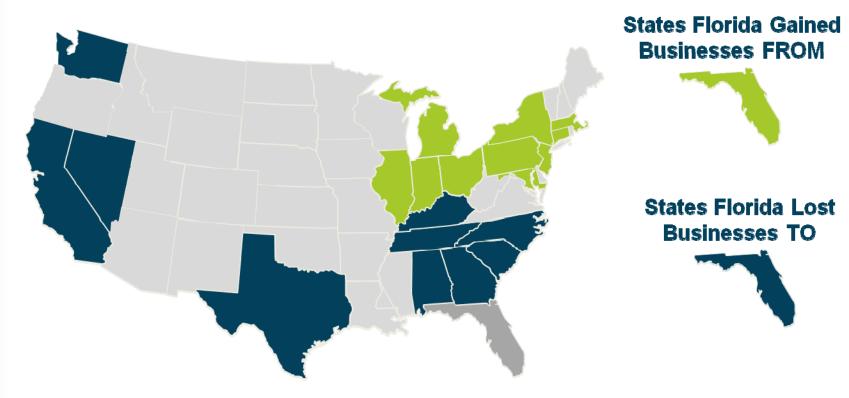
Infrastructure and Growth Leadership Can We Provide for Future Demand?



Source: Florida Department of Transportation.



Business Climate and Competitiveness Is Florida Competitive?



Fourth ranked in net new business relocations, 2010

Source: Dun & Bradstreet.



Business Climate and Competitiveness

No Longer a Low-Cost State

11th

• Highest cost of doing business (CNBC, 2011)

97%

• Growth in average health insurance premium per enrolled employee, 2000-2010 (Kaiser Family Foundation)

6.3%

• Effective business tax rate as percent of GDP in 2010, up from 4.9% in 2007 (Council on State Taxation)



Civic and Governance Systems

Are We Able to Invest in the Future?

5th

• Lowest per capita state and local government employment per capita (U.S. Census, 2010)

8%

• Tax supported debt as percentage of revenues in 2009, up from 5% in 2006 (Florida Division of Bond Finance)

53%

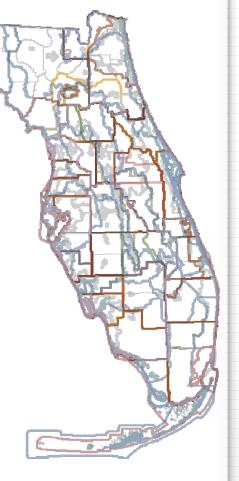
• Increase in number of nonprofit organizations, 2000-2010 (National Center for Charitable Statistics)



Civic and Governance Systems

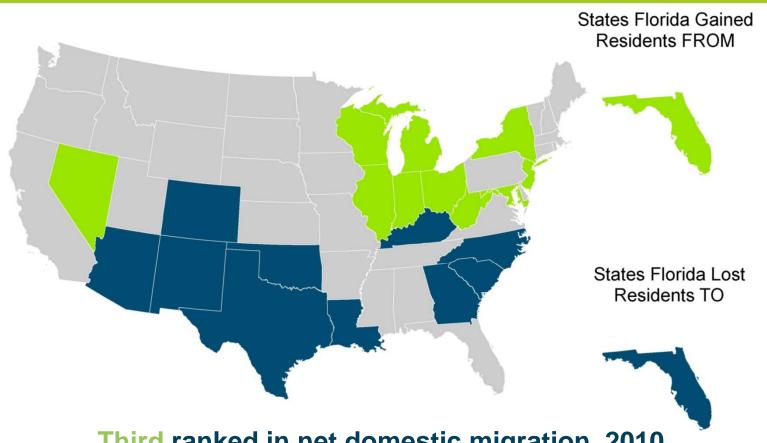
Can the Public Sector Match the Scale of Business?

- 411 Municipalities
- 67 Counties
- ~ 112 Economic development organizations
- ~ 52 Convention and visitors bureaus
- 28 Fixed route transit systems
- 26 Metropolitan planning organizations
- 24 Regional workforce boards
- 11 Regional planning councils
- 8 Economic regions
- 5 Water management districts
- 781 Community development special districts





Is Florida a Destination?



Third ranked in net domestic migration, 2010

Source: U.S. Census Bureau, American Community Survey.



Is Florida Attractive?

45%

• Floridians who say the State is worse off than 5 years ago (Leadership Florida, 2011)

38%

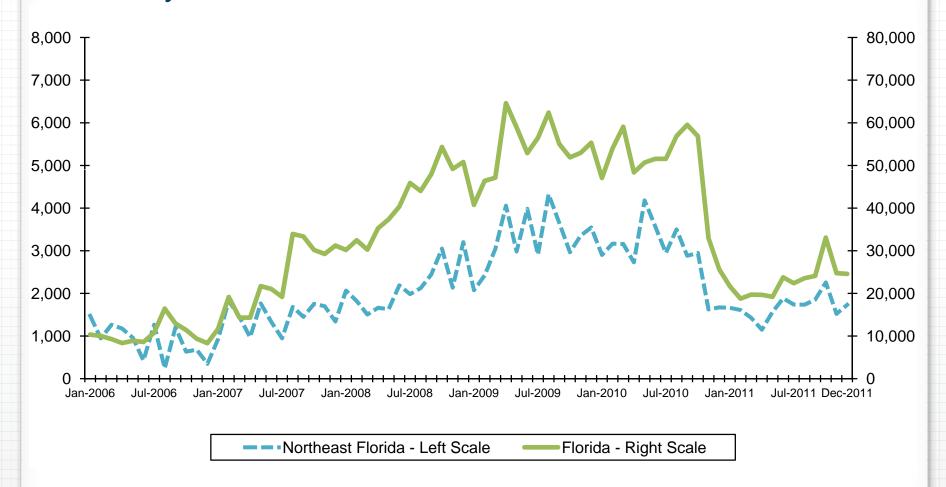
 Floridians spending more than 30% of income on home ownership costs (U.S. Census, 2011)

21%

• Percentage of residents without health insurance (U.S. Census, 2010)



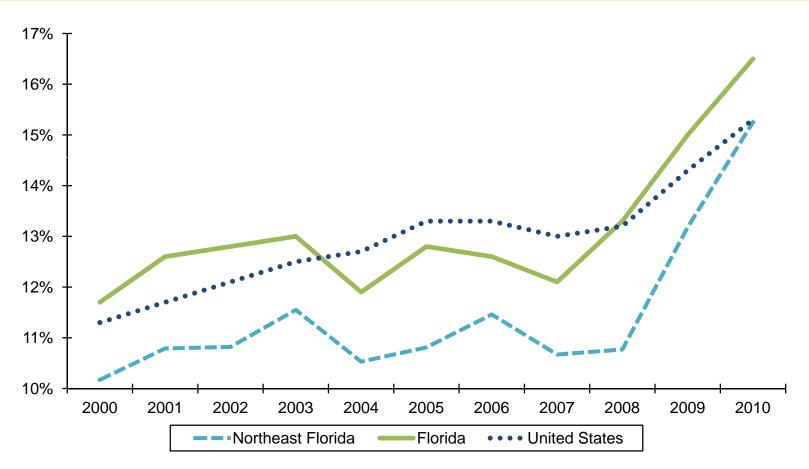
Monthly Foreclosures in Northeast Florida, 2006-2011



Source: Florida Dept of Economic Opportunity, compiled from RealtyTrac, Inc. Total housing units receiving a filing notice, per month.



Poverty Rate Is Rising in Northeast Florida



Source: U.S. Census Bureau Small Area Income and Poverty Estimates (SAIPE).



Can We Preserve What Makes Florida Special?





Questions?

Barbara Foster

Florida Department of Economic Opportunity

850-717-8966 | barbara.foster@deo.myflorida.com

John Kaliski

Cambridge Systematics, Inc.

617-354-0167 | jkaliski@camsys.com

