

Economic Trends and Florida's Competitive Position

presented to

Florida Department of Economic Opportunity Strategic Plan Regional Stakeholder Forum presented by

John Kaliski Cambridge Systematics, Inc. **February 7, 2012**

Presentation Outline

- Current realities
- Future trends
- How do we compete?

• Where do we stand?

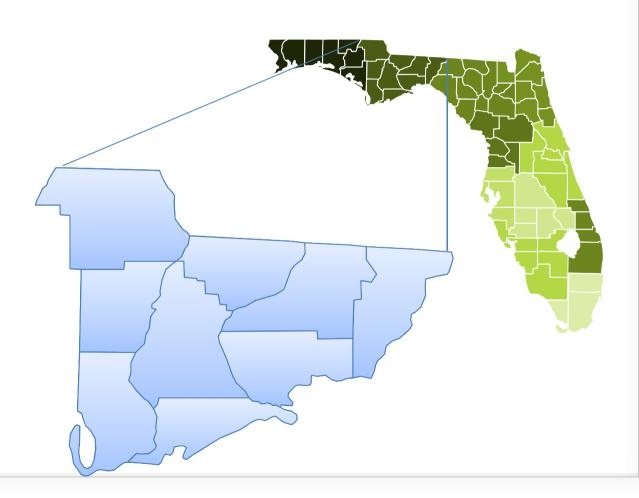


Source: Florida Trend.



Apalachee Region

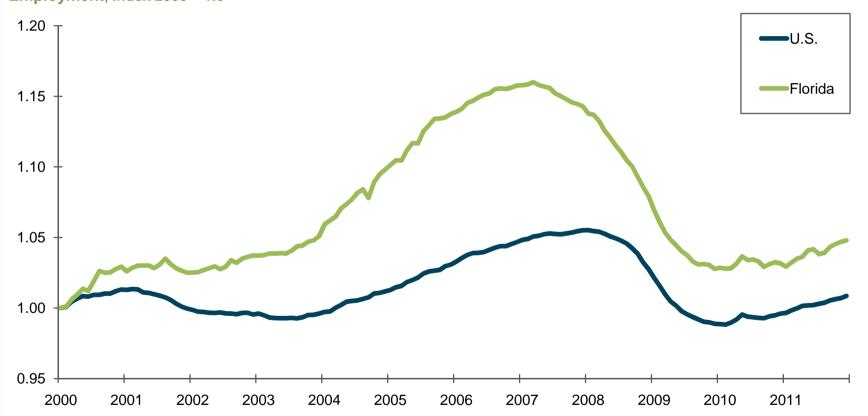
- Calhoun
- Franklin
- Gadsden
- Gulf
- Jackson
- Jefferson
- Leon
- Liberty
- Wakulla





Recession Erased Job Gains of the Past Decade

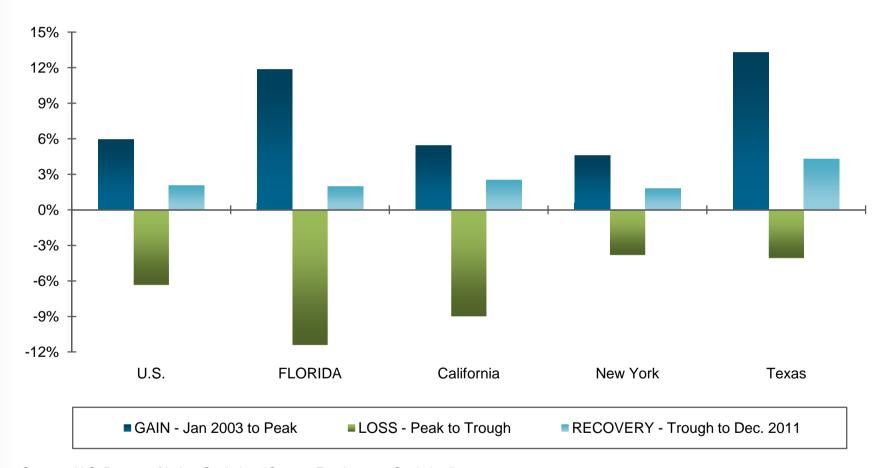
Employment, Index 2000 = 1.0



Source: U.S. Bureau of Labor Statistics, "Current Employment Statistics."



A Deeper Recession than Competitor States



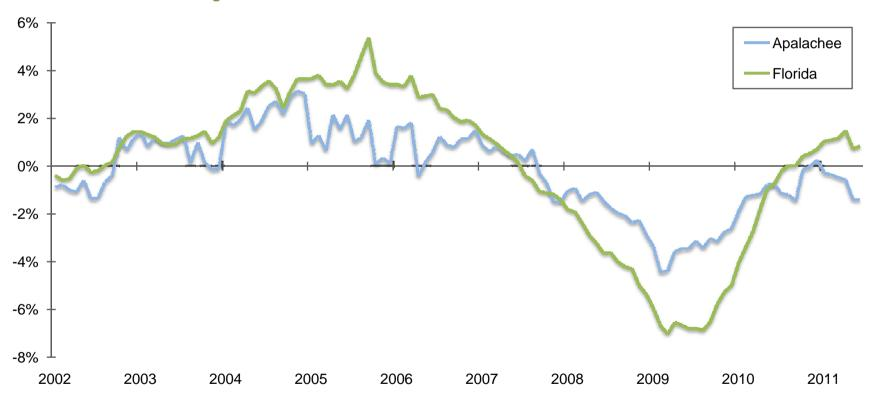






Employment Growth in the Apalachee Region

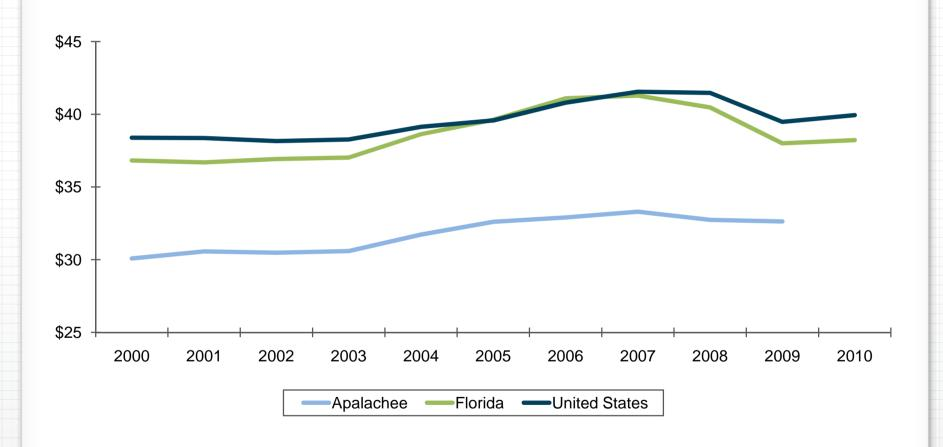
Year-Over-Year Percent Change



Source: U.S. Bureau of Labor Statistics, "Current Employment Statistics."



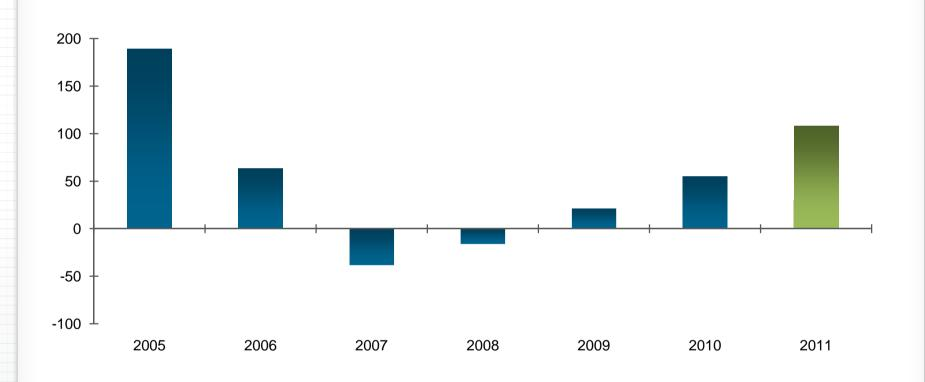
Per Capita Income Slipping Behind U.S. Average



Source: U.S. Bureau of Economic Analysis.



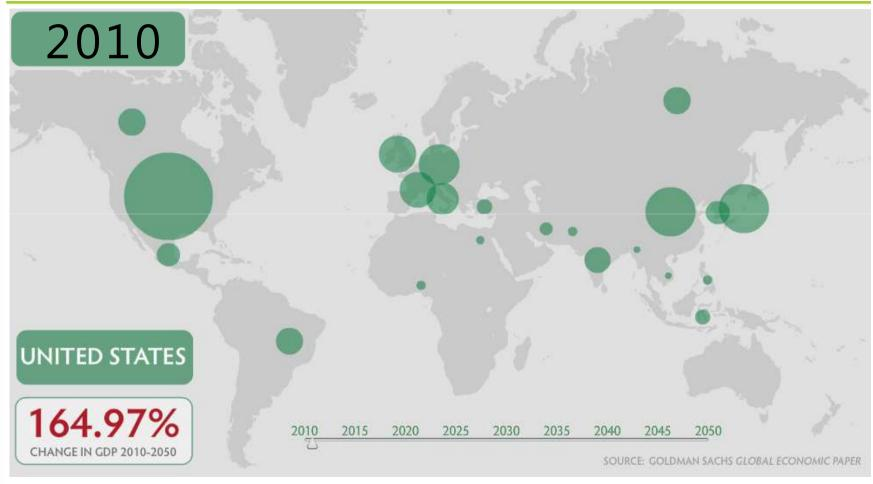
Net Domestic Migration into Florida Has Resumed



Source: U.S. Census Bureau, American Community Survey (for the 2005-2010 data) and Population Estimates Program (for the 2011 data).



Global Markets



Source: Goldman Sachs, 2008.

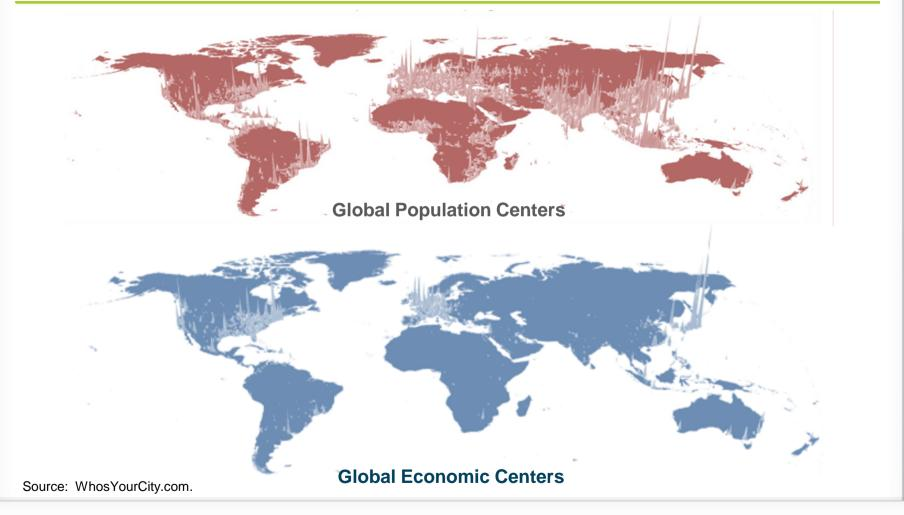


Global Markets



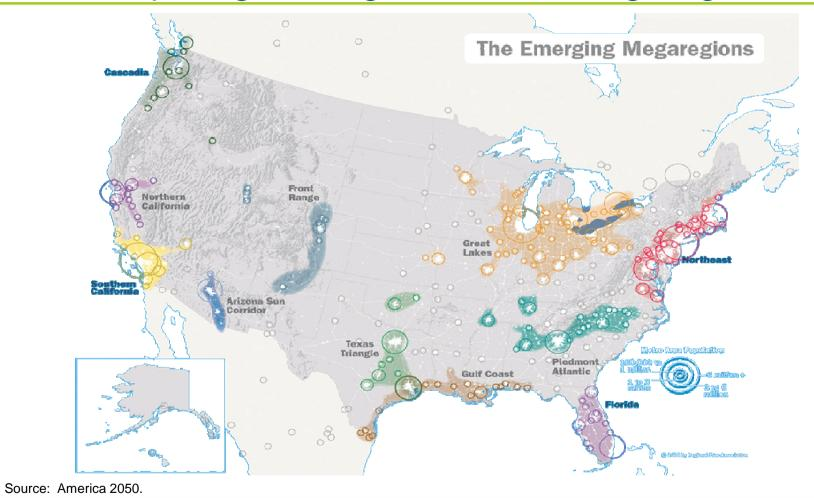


Global Activity Centers





Competing as Regions... and Megaregions





How Do We Compete?

Florida then...

- Low-cost labor
- Production
- Location and land
- Low cost of living
- Natural resources
- Individual communities




Florida Now...

- World-class talent
- Innovation
- Global connections
- Quality places
- Sustainable environment
- Competitive regions



Six Pillars of Florida's Future EconomyTM



www.FLFoundation.org





Where Do We Stand?





Talent Supply and Education

Educational Attainment Key Driver of Jobs and Income

2010 **Unemployment Rate Median Earnings** 6.5% \$46,632 Bachelor's Degree or Higher \$30,092 11.5% Associate's Degree or Some College 14.5% \$23,936 High School Diploma Only 20.5% \$16,904 Less than High School Graduate

Source: U.S. Census Bureau, American Community Survey.



Talent Supply and Education

Can We Provide the Workforce for the Future?

10...

6...

3...

2...









...students in a 9th grade class

...graduate from high school

...continue to college within two years

...earn college credit within two years

2002

2005

2007

2009

Source: Florida Board of Education 2011.



Talent Supply and Education

Educational Attainment 2006-2010

Population over 25...

...with a High School degree or less ...with Associate's degree, or some college ...with a Bachelor's degree, or higher

15% 56% 29%

Apalachee Region

Florida

57% 28%

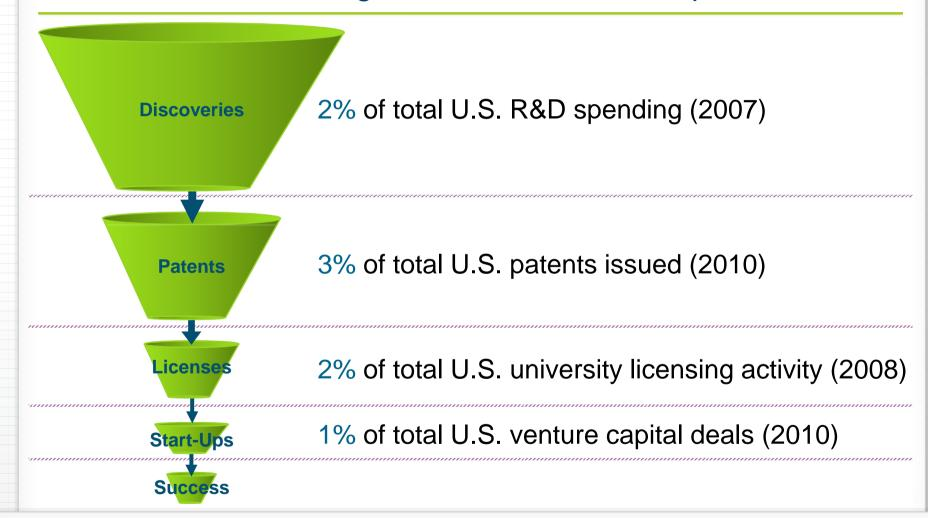
United States

Source: U.S. Census Bureau, American Community Survey 2006-2010 five-year estimates.



Innovation and Economic Development

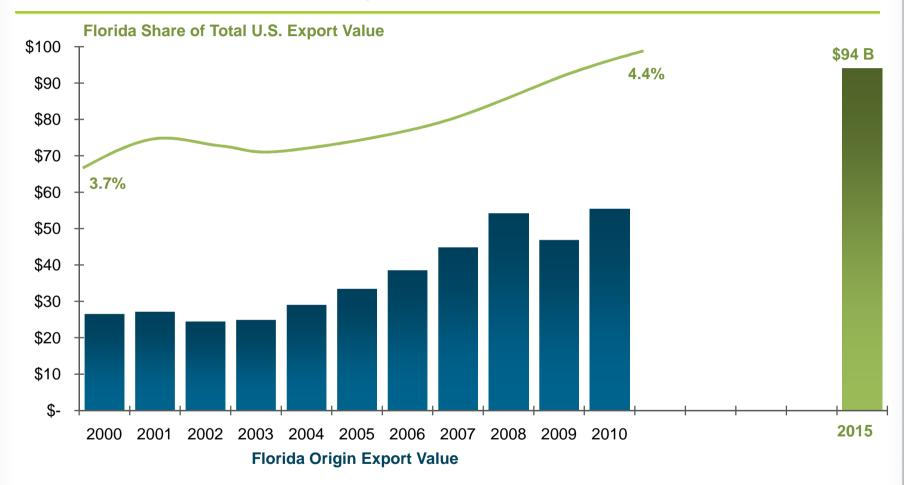
Can We Strengthen Our Innovation Pipeline?





Innovation and Economic Development

Can We Expand Our Global Role?



Source: U.S. Census Bureau.

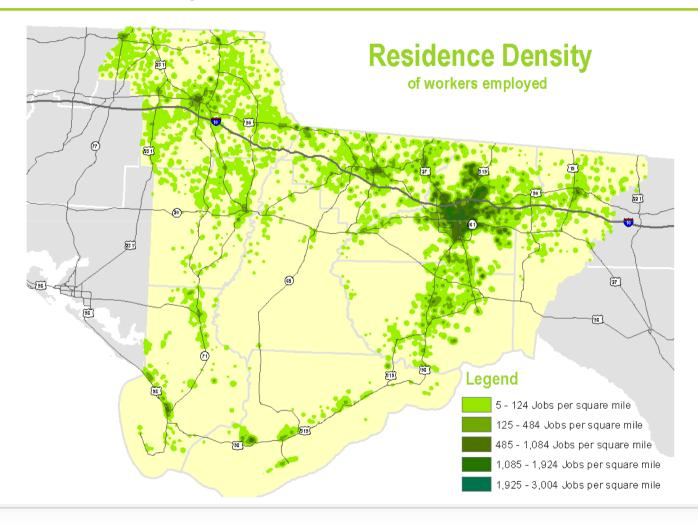


Are We Globally Connected?



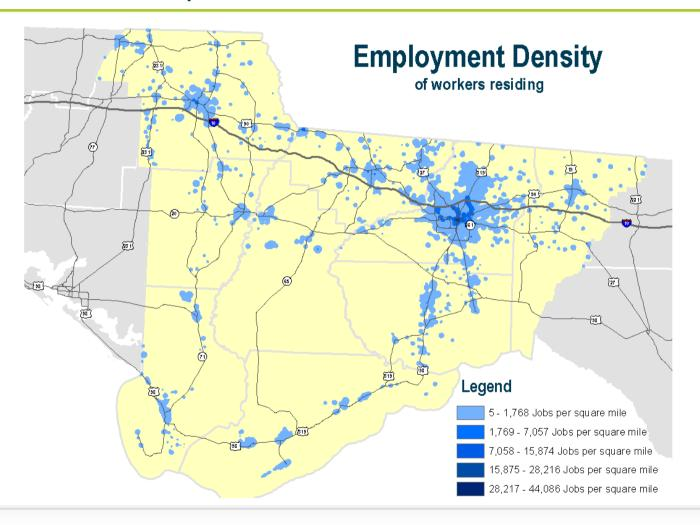


Can People Access Jobs and Services?



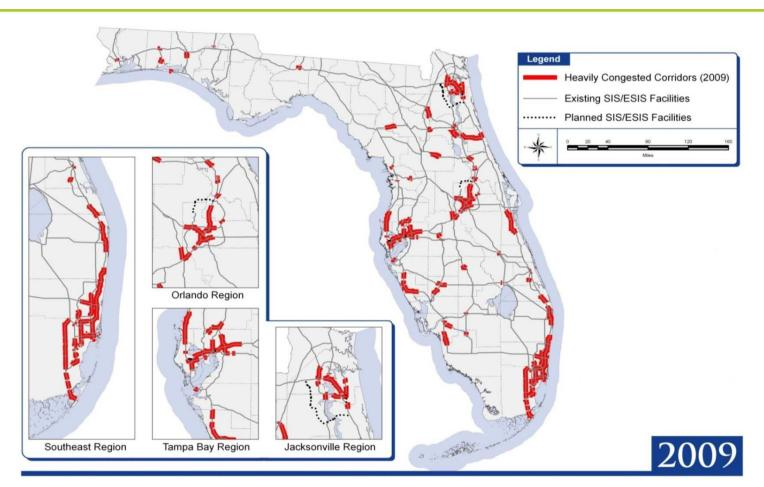


Can People Access Jobs and Services?





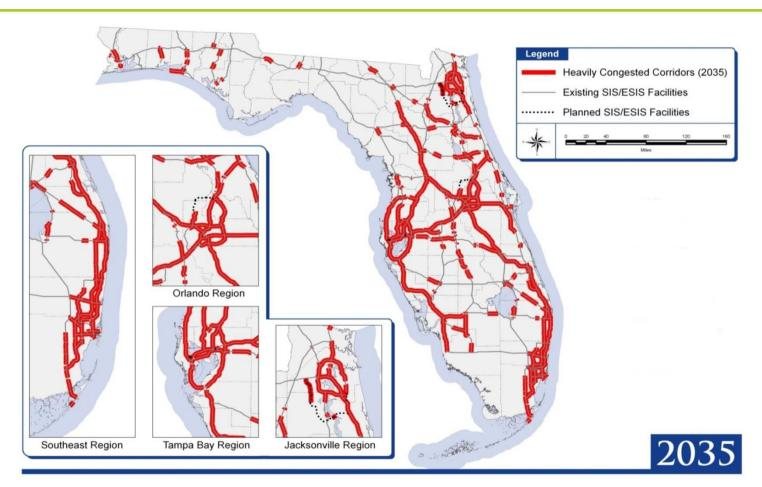
Infrastructure and Growth Leadership Can We Provide for Future Demand?



Source: Florida Department of Transportation.



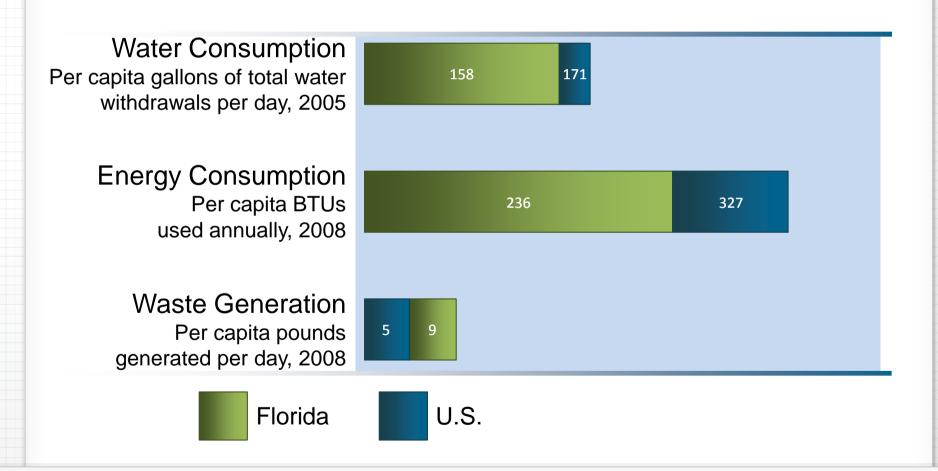
Infrastructure and Growth Leadership Can We Provide for Future Demand?



Source: Florida Department of Transportation.



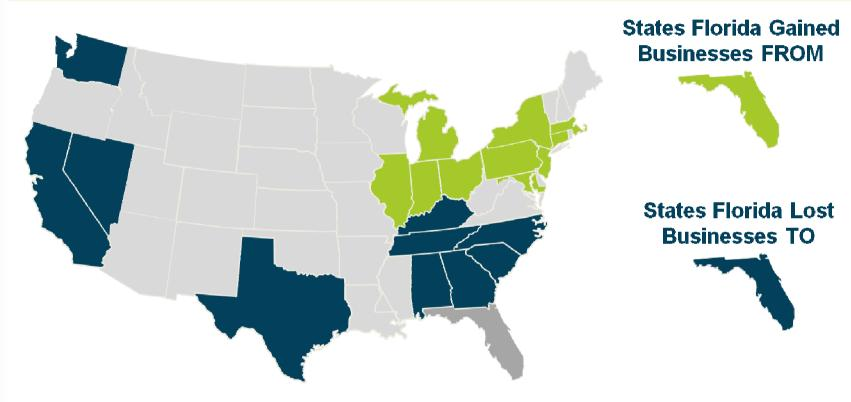
Do We Have the Resources for the Future?





Business Climate and Competitiveness

Is Florida Competitive?



Fourth ranked in net new business relocations, 2010

Source: Dun & Bradstreet.



Business Climate and Competitiveness No Longer a Low-Cost State

11th

• Highest cost of doing business (CNBC, 2011)

97%

• Growth in average health insurance premium per enrolled employee, 2000-2010 (Kaiser Family Foundation)

6.3%

• Effective business tax rate as percent of GDP in 2010, up from 4.9% in 2007 (Council on State Taxation)



Civic and Governance Systems

Are We Able to Invest in the Future?

5th

• Lowest per capita state and local government employment per capita (U.S. Census, 2010)

8%

• Tax supported debt as percentage of revenues in 2009, up from 5% in 2006 (Florida Division of Bond Finance)

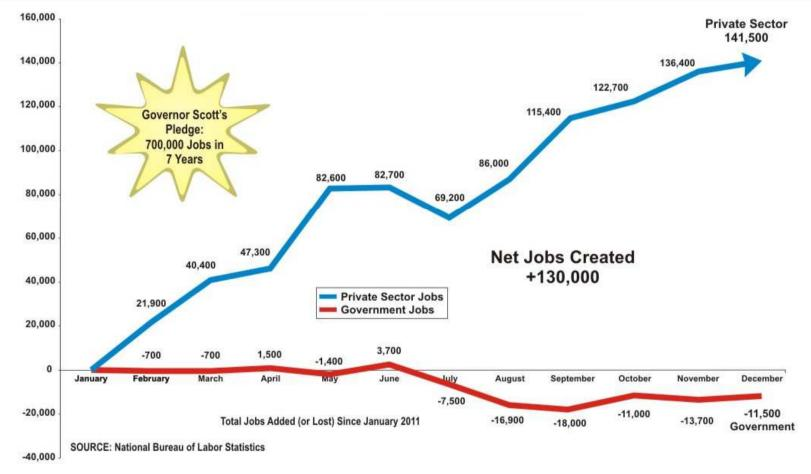
53%

• Increase in number of nonprofit organizations, 2000-2010 (National Center for Charitable Statistics)



Civic and Governance Systems

Is the Public Sector's Role Focused?







Civic and Governance Systems

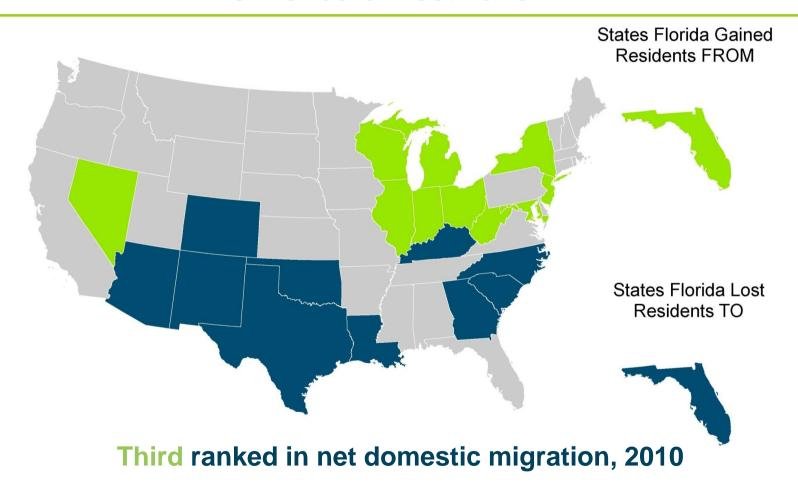
Can Public Sector Match Regional/Global Scale of Business?

- 411 Municipalities
- 67 Counties
- ~ 112 Economic development organizations
- ~ 52 Convention and visitors bureaus
- 28 Fixed route transit systems
- 26 Metropolitan planning organizations
- 24 Regional workforce boards
- 11 Regional planning councils
- 8 Economic regions
- 5 Water management districts
- 781 Community development special districts





Is Florida a Destination?



Source: U.S. Census Bureau, American Community Survey.



Is Florida Attractive?

45%

• Floridians who say the State is worse off than 5 years ago (Leadership Florida, 2011)

38%

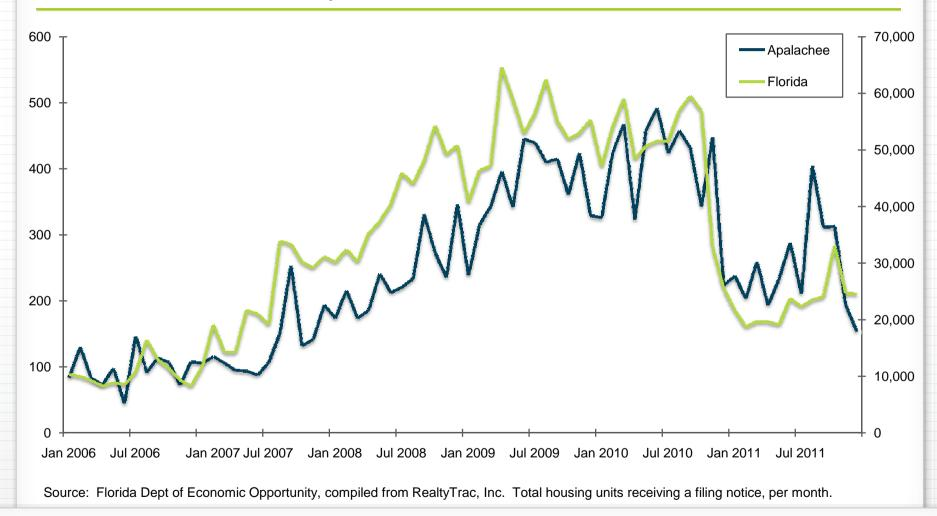
• Floridians spending more than 30% of income on home ownership costs (U.S. Census, 2011)

21%

• Percentage of residents without health insurance (U.S. Census, 2010)

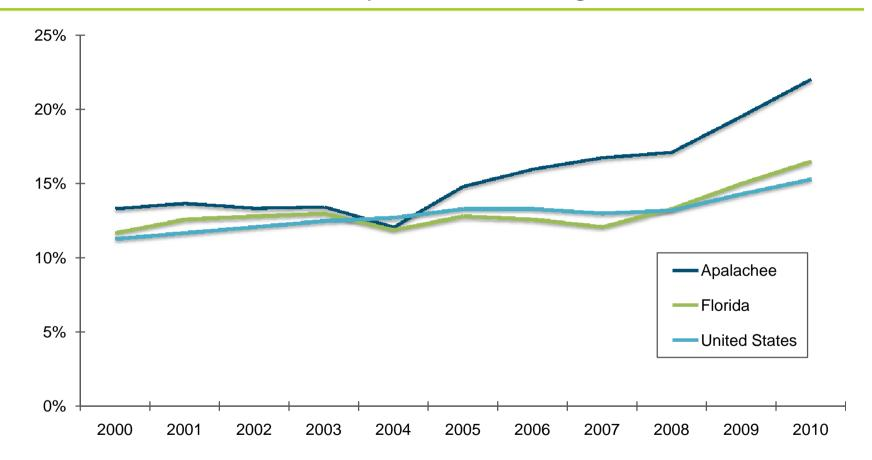


Monthly Foreclosures, 2006-2011





Poverty Rate Is Rising



Source: U.S. Census Bureau Small Area Income and Poverty Estimates (SAIPE).



Can We Preserve What Makes Florida Special?





Questions?

Barbara Foster

Florida Department of Economic Opportunity

850-717-8966 | barbara.foster@deo.myflorida.com

John Kaliski

Cambridge Systematics, Inc.

617-354-0167 | jkaliski@camsys.com

